

ONTARIO TRILLIUM FOUNDATION

2014 | 2015 Annual Report







Building Healthy and Vibrant Communities www.otf.ca





July 27, 2015

The Honourable Michael Coteau Minister of Tourism, Culture and Sport 9th Floor, Hearst Block 900 Bay Street Toronto, Ontario M7A 2E1

Dear Minister Coteau,

On behalf of the Board of Directors of the Ontario Trillium Foundation (OTF), I am pleased, as the Chair of OTF since June 2015, to submit our Annual Report for the fiscal year 2014-2015.

In this report you will find a brief summary that highlights the goals achieved by the Foundation. Also included is a list of grants made and our audited financial statements.

The Foundation is committed to building healthy and vibrant communities across Ontario through community-based initiatives that strengthen the capacity of the voluntary sector. We are grateful for the government's trust and for the annual funding as it has allowed us to continue to have a breadth of impact in communities across the province.

Our volunteer Board of Directors and Grant Review Teams, supported by a dedicated and knowledgeable professional staff, continue to provide outstanding leadership. We share a collective pride in the Foundation's successes, as described in this report.

We value the effective working relationship OTF has with your ministry, and we look forward to continuing our important work together.

Sincerely,

Janet Yale,

Chair of the Board (since June 2015)

TABLE OF CONTENTS

Message from the Chair, Dr. Dev Sainani	4
Message from the Chief Executive Officer, Andrea Cohen Barrack	6
ACCOUNTABILITY, IMPACT AND ORGANIZATIONAL EFFECTIVENESS	
Review of 2013-2014 Achievements	8
Mission and Values	
Investment Strategy	
BUILDING HEALTHY AND VIBRANT COMMUNITIES	
Youth Opportunities Fund	
Granting Activities	
Grants Summary	
Community Grants	
Algoma, Cochrane, Manitoulin, Sudbury	
Champlain	
Durham, Haliburton, Kawartha, Pine Ridge	
Essex, Kent, Lambton Grand River	
Grey, Bruce, Huron, Perth Halton-Peel	
Librari Mana	20
Muskoka, Nipissing, Parry Sound, Timiskaming	
Niagara	
Northwestern	
Quinte, Kingston, Rideau	
Simcoe-York	1.0
Thames Valley	49
Toronto	51
Waterloo, Wellington, Dufferin	55
Province-Wide Grants	57
Youth Opportunities Fund Grants	60
PARTNERS IN SERVING ONTARIO	
Board of Directors	62
Grant Review Team Members	63
Staff	70
FINANCIAL REPORT	
	72
Report on Financial Performance	
Auditor's Report Statement of Financial Position	
Statement of Operations	
Statement of Operations Statement of Changes in Net Assets	
Statement of Cash Flows	
Notes to Financial Statements	79

Ontario Trillium Foundation Annual Report 2014-2015

MESSAGE FROM THE 2014-2015 CHAIR, DR. DEV SAINANI



With this annual report, I'm thrilled to celebrate a milestone at the Foundation. It has been 10 years since I started as a Grant Review Team Member. I then joined the Board of Directors in 2009 and have had the privilege to chair the Board since 2012. I have always enjoyed working with my fellow Board Members, the volunteers, the OTF senior leadership team, and community organizations – all of whom are passionate about building healthy and vibrant communities throughout Ontario.

On behalf of the volunteers, I would like to give my best sincere thanks and wishes to Kathleen Freeman, Paul Bagordo and Bob Wilson, who finished their term in May 2014. I also would like to congratulate fellow Board Members, Frank Passaro, Nicholas Chambers, Janet Yale and Amos Key Jr. who renewed their commitment to OTF this year, with a

special mention to Janet who was appointed as Vice-Chair.

It has been a very busy year with the implementation of our new investment strategy. Over the past two years, under the leadership of the CEO Andrea Cohen Barrack and her team, with input from all our stakeholders, the Foundation has developed a new focus on more measurable outcomes.

We partnered with the Canadian Index of Wellbeing (CIW) to understand how Ontarians are really doing in terms of their quality of life. Using the results of the study and upon consultations with many stakeholders, we have redesigned our granting programs and strategy to re-envision what and how we fund. Using the CIW domains, OTF narrowed down its focus into six Action Areas that reflect its mandate and mission of building healthy and vibrant communities. We want communities where people are active, inspired, feel connected, where youth have opportunity and Ontarians are able to enhance their economic wellbeing and where people can support a healthy and sustainable environment. These Action Areas are focussed on people, rather than on organizations, which is a shift to how we are now thinking about the impact of our investments in Ontario communities.

In 2014-15, the government of Ontario continued to recognize the value of our work by allocating \$115 million of funding, plus \$5 million from the Ministry of Children and Youth Services to administer the Youth Opportunities Fund. I would like to thank the Honourable Michael Coteau, appointed in June 2014 as Minister of Tourism, Culture and Sport, for his strong support of OTF and the communities we serve across Ontario.

We have partnered with the Ministry of Children and Youth Services for a second year to administer the Youth Opportunity Fund (YOF). The YOF mandate is to support youth in the Greater Toronto Area who face barriers to economic and social wellbeing.

During the past year, we have worked to ensure that our volunteers are engaged and their skills and expertise are used to the best advantage. The Foundation has set up a Volunteer Engagement Advisory Group, which developed recommendations on maintaining and enhancing volunteer engagement, particularly throughout ReDesign2015. An implementation plan was developed to apply these recommendations in three important areas: Processes, Communications, and Tools and Training.

In 2014-2015, the Foundation invested \$103,800,000 in 942 grants to charitable and not-for-profit organizations in our four funding sectors across the province:

- We contributed more than \$46.8 million to grants in the human and social services sector;
- We supported the sports and recreation sector with more than \$22.6 million in grants;

- □ We invigorated the arts and culture sector with more than \$21 million in funding; and
- □ We dedicated more than \$13.4 million to the not-for-profit environment sector.

As of June 11, 2015, my term on the Board has ended, and I have stepped down as the Chair of OTF so this is my last annual message. It has been a great journey and I have thoroughly enjoyed every moment of it. I would like to thank the volunteer Board of Directors, the Grant Review Team Members and the staff who have worked so very hard and have contributed so much to ground-breaking successes. Their insight and commitment to ensuring that we fund worthwhile projects have led to the continued success of OTF. It was truly a great example of teamwork with everyone pitching in with their expertise and strengths to truly make a difference. I want to wish The Ontario Trillium Foundation continued success in fulfilling its mandate of creating healthy and vibrant communities for all to enjoy.

Dr. Dev R. Sainani,

Chair of the Board (until June 2015)

MESSAGE FROM THE CHIEF EXECUTIVE OFFICER, ANDREA COHEN BARRACK



This year has been one of concentrated action. After more than a year of research, planning and back-office systems building, we delivered on ReDesign2015, as we called our transformative journey. We successfully launched our new Investment Strategy – our first major overhaul to our granting approach in 15 years.

The result of considerable consultation with over 1,500 stakeholders and experts, the Investment Strategy is an evidence-based approach to supporting the public benefit sector in Ontario. The Strategy received positive recognition – by other funders in Canada and the U.S., as well as by Ontario government stakeholders. All are very interested in our leadership move towards an outcome-based approach to granting.

We are energized by this early positive response to our efforts to re-engineer both 'how' and 'what' we fund. This was a year of intense preparation and groundwork. We are excited for the coming year; 2015-2016 will mark our first round of granting with our new Strategy.

In June, the OTF Board of Directors approved the 12 Canadian Index of Wellbeing (CIW) indicators that we will use to measure the impact of our progress. The CIW is an index that measures the wellbeing of Canadians in areas such as education, community vitality and living standards. OTF used a specially-commissioned CIW report that focuses on the wellbeing of the people of Ontario as the underpinning for our Investment Strategy, and it will serve as a baseline and measurement yardstick for the impact of our investments in 2015 and beyond. Read more about this in the section on Investment Strategy on page 12.

We adopted a phased approach to communicate the changes externally. We signalled in June that OTF will be changing by launching a dedicated ReDesign micro-website. In the summer we organized province-wide community consultations on our Investment Strategy. We then revamped our website in November – announcing our new Action Areas and our four new Investment Streams. Increasing transparency, we posted a wealth of new information, from mapped grantee locations across Ontario to our Board expenses, fully-searchable OTF policies and a new self-assessment tool for prospective applicants.

In January OTF convened a small cross-functional team of staff to manage and execute the implementation of ReDesign in the final five months leading up to our launch.

With this transformation necessarily came a revamped online grant management system, purpose-built to match our new strategy, investment streams, new granting criteria and updated eligibility policies and processes. Our hardworking Information Management team, led by our new Chief Information Officer (a first for a Canadian foundation) has been key to our success thus far.

We began the fiscal year with Board approval of a formal framework for OTF Strategic Investment Partnerships (SIP). These are the Foundation's proactive and intentional way of bringing together public, private and individual funders to leverage each other's resources for greater impact and shared measurement.

We expect these partnerships to continue to take various forms, including co-funding with other organizations; grant administration, where OTF administers a granting program on behalf of another funder; and knowledge-sharing, where OTF shares its data, knowledge and/or networks with others to catalyze social change.

In 2014-2015 OTF leveraged \$6.8M in partner funding from \$2.7M in OTF investments. We were honoured to enter into the following partnerships:

OTF is collaborating through a \$3M partnership with the Ministry of Tourism, Culture and Sport, Parks Canada, and TD Friends of the Environment to functionally complete the Ontario portion of the **Trans Canada Trail**. This national trail will run from coast to coast and will be completed in time for Canada's 150th birthday in 2017.

- Tides Canada Foundation, Sprott Foundation, TD Bank, OTF, Laidlaw Foundation and the Counselling Foundation of Canada have contributed funding, knowledge and expertise to develop the **Ontario Indigenous Youth Partnership Project**. This project supports indigenous youth to find grassroots solutions to community-based problems, through micro-grants (up to \$5,000).
- □ The \$1M **Kidd Operations Ontario Trillium Foundation Legacy Fund** is an investment in the sustainability of the non-profit sector beyond the Kidd Operations mine closure in 2021. Glencore Canada's Kidd Operations and the Ontario Trillium Foundation each invested \$500,000 into the Fund that, under the Foundation's administration, will begin making grants when Kidd ceases operations in Timmins.
- OTF has partnered with Mohawk College's Building Renovation's diploma program through the **Community Builders Project (CBP)**. The CBP is an initiative in which building renovation students complete the labour component of an OTF capital grant. The students get hands-on experience; the Foundation leverages its resources in partnership with the College. In 2014 students renovated Delta United Church in downtown Hamilton, for which OTF provided a capital grant.
- □ OTF collaborated with the **Toronto Pan Am & Parapan American Games** to support the planning and execution of the Toronto 2015 Torch Relay.
- ParticipACTION, OTF, Public Inc., the BC Ministry of Health and Astra Zeneca partnered to create an **innovative** workplace program aimed at moving inactive Canadians to take the first steps to regular physical activity.
 Harnessing new physical activity tracking technology, behavioral economics and creating supportive environments for physical activity, this program will inspire, reward, and measure real changes in participant's physical activity levels.
- □ OTF is collaborating on a \$100K research partnership with Deloitte, Business for the Arts, Aimia and Enbridge to understand the **social impact of the arts in Canada**.

These partnerships are indicative of our commitment to make the greatest impact with the resources available to us. Going forward, we expect OTF's SIP efforts may support all four of our new investment streams: Capital, Seed, Grow and Collective Impact.

Late fall saw OTF joining with Community Foundation of Canada for the launch of the CKX Community Knowledge Exchange (CKX) summit held in Toronto Nov 19 – 21. The summit brought 400 people together to discuss knowledge-sharing, collaboration and open data strategies. Our CKX partnership reflects our commitment to the power of shared community knowledge, and our belief that we can accomplish more, for more people, when we work together.

I would like to commend our skilled and passionate staff team for the work they do on behalf of the Foundation and the public benefit sector in Ontario. I thank them for their hard work, and gratefully acknowledge their commitment and resilience in a year of considerable change. One of our great strengths continues to be that we support local volunteer decision making though our Grant Review Teams. I'd like to acknowledge expertise and ongoing commitment our volunteers across the province.

I extend a personal thank-you to our Chair, Dr. Dev Sainani, and the Board of Directors for their continued guidance and leadership. I am honoured to be part of an organization that impacts so many communities across Ontario. I truly look forward to talking about the important initiatives we will fund next year, as a result of the changes implemented this past year.

Andrea Cohen Barrack, Chief Executive Officer

ACCOUNTABILITY, IMPACT AND ORGANIZATIONAL EFFECTIVENESS

ONTARIO TRILLIUM FOUNDATION REVIEW OF 2014-2015 ACHIEVEMENTS

The Ontario Trillium Foundation Business Plan for the year covered three major performance goals, each with supporting objectives. The following summarizes the organization's achievements relative to those goals and objectives.

GOAL 1: Deliver High-Value and Accountable Investments of Public Funds

Objective 1: Leverage our Investments in Alignment with our Strategic Framework

Achievements included:

- Met overall organizational targets, with 942 grants totalling \$103,800,000 made under the Foundation's Community and Province-Wide programs. As well, under the Youth Opportunities Fund, the OTF Board approved 20 grants totalling \$4,517,000 bringing the total grants approved to \$108,317,000.
- Successfully aligned granting decisions to the sector priorities and local areas of granting focus in the Strategic Framework.
- A new investment strategy was approved by the Board that aligns with 12 indicators selected from the Canadian Index of Wellbeing (CIW) that provide the framework for the Foundation's definition of "healthy and vibrant communities".
- Amplified OTF financial resources through a new Social Investment Partnerships strategy to strengthen collaboration with other funders, including public and private sector partners, leveraging \$6.8 million in additional funding to help build healthy and vibrant communities. New partnership initiatives in 2014/15 ranged from a micro-loan program for indigenous youth to a plan to complete the Northern Ontario portion of the Trans Canada Trail system, as well as a \$1 million legacy fund for community initiatives in the Timmins area, tied to the closing of the Kidd Operations mine in 2021.

Objective 2: Ensure Consistent, Transparent, and Equitable Granting Practices

Achievements included:

- Enhanced monitoring standards and grant rating guidelines.
- Decline rationales were expanded, and communications with declined applicants revised accordingly.
- New Action Areas, Priority Outcomes, Grant Results, and Investment Streams will provide greater clarity, transparency, fairness, and accountability to the granting process.
- A new online self-assessment tool is now available to better assist applicants in understanding our investment strategy and requirements.

Objective 3: Complete the Implementation of Recommendations Arising from the Auditor General's Value-for-money Audit, and Ensure Compliance with all Regulatory Requirements

Achievements included:

- □ Implementation of the Auditor General's recommendations was completed in 2014/15.
- □ Targets for the auditing of both grantees and internal processes were met: 8% of grants were audited for grantee compliance and 10% of grants were audited for monitoring compliance with OTF standards.
- Implementation of the Accessibility for Ontarians with Disabilities Act (AODA) is ongoing and on schedule.

GOAL 2: Enhance the Public Benefit Sector Across Ontario in Collaboration with our Partners

Objective 1: Develop new Collaborative Initiatives with Other Funders in Both the Private and Public Sectors

Achievements included:

- Continued to work with the Office for Social Enterprise, Economic and Social Development Canada, and others to leverage OTF's investments in youth social entrepreneurship across Ontario, in order to expand the funding of the final cohort of Future Fund grants. The Office for Social Enterprise subsequently announced a new \$4 million Social Enterprise Demonstration Fund that is providing additional funding for youth social entrepreneurship, including grants to a number of Future Fund grantees.
- Implemented the Foundation's new strategy to leverage other funder contributions in support of community initiatives. As noted under Goal 1, Objective 1, this year OTF entered into several social investment partnerships that leveraged an additional \$6.8 million in funding for Ontario communities, including partnerships with corporate and family foundations.

Objective 2: Strengthen Information Systems to Support Access, Integration, and Operations

Achievements included:

- Began development of a new grants management system in order to implement OTF's new investment strategy. The system is built on a new Smart Simple platform and will be completely paperless, making it more efficient and optimizing OTF's investment in this platform.
- Developed an integrated Information Management Department and strategy. Further work is being done on knowledge management, a key component of the strategy, to be finalized in early 2015/16.

Objective 3: Generate and Share New Ideas and Insights to Achieve Greater Impact

Achievements included:

□ The Foundation's new Investment Strategy was designed with open data and knowledge sharing as key building blocks, in order to enable more open sharing of OTF data and knowledge with external stakeholders.

 Continued to explore opportunities to act as a convenor, to bring grantees and other organizations together, and to encourage networks, partnerships, and other new ways of working together, with a focus on fostering common approaches to measuring impact.

Activities included:

- The Community Knowledge Exchange (CKX), which has advanced efforts to encourage a shared measurement approach for funders and grantees in the public benefit sector, aligned with the Canadian Index of Wellbeing (CIW). The CIW framework was a centrepiece of the first CKX Summit held in Toronto in November 2014.
- Two gatherings of "early adopters" of the CIW to demonstrate and promote the value of a shared measurement approach to community wellbeing that aligns with the CIW framework.

Goal 3: Support Applicants and Grantees to Maximize their Impact

Objective 1: Measure and Tell the Story of Grantee and Foundation Performance

Achievements included:

- As part of OTF's new Investment Strategy, a new framework was developed that aligns OTF investments with 12 long-term indicators of community wellbeing from the CIW. As well, a new model has been developed and adopted for measuring and reporting on Grant Results, Priority Outcomes, and Action Areas, to enable the Foundation to report more effectively on the overall impact of its funding.
- An evaluation of the results of the Community Capital Fund was commissioned and completed by an external consultant.

Objective 2: Promote the Achievements of OTF, our Grantees and the Public Benefit Sector

Achievements included:

- Enhanced communications strategies to support more effective knowledge sharing and better demonstrate the impact of OTF investments in communities across the province.
- Supported the successful implementation of the Foundation's new Investment Strategy, through a phased communications approach: launched a microsite in June 2014, revamped the website in November 2015, and prepared for the release of new deadlines and applications forms early in 2015/16.
- Increased OTF's presence on social media through the provision of information and by engaging with our stakeholders online. As a result, over the year the number of followers on Twitter tripled to more than 3,700 followers by May 2015.
- □ Continued to support grantee and volunteer recognition events in communities across the province, with 497 recognition events this year.
- Increased access to the growing information and knowledge base available through OTF's website, including a self-assessment tool, an events calendar, and a searchable FAQ section, as part of our goal to

communicate our strategy more clearly.

Objective 3: Engage the Best People to Build a Dynamic Culture that Inspires Excellence

Achievements included:

- Strengthened employee and volunteer engagement across the organization, building on the results of the
 2013/14 Employee Engagement and Volunteer Opinion Surveys:
 - The Employee Engagement Advisory group met 12 times, in person and by teleconference, to advise OTF leadership on ways to maintain and improve overall employee engagement. The group was involved in the development of a new performance management system and reviewed the Employee Engagement Survey results for common themes.
 - The Volunteer Engagement Advisory Group submitted recommendations to the OTF Board in September 2014 which resulted in a plan to enhance the level of engagement with volunteers. Group members pre-tested tools and processes destined for use by all OTF volunteers.
- Enhanced IT systems and support to enable more effective information sharing and collaboration among
 OTF staff and volunteers.
- □ Increased leadership development at the staff, management, and volunteer levels.
- □ As part of the new Investment Strategy, re-designed the grant assessment and monitoring functions to create more opportunities for granting staff to engage in community capacity building activities.



MISSION AND VALUES

The Ontario Trillium Foundation is an agency of the Government of Ontario and Canada's largest granting foundation.

The mission of the Ontario Trillium Foundation is to build healthy and vibrant communities throughout Ontario by strengthening the capacity of the voluntary sector, through investments in community-based initiatives.

Our values guide the Foundation, direct our activities and help shape our culture. Our volunteers and staff reflect these values in their actions and relationships.

- We act with integrity and fairness.
- We provide outstanding customer service.
- We lead change that matters to communities.
- We pursue excellence in all we do.
- We improve through knowledge and learning.
- We build trust through transparency and accountability.

INVESTMENT STRATEGY

By 2025, the Ontario Trillium Foundation will have invested \$1 billion in the province's public benefit sector. As a public agency accountable for the use of public funds, we want to make sure we can measure and demonstrate the benefit of that investment, and ensure are leading change that matters.

Because certain types of investments yield greater impact, we developed an Investment Strategy in 2014 which explains what we fund, and why we have chosen to focus our investments in six areas.

Our new Investment Strategy identifies the most important changes we think needs to happen in Ontario over the next decade for communities to be more healthy and vibrant.

Canadian Index of Wellbeing

To measure the long term impact of our work, we have chosen to work with the **Canadian Index of Wellbeing (CIW)**. Launched in 2009, the CIW uses rigorous research to determine whether Canadians are making progress towards sustainable wellbeing in eight inter-connected domains. A total of 64 indicators, taken from over 130 data sources, are used to monitor these domains.

In 2013-2014, OTF commissioned the CIW to produce a provincial report entitled How Are Ontarians Really Doing? Spanning a 17-year period (1994 to 2010), this report tells the story of Ontario's successes and challenges in each of the CIW's eight domains of wellbeing.

As a result of this collaboration, OTF chose to its investments on 12 of the CIW's 64 measurement indicators. Although influenced by many other factors, these indicators are the best measure of OTF's accumulated impact over the next decade.

Investing for Impact

To focus our efforts and enable better decision-making, and measure our results over the short and medium terms, we have developed our Investment Strategy around a theory of change:

- Action Areas define what we mean by healthy and vibrant communities. These are aligned with the 12 long-term indicators of community wellbeing from the Canadian Index of Wellbeing.
- Priority Outcomes are what we aim to achieve as a result of our investments and are defined by two or three grant results.
- Grant Results are components that, together, achieve the Priority Outcome, and that can be measured through the use of specific indicators or metrics
- Investment Streams are the way applicants will come into the Foundation, choosing the kind of grant that best fits the size and scope of their project.

Here's how OTF will measure the impact of its investments are having in Ontario communities.



Avg. monthly frequency of participation in physical activity > 15 minutes

% with self-reported diabetes

% reporting participation in organized activities

% reporting very or somewhat strong sense of belonging to community **Ecological Footprint**

Canadian Living Planet Index



Fostering more active lifestyles



Building inclusive and engaged communities together



Encouraging people to support a healthy and sustainable environment

Higher quality programming and infrastructure to support physical activity

More people become active

Diverse groups work better together to shape community Reduced Social Isolation More ecosystems are protected and restored People reduce their impact on the environment

Trained and certified coaches, officials and volunteers

Programs are safe, inclusive, fair, and ageand abilityappropriate

Infrastructure for unstructured and structured physical activities Infrastructure is accessible and available for physical activity

Ontarians participate in an active lifestyle People have a say shaping the services and programs that matter to them

People who are marginalized take on leadership roles in their communities

Diverse groups work together to improve community life People who are isolated have connections in their community

People participate in ecosystem conservation and restoration efforts

Conservation and restoration efforts are better planned and more sustainable People connect with the environment and understand their impact on it

People and resource users take deliberate actions to benefit the environment

Mechanisms are developed to promote responsible resource stewardship Avg. % of time spent on the previous day in arts and culture activities

% children doing well on 5 developmental domains

Avg. of 5 social & emotional competence scores, 12-13 year olds

% of 20-24 year olds completing high school

% of persons in low income

Scaled value of CSLS economic security index



Enriching people's lives through arts, culture and heritage



Supporting the positive development of children and youth



Enhancing people's economic wellbeing

Better quality programming and infrastructure to experience culture, heritage and the arts More people connect with culture, heritage and the arts

More children and youth have emotional and social strengths More youth are meaningfully engaged in the community

Increased economic stability Increased economic opportunity

Arts, culture and heritage have appropriate spaces

Skills and knowledge are transferred to the next generation of artistic leaders Access to artsbased learning opportunities and compelling artistic, cultural and heritage experiences

People are engaged in communitybased arts creation

Preservation and animation of cultural heritage Parents, caregivers and adult allies have the skills to support children and youth who are facing barriers

Children and youth who are facing barriers develop strong emotional and social skills Youth facing barriers volunteer and are in leadership roles

Youth are involved in creating solutions for challenges facing their communities

People who are economically vulnerable have access to community services that enhance financial stability

People who are economically vulnerable are able to meet their basic needs

People have the skills and knowledge to achieve greater financial independence

People become and stay employed

People become entrepreneurs

Four Investment Streams

In 2014 OTF introduced four different investment streams, each based on the size and need of our grantees.



GROW GRANTS





Starting projects at the idea or conceptual stage Building on the success of a proven model or program

Broadening access to & improving community spaces

Bringing about fundamental change with collective action

\$5,000 to \$75,000 for up to 1 year

\$50,000 to \$250,000 per year for 2 to 3 years

\$5,000 to \$150,000 for up to 1 year

Up to \$500,000 per year for up to 5 years

4 grant application deadlines per year

2 grant application deadlines per year

4 grant application deadlines per year

No deadlines: continous intake





In 2013, the Ontario Trillium Foundation launched the Youth Opportunities Fund (YOF), an exciting \$5 million dollar annual program that provides grants and capacity-building supports to community organizations and grassroots groups working with youth in the Greater Toronto Area.

When the Ministry of Children and Youth Services was looking to support innovative initiatives serving youth facing multiple barriers, the Foundation, with its three decades of grant-making expertise, was an attractive partner.

The Foundation developed the YOF collaboratively with the Ministry, in consultation with the Premier's Council on Youth Opportunities and was invited to administer the program on behalf of the provincial government.

In 2014-2015, the Ministry provided OTF with \$5 million dollars to continue with the grant program.

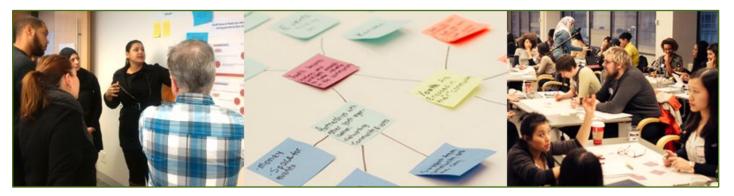
The YOF was specifically designed to engage and benefit GTA-area youth aged 12 to 25 who are:

- Aboriginal youth (i.e. First Nation, Métis or Inuit youth)
- Racialized youth
- Newcomer youth
- Lesbian, gay, bi-sexual, transgender, two-spirit and queer (LGBTTQ) youth

- Youth with disabilities or special needs between the ages of 12 to 29
- Vulnerable of becoming or are in conflict with the law
- In care or leaving care
- In low-income situations or from low-income families
- At-risk of dropping out or have dropped out of school

High-Engagement

OTF is using the high-engagement granting model that encourages learning, innovation and collaboration across the sector. The YOF offers a series of capacity building and evaluation supports designed to effectively implement and demonstrate the impact of the work of grantees. For those applying to the YOF, application preparation workshops and coaching sessions are offered. For grantees of the YOF, skill building workshops and trainings to support project execution and evaluation are offered over the course of their grant.



Specifically, the Foundation supports initiatives that focus on at least one of five YOF outcomes:

1. Youth Form and Maintain Healthy, Close Relationships

This involves providing safe spaces and opportunities for youth to interact with peers and adults in positive ways. It also involves supporting youth to develop their social identity, healthy relationships and interpersonal skills.

2. Youth Have at Least One Consistent, Caring Person in their Lives

This involves increasing young peoples' access to caring adults. It also involves building the capacity of caring adults to better support and be allies to young people. Evidence shows that all youth, regardless of the barriers they face, benefit from being mentored by a non-parent adult.

3. Youth Have Families and Guardians Equipped to Help them Thrive

This involves supporting parents and caregivers so they are equipped to provide basic needs, building their capacity to promote positive youth development, and helping them to find additional support when it is needed.

4. Youth Are Engaged in their Communities

This involves engaging youth in ways that work for them, ensuring they know about the opportunities available, and by nurturing young peoples' sense of responsibility to their communities.

5. Youth Know about and Easily Navigate Resources and Opportunities in their Communities
This involves making it easier for young people to navigate supports, particularly during periods of
transition. It also involves enhancing collaboration across sectors so that there is a collaborative,
integrated system of services and supports to meet the changing needs of young people through
key age, developmental and educational transitions.

Two Funding Streams

The YOF operates with two funding streams:

The Strategic Collaborations Stream invests in collaborative of organizations that create opportunities to enhance the quality and responsiveness of services for youth facing multiple barriers with a focus on systems change and collaborative work.

The Grassroots Innovation Stream invests in grants that create spaces for grassroots and youth-led groups to implement their bold ideas for how to shape and strengthen their communities. It is a chance for these groups to build skills, grow their networks, and to respond to issues in new and inspiring ways.

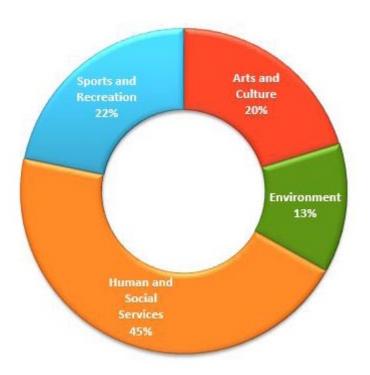
In March 2015, OTF announced 20 grants totaling \$4,517,000 to grassroots, youth-led and community-based organization across the City of Toronto and the regional municipalities of Durham, Halton, Peel and York.

Initiatives included:

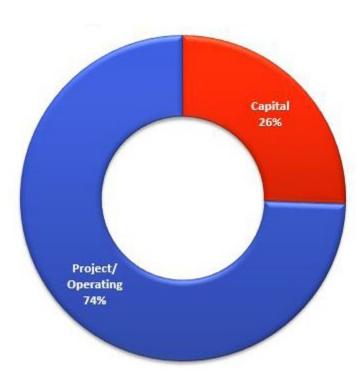
- East Scarborough Storefront –Tides Canada Initiatives Society \$670,000 over 36 months to engage youth and adult allies in building and sustaining an eco-system of youth programs and services in the Kingston Galloway and Orton Park community. Funding will be used to hire two people to coordinate the project and lead outreach, complete a network map, and deliver four youth-led demonstration projects with four of the partnering organizations.
- Lifted by Purpose c/o Sketch \$70,800 over 24 months to deliver two cycles of a twelve-week music-based stress management course for 20 young people. This program will focus on youth who have experiences with the justice system and who are living in low-income situations in priority neighbourhoods in Toronto. Through the weekly sessions, young people will improve their mental health as they learn to identify triggers and building cope skills with the help of music. Funds will be used to hire youth leaders, to engage peer mentors, to deliver the weekly music sessions and to produce a final video trailer.
- Naadmaagit Ki Group c/o For Youth Initiative \$263,600 over 48 months to connect urban Aboriginal youth with Elders, their peers and adult mentors while engaging them in land-based and cultural learning in Toronto. Through these new relationships, young people will deepen their understanding of indigenous knowledge and will learn to apply indigenous knowledge to a range of activities. Youth will be supported to lead nature tours and cultural ceremonies, and increase indigenous presence on urban lands through restoration and planting. Funds will be used to pay honorariums to youth mentors and Elders, and to train youth in horticulture.

Grants Approved - OTF Programs		Amounts Approved	No. of Grants
Community Grants		\$82,728,100	871
Province-Wide		\$21,071,900	71
Youth Opportunities Fund* *Funded by the Government of Ontario, administered by OTF		\$4,517,000	20
	Total Grants Approved	\$108,317,000	962

OTF Overall Grants by Sector From April 1, 2014 to March 31, 2015



OTF Overall Grants by Budget Fund From April 1, 2014 to March 31, 2015



GRANTS SUMMARY

		• • • • • • • • • • • • • • • • • • • •
Community Grants	Amount	# Grants
Algoma, Cochrane, Manitoulin & Sudbury	\$3,048,500	48
Champlain	\$7,447,300	61
Durham, Haliburton, Kawartha & Pine Ridge	\$6,267,600	65
Essex, Kent, Lambton	\$4,344,700	31
Grand River	\$2,030,400	39
Grey, Bruce, Huron & Perth	\$2,242,700	62
Halton Peel	\$10,148,700	89
Hamilton	\$2,964,700	40
Muskoka, Nipissing, Parry Sound & Timiskaming	\$2,066,000	22
Niagara	\$3,094,300	38
Northwestern	\$1,899,500	22
Quinte, Kingston, Rideau	\$3,846,622	59
Simcoe York	\$9,304,600	79
Thames Valley	\$4,060,000	47
Toronto	\$14,855,400	123
Waterloo, Wellington & Dufferin	\$4,755,000	41
Sub-Total	\$82,376,022	866
Grants subsequently modified or rescinded	\$352,078	5
Total Community Grants	\$82,728,100	871
Province-Wide Grants	\$21,071,900	71
TOTAL OTF GRANTS	\$103,800,000	942

•••••••••••••••••••••••••••••••••••••••	· · · · · · · · · · · · · · · · · · ·	
TOTAL YOUTH OPPORTUNITIES FUND GRANTS*	\$4,517,000	20

^{*} Funded by the Government of Ontario, administered by OTF.

ALGOMA, COCHRANE, MANITOULIN, SUDBURY

Organization Name	Amount	Term
76 Hilltop Seniors Workshop	\$23,500	1 year
Algoma Country as lead organization on this collaborative	\$60,000	2 years
Arts Council of Sault Ste. Marie & District as lead organization on this collaborative	\$60,500	1 year
Centre culturel Louis-Hémon de Chapleau inc.	\$5,700	1 year
Centre de counselling de Sudbury/Sudbury Counselling Centre	\$126,700	2 years
Club Amical 50 Plus de Cochrane Inc.	\$58,700	1 year
CMRB - Café-musique Productions of Rayside-Balfour as lead organization on this collaborative	\$25,000	1 year
Eat Local Sudbury Co-operative Inc as lead organization on this collaborative	\$145,800	3 years
French River Nurse Practitioner-Led Clinic as lead organization on this collaborative	\$8,500	1 year
Greater Sudbury Environment Network as lead organization on this collaborative	\$154,300	3 years
John Howard Society of Sudbury as lead organization on this collaborative	\$75,000	1 year
Kin Club of Valley East as lead organization on this collaborative	\$101,100	1 year
Lake Superior Watershed Conservancy as lead organization on this collaborative	\$29,900	2 years
L'Association canadienne-française de l'Ontario (du grand Sudbury) inc. as lead organization on this collaborative	\$45,000	1 year
Le Club amical du Nouveau Sudbury	\$54,100	1 year
Le Club des aînés l'Étoile d'or	\$49,100	1 year
Le Théâtre du Nouvel-Ontario	\$55,000	2 years
Massey Area Museum	\$14,700	1 year
M'Chigeeng First Nation (West Bay)	\$75,000	1 year
Michipicoten First Nation	\$82,600	1 year
Mt. Dufour Ski Area	\$89,600	1 year
Municipality of French River as lead organization on this collaborative	\$15,000	1 year
Municipality of Markstay-Warren	\$91,000	1 year
Nickel City Sound Sudbury's Women's Barbershop Chorus	\$10,000	1 year
No Limits Adaptive Ski Association as lead organization on this collaborative	\$57,500	1 year
Our Children, Our Future/Nos enfants, notre avenir as lead organization on this collaborative	\$142,800	1 year
Plummer Additional as lead organization on this collaborative	\$133,900	1 year
Porquis Recreation Association	\$9,300	1 year
Royal Canadian Legion Branch 39 - Espanola	\$14,400	1 year

ALGOMA, COCHRANE, MANITOULIN, SUDBURY

Total Grants	48	
Total	\$3,048,500	
Whitefish River First Nation	\$66,000	1 year
United Way/Centraide Sudbury and/et Nipissing Districts	\$15,000	1 year
Township of Sables-Spanish Rivers	\$15,000	1 year
Town of Iroquois Falls as lead organization on this collaborative	\$23,800	1 year
Timmins Economic Development Corporation as lead organization on this collaborative	\$15,000	1 year
Thinking Rock Community Arts	\$110,300	2 years
The Young Men's Christian Association of Sault Ste Marie	\$150,000	1 year
The Venture Centre/Le centre de développement as lead organization on this collaborative	\$50,000	1 year
The Royal Canadian Legion Branch # 287	\$150,000	1 year
The Learning Disabilities Association of Sudbury as lead organization on this collaborative	\$50,000	1 year
The Kensington Conservancy	\$141,900	2 years
Sudbury Workers Education and Advocacy Centre	\$123,700	2 years
Sudbury Regional Soccer Association	\$48,900	1 year
Sudbury Arts Council/ Conseil des arts de Sudbury	\$15,000	1 year
Sudbury Action Centre for Youth as lead organization on this collaborative	\$68,000	1 year
SportLink Greater Sudbury Sport Council	\$105,000	3 years
Social Planning Council of Sudbury as lead organization on this collaborative	\$44,000	1 year
Sagamok Anishnawbek First Nation	\$31,000	1 year
Royal Canadian Legion Branch 70	\$12,200	1 year
Organization Name	Amount	Term



Organization Name	Amount	Term
Access Work Service	\$66,800	2 years
Agape Centre (Help to the Needy) Cornwall Inc.	\$150,000	1 year
Algonquins of Pikwakanagan First Nation	\$100,000	1 year
Alternative Learning Styles and Outlooks Ottawa, Inc.	\$59,300	2 years
Association Canadienne-Française de l'Ontario Régionale Renfrew	\$33,700	2 years
Banff Avenue Community House	\$29,500	1 year
Barrhaven Food Cupboard	\$21,400	1 year
Bereaved Families of Ontario - Ottawa Region	\$159,000	3 years
Big Brothers Big Sisters Ottawa	\$103,600	2 years
Centre francophone d'aide et de lutte contre les agressions à caractère sexuel d'Ottawa	\$128,400	3 years
Centre Youville Centre Ottawa-Carleton Inc. as lead organization on this collaborative	\$300,000	4 years
Christie Lake Kids	\$72,000	1 year
Conseil des arts Prescott Russell Arts Council (CAPRAC)	\$51,500	1 year
Council for the Arts in Ottawa / Conseil des arts d'Ottawa	\$15,000	2 years
EnviroCentre	\$276,600	3 years
Faith & The Common Good/La foi et le bien commun as lead organization on this collaborative	\$135,800	3 years
Family and Children's Services of the County of Renfrew as lead organization on this collaborative	\$60,000	18 months
Groupe Convex Prescott-Russell Inc	\$150,000	2 years
HealthBridge as lead organization on this collaborative	\$297,500	4 years
HUB Ottawa	\$225,000	3 years
Invitation The Quilt of Belonging	\$56,500	1 year
Ken Sei Kai Academy of Martial Arts Inc.	\$18,400	1 year
Kiwanis Music Festival - National Capital Region	\$82,100	2 years
La Fédération des aînés et des retraités francophones de l'Ontario (FARFO) as lead organization on this collaborative	\$150,000	2 years
Le Chenail Inc.	\$119,000	2 years
Lotus Centre for Special Music Education	\$114,000	3 years
Manotick Curling Center	\$24,500	1 year
Motivate Canada as lead organization on this collaborative	\$144,400	3 years
Miracle League of Ottawa	\$150,000	1 year
Mountain Township Agricultural Society	\$88,000	1 year

Organization Name	Amount	Term
Native North American Travelling College	\$124,200	1 year
Ottawa Community Immigrant Services Org.	\$121,100	2 years
Ottawa Eco-Talent Network	\$165,700	3 years
Ottawa Little Theatre Inc.	\$150,000	1 year
Ottawa Riverkeeper/Sentinelles de la rivière des Outaouais	\$225,000	3 years
Ottawa Valley Food Co-operative Inc.	\$88,600	1 year
Parkdale Food Centre	\$92,800	2 years
Patro d'Ottawa as lead organization on this collaborative	\$26,300	1 year
Pinecrest-Queensway Community Health Centre	\$223,700	3 years
Renfrew and Area Seniors' Home Support	\$77,000	2 years
Renfrew County Youth Services as lead organization on this collaborative	\$74,000	1 year
Rideau Canoe Club	\$76,200	1 year
Seaway Senior Citizens Club # 1201	\$22,700	1 year
Shaw Woods Outdoor Education Centre Inc.	\$155,800	2 years
Social Planning Council of Ottawa / Conseil de planification sociale d'Ottawa as lead organization on this collaborative	\$222,300	3 years
Social Planning Council of Ottawa / Conseil de planification sociale d'Ottawa as lead organization on this collaborative	\$248,500	3 years
Somali Centre for Family Services	\$222,300	3 years
St. Lawrence River Institute of Environmental Sciences	\$59,300	1 year
Sustainable Eastern Ontario as lead organization on this collaborative	\$180,000	3 years
The Good Companions	\$197,000	3 years
The Leading Note Foundation	\$204,800	3 years
The Ottawa Inuit Children's Centre	\$96,000	2 years
The School of Dance (Ottawa) Pre-Professional Programme Inc.	\$209,100	3 years
Théâtre du Trillium Inc.	\$74,800	1 year
Township of Madawaska Valley as lead organization on this collaborative	\$126,000	2 years
Township of North Stormont	\$13,100	1 year
Township of Russell as lead organization on this collaborative	\$65,000	1 year
Township of Whitewater Region	\$73,000	1 year
Tungasuvvingat Inuit	\$103,800	2 years
Wabano Centre for Aboriginal Health	\$141,200	2 years
Western Ottawa Community Resource Centre as lead organization on this collaborative	\$206,000	3 years
Total	\$7,447,300	
Total Grants	61	•••••

DURHAM, HALIBURTON, KAWARTHA, PINE RIDGE

Organization Name	Amount	Term
AIDS Committee of Durham Region	\$148,900	3 years
Big Brothers Big Sisters of Ajax-Pickering as lead organization on this collaborative	\$143,000	2 years
Bobcaygeon and District Lions Club	\$78,000	1 year
Bobcaygeon Music Council	\$30,000	2 years
Brighton & District Curling Club	\$95,500	1 year
By the Bushel Community Food Cooperative Inc.	\$131,200	3 years
Caesarea Skate Park For Kids as lead organization on this collaborative	\$108,600	1 year
Camp Kawartha Inc.	\$100,000	1 year
Centre Multiculturel Francophone de Durham	\$20,000	6 months
Club optimiste francophone de Durham (COFD)	\$86,300	2 years
Coalition of Haliburton Property Owners' Association	\$111,800	4 years
Coboconk, Norland & Area Chamber of Commerce	\$122,500	2 years
Cobourg Soccer Club Inc. as lead organization on this collaborative	\$150,000	1 year
Community Development Council Durham as lead organization on this collaborative	\$52,500	1 year
Community Living Kawartha Lakes as lead organization on this collaborative	\$115,500	2 years
Conseil des organismes francophones de la région de Durham COFRD as lead organization on this collaborative	\$37,500	1 year
Council for Persons with Disabilities	\$71,400	1 year
Darlington Soccer Club Inc.	\$134,900	4 years
Durham Conservation Centres	\$167,600	3 years
Durham Outlook for the Needy	\$186,600	3 years
Electric City Culture Council	\$156,000	3 years
Feed the Need in Durham	\$198,000	3 years
Fenelon Agricultural Society	\$23,900	1 year
Fenelon Falls Curling Club	\$8,000	1 year
Greater Peterborough Area Economic Development Corporation as lead organization on this collaborative	\$225,000	3 years
Green Wood Coalition	\$40,100	1 year
Habitat for Humanity Durham Inc.	\$89,500	1 year
John Howard Society of Kawartha Lakes & Haliburton	\$18,000	1 year
Kawartha Nordic Ski Club Inc.	\$221,800	3 years
Kawartha Potters Guild	\$117,000	3 years
Kirkfield and District Historical Society	\$47,000	2 years
	• • • • • • • • • • • • • • • • • • • •	

Organization Name	Amount	Term
Les Centres d'Accueil Héritage	\$33,800	1 year
Lindsay Concert Foundation o/a Kawartha Concerts	\$142,200	3 years
Maple-Leaf Cavan Football Club Inc.	\$54,100	1 year
Municipality of Dysart et al as lead organization on this collaborative	\$10,000	1 year
Municipality of Highlands East as lead organization on this collaborative	\$141,300	1 year
Municipality of Port Hope	\$150,000	1 year
North House Transitional Housing as lead organization on this collaborative	\$150,000	1 year
Parents, Family, Friends of Lesbians and Gays (PFLAG) Durham Region	\$204,100	3 years
Peterborough Green-Up Association as lead organization on this collaborative	\$45,400	2 years
Port Perry Agricultural Society	\$80,600	1 year
Quaker Park Tennis Club	\$150,000	1 year
Quinte Children's Foundation	\$75,000	2 years
Rebound Child & Youth Services Inc. as lead organization on this collaborative	\$210,000	3 years
Room 217 Foundation	\$59,500	1 year
Rose of Durham Young Parent Support Services	\$121,500	3 years
Royal Canadian Legion Branch 624 - Douglas C Hatch, Wilberforce	\$49,500	1 year
St. Andrew's Presbyterian Church - Fenelon Falls	\$12,200	1 year
The Canadian Canoe Museum	\$95,000	15 months
The Chartered Institute of Management Accountants, Canada Inc. as lead organization on this collaborative	\$65,100	3 years
The Corporation of the Municipality of Trent Hills as lead organization on this collaborative	\$148,000	1 year
The Lindsay Gallery Inc	\$113,300	3 years
The Lions Club of Peterborough	\$135,900	1 year
The Living Room Community Art Studio as lead organization on this collaborative	\$38,000	1 year
The Municipality of Trent Lakes as lead organization on this collaborative	\$175,400	3 years
The Peterborough Singers	\$46,700	2 years
Township of Algonquin Highlands	\$30,000	1 year
Township of Brock as lead organization on this collaborative	\$50,000	1 year
Township of Cramahe as lead organization on this collaborative	\$25,500	1 year
Township of Douro-Dummer	\$7,200	1 year
	• • • • • • • • • • • • • • • • • • • •	••••••

DURHAM, HALIBURTON, KAWARTHA, PINE RIDGE

	Total Grants	65	
	Total	\$6,267,600	•••••
YWCA Peterborough Haliburton as lead organization on this collaborative		\$74,900	1 year
YWCA Peterborough Haliburton		\$159,200	3 years
York Durham Heritage Railway		\$49,800	3 years
YES Shelter for Youth and Families		\$43,300	1 year
Whitby Minor Baseball Association		\$85,000	1 year
Organization Name		Amount	Term

ESSEX, KENT, LAMBTON

Organization Name	A	Torm
Organization Name	Amount	1 voor
Adult Language and Learning	\$74,500	1 year
Bkejwanong Territory (Walpole Island) as lead organization on this collaborative	\$178,700	3 years
Central United Church - Windsor as lead organization on this collaborative	\$151,800	3 years
Community Living Sarnia-Lambton	\$57,400	1 year
Downton Windsor Community Collaborative	\$201,400	2 years
Dresden Community Development Association as lead organization on this collaborative	\$114,000	1 year
East Windsor Community Service Centre as lead organization on this collaborative	\$139,000	2 years
Epilepsy Support Centre	\$147,200	3 years
Essex County Steam & Gas Engine Museum	\$16,000	1 year
FarmStart/Ferme en Marche as lead organization on this collaborative	\$115,500	1 year
Goodwill Industries - Essex Kent Lambton as lead organization on this collaborative	\$213,800	3 years
Lambton County Developmental Services	\$140,300	1 year
Leadership Advancement of Women In Sport	\$140,000	2 years
Legal Assistance of Windsor	\$194,400	3 years
Navy League of Canada (Ontario Division) Sarnia Branch	\$25,800	1 year
North American Black Historical Museum as lead organization on this collaborative	\$211,400	2 years
Restorative Justice Chatham-Kent	\$52,000	1 year
Royal Canadian Legion Branch - 338	\$30,000	1 year
Softech Alliance Network as lead organization on this collaborative	\$160,000	2 years
Southwest Rugby as lead organization on this collaborative	\$20,000	1 year
Sun Parlour Players Community Theatre	\$138,000	1 year
The Downtown Mission	\$88,000	1 year
The Windsor Youth Centre as lead organization on this collaborative	\$149,300	1 year
United Way of Chatham-Kent	\$378,300	5 years
University of Windsor Track and Field Alumni Club as lead organization on this collaborative	\$97,200	1 year
Welcome Centre Shelter for Women	\$332,400	5 years
Windsor Pride Community	\$100,000	2 years
Windsor Residence Inc. as lead organization on this collaborative	\$210,900	3 years

ESSEX, KENT, LAMBTON

	Total Grants	31	
	Total	\$4,344,700	••••
YMCAs across Southwestern Ontario		\$177,000	3 years
YMCA of Western Ontario		\$150,000	1 year
Women's Enterprise Skills Training of Windsor Inc. a lead organization on this collaborative	95	\$140,400	3 years
Organization Name	······································	Amount	Term

GRAND RIVER

Organization Name	Amount	Term
Bereaved Families of Ontario - South Central Region	\$57,900	3 years
Brant and District Football Club	\$20,600	1 year
Brant Youth Volleyball Club	\$14,000	1 year
Brantford Minor Lacrosse Association Inc.	\$7,100	1 year
Canadian Chestnut Council	\$177,800	5 years
Canadian Mental Health Association, Brant County Branch	\$26,700	6 months
Columbian Properties Inc.	\$70,000	1 year
Contact Brant for Children's and Developmental Services as lead organization on this collaborative	\$142,400	2 years
Dalhousie Place	\$15,000	1 year
Festcaribbean Inc.	\$14,000	2 years
Grand River Community Health Centre as lead organization on this collaborative	\$44,200	1 year
Grand River Conservation Foundation as lead organization on this collaborative	\$94,400	3 years
Grand River Conservation Foundation as lead organization on this collaborative	\$68,400	4 years
Habitat for Humanity Brant	\$50,200	1 year
Harmony United Church (Brantford)	\$48,100	6 months
Her Majesty's Royal Chapel of the Mohawks (St. Paul's)	\$4,500	1 year
Kawenni:io/Gaweni:yo Language Preservation Project as lead organization on this collaborative	\$133,900	3 years
Lions Club of Paris as lead organization on this collaborative	\$75,000	1 year
Long Point Basin Land Trust	\$125,500	3 years
Long Point Chamber of Commerce	\$101,700	1 year
Long Point Waterfowl and Bird Studies Canada as lead organization on this collaborative	\$121,000	1 year
Long Point World Biosphere Reserve Foundation	\$97,200	2 years
Nature's Calling Environmental Education	\$31,800	18 months
Norfolk Hammerheads Aquatic Club	\$14,800	1 year
Old Town Hall Association	\$33,600	1 year
Ontario Disc Sports Association as lead organization on this collaborative	\$14,900	1 year
Paris Curling Club	\$15,000	1 year
Project Skate Park - Six Nations	\$55,000	1 year
Recovery Theatre Inc.	\$5,000	7 months
Royal Canadian Legion, Port Rowan Branch 379	\$6,900	1 year

GRAND RIVER

	Total Grants	39	
	Total	\$2,030,400	•••••
Woodland Cultural Centre	• • • • • • • • • • • • • • • • • • • •	\$93,000	1 year
Waterford Heritage Trail Association as lead organization on this collaborative		\$32,900	1 year
The Incorporated Synod of the Diocese of Huron		\$45,000	1 year
The Dunnville Optimist Club		\$32,500	1 year
The Children's Safety Village of Brant		\$6,800	1 year
South Dumfries Figure Skating Club		\$8,000	1 year
Simcoe Panorama	•	\$41,200	1 year
Simcoe Little Theatre		\$25,500	1 year
Sexual Assault Centre of Brant as lead organization o	on this collaborative	\$58,900	18 months
Organization Name		Amount	Term

GREY, BRUCE, HURON, PERTH

Organization Name	Amount	Term
14th World Festival of Children's Theatre	\$54,800	2 years
Air Cadet League of Canada Port Elgin Squadron No 340	\$6,900	1 year
Army, Navy & Air Force Veterans in Canada Unit 265	\$9,400	1 year
Bayfield Town Hall Heritage Society	\$13,000	1 year
Brodhagen and District Chamber of Commerce	\$26,000	1 year
Bruce Botanical Food Garden Inc.	\$50,000	2 years
Bruce County Genealogical Society	\$2,000	1 year
Bruce County Heritage Association Inc.	\$86,500	1 year
Bruce County RFC Inc.	\$64,500	1 year
Canadian Mental Health Association - Grey Bruce Branch as lead organization on this collaborative	\$75,000	3 years
Canadian Mental Health Association - Grey Bruce Branch as lead organization on this collaborative	\$24,300	1 year
Cape Croker United Church	\$35,000	1 year
Church of the Messiah Anglican	\$15,000	1 year
Drayton Entertainment	\$15,000	1 year
Durham Curling Club	\$40,000	1 year
Epilepsy Support Centre	\$73,600	3 years
Goderich and District Shuffleboard Club	\$9,900	1 year
Goderich Little Theatre	\$40,400	1 year
Goderich Rotary Charitable Foundation	\$40,000	1 year
Grey Bruce Children's Water Education Council	\$52,800	3 years
Hope Haven Therapeutic Riding and Family Camp Inc.	\$40,000	1 year
Huron Arts & Heritage Network as lead organization on this collaborative	\$8,400	1 year
Huron Business Development Corporation as lead organization on this collaborative	\$81,000	18 months
Kincardine & District Lions Club Inc.	\$60,000	2 years
Kinsmen Club of Goderich	\$26,100	1 year
Listowel Agricultural Society	\$14,000	1 year
Listowel Minor Baseball Association	\$12,000	1 year
Marsh Street Community Centre	\$64,200	1 year
Meaford Lawn Bowling Club	\$9,000	1 year
Municipality of Arran-Elderslie as lead organization on this collaborative	\$75,000	1 year
Municipality of Bluewater as lead organization on this collaborative	\$64,300	2 years
Municipality of Central Huron as lead organization on this collaborative	\$52,200	1 year

Organization Name	Amount	Term
Municipality of Grey Highlands as lead organization on this collaborative	\$43,500	2 years
Municipality of North Perth	\$47,200	1 year
Municipality of North Perth as lead organization on this collaborative	\$50,900	1 year
Municipality of Northern Bruce Peninsula as lead organization on this collaborative	\$15,000	1 year
Municipality of Northern Bruce Peninsula as lead organization on this collaborative	\$40,700	1 year
Municipality of West Grey	\$50,000	1 year
Municipality of West Grey as lead organization on this collaborative	\$12,700	6 months
Municipality of West Perth as lead organization on this collaborative	\$29,600	1 year
Old Durham Road Pioneer Cemetery Committee as lead organization on this collaborative	\$38,000	1 year
Partners in Employment	\$51,700	1 year
Regional Equine and Agricultural Centre of Huron	\$42,900	2 years
Royal Canadian Legion Branch 218	\$73,500	1 year
Royal Canadian Legion Branch 259 - Major Andrew McKeever , Listowel	\$19,700	1 year
Royal Canadian Legion Branch 464 - Chatsworth	\$13,800	1 year
Sandcastle Theatre	\$25,000	1 year
Saugeen Community Radio Inc.	\$5,800	2 years
South Huron Optimist Club	\$15,000	1 year
Southwest Rugby as lead organization on this collaborative	\$10,000	1 year
St. Peter's Lutheran Church as lead organization on this collaborative	\$13,800	1 year
Stratford Concert Choir	\$31,000	1 year
Stratford Kiwanis Music Festival	\$4,900	1 year
Stratford Perth Community Foundation	\$92,100	3 years
Stratford Soccer Association	\$8,000	1 year
Summer Music	\$47,100	2 years
Town of Blue Mountains	\$37,500	1 year
Township of Chatsworth as lead organization on this collaborative	\$15,000	1 year
Township of Howick	\$13,000	1 year
Township of Huron-Kinloss as lead organization on this collaborative	\$25,000	1 year
United Way of Perth-Huron as lead organization on this collaborative	\$50,000	1 year
Walkerton and District Knights	\$80,000	1 year
Total	\$2,242,700	
Total Grants	62	

HALTON-PEEL

Organization Name	Amount	Term
1188 Lorne Scots Royal Canadian Army Cadets Corps	\$48,600	1 year
1st Mono Mills Scouts	\$12,900	1 year
ActiveChefs	\$363,700	5 years
Alzheimer Society Peel as lead organization on this collaborative	\$36,900	1 year
Art Gallery of Burlington	\$225,200	3 years
Bereaved Families of Ontario - Halton/Peel	\$80,600	2 years
Big Brothers Big Sisters of Peel Inc.	\$300,000	4 years
Big Brothers Big Sisters of Peel Inc. as lead organization on this collaborative	\$224,000	3 years
Boys and Girls Club of Peel	\$368,200	4 years
Brams United Girls Soccer Club	\$16,000	1 year
Burlington Little Theatre Inc.	\$45,700	1 year
Burlington Sailing and Boating Club	\$15,000	1 year
BurlingtonGreen Environmental Association	\$375,000	5 years
Canadian Chopin Society	\$20,000	1 year
Cerefrac	\$33,000	1 year
Child Development Resource Connection Peel	\$60,900	2 years
Church of the Epiphany (Oakville)	\$150,000	1 year
Community Living Burlington	\$150,000	2 years
Community Living Mississauga	\$202,300	30 months
Community Living Oakville	\$47,400	3 years
Community Youth In Action Network	\$108,100	2 years
Coopérative de Couture Umoja	\$28,200	1 year
Cow Over Moon Children's Theatre	\$21,600	1 year
Cricket Burlington Association	\$25,900	1 year
Deaf Literacy Initiative	\$150,000	2 years
Dixie Bloor Neighbourhood Drop-In Centre	\$375,000	5 years
Eagle's Nest Educational Foundation	\$26,900	1 year
FarmStart/Ferme en marche as lead organization on this collaborative	\$134,600	2 years
Festive Currents	\$21,000	1 year
Fighting Squirrels Wheelchair Rugby Team	\$21,400	1 year
FitSpirit Community Organization as lead organization on this collaborative	\$25,800	1 year
Food for Life	\$300,000	3 years
Food for Life	\$15,000	6 months
	• • • • • • • • • • • • • • • • • • • •	

HALTON-PEEL

Organization Name	Amount	Term
Food4Kids Hamilton Halton Niagara	\$105,100	2 years
Friends & Advocates Peel as lead organization on this collaborative	\$101,600	2 years
Girls Incorporated of Halton	\$45,500	1 year
Grace Place	\$149,600	1 year
GSSM - Gujarati Seniors Samaj Of Mississauga	\$59,500	5 years
Halton Alcohol Drug and Gambling, Assessment, Prevention and Treatment Services (ADAPT) as lead organization on this collaborative	\$149,800	2 years
Halton County Radial Railway	\$35,700	1 year
Halton Environmental Network as lead organization on this collaborative	\$170,900	34 months
Halton Food for Thought	\$170,800	3 years
Halton Hills Gymnastics Centre	\$137,100	2 years
Halton Multicultural Council as lead organization on this collaborative	\$150,000	2 years
Hillsview Active Living Centre	\$81,000	3 years
Kalayaan Cultural Community Centre	\$15,400	1 year
Kerr Street Community Services as lead organization on this collaborative	\$356,000	5 years
Kids Now	\$97,300	2 years
Knights of Columbus - Oakville	\$80,000	1 year
Le Regroupement des Femmes Immigrantes Francophones as lead organization on this collaborative	\$110,000	3 years
Learning Disabilities Association of Halton Inc.	\$7,400	1 year
Licensed to Learn (L2L) Inc.	\$77,400	2 years
Links2Care as lead organization on this collaborative	\$127,100	2 years
Matmen Wrestling Club	\$34,000	1 year
MIAG Centre for Diverse Women & Families as lead organization on this collaborative	\$69,900	1 year
Milton Transitional Housing Corp	\$218,000	3 years
Mississauga Arts Council	\$15,000	1 year
Mississauga Parent-Child Resource Centres as lead organization on this collaborative	\$150,000	2 years
Music at the Towers	\$15,000	1 year
Nelson Youth Centres	\$120,600	2 years
North Bramalea United Church as lead organization on this collaborative	\$223,200	4 years
North Mississauga Soccer Club	\$166,800	4 years
Norval Community Association	\$169,500	2 years
	•••••••••••••••••••••••••••••••••••••••	• • • • • • • • • • • • • • • • • • • •

HALTON-PEEL

Total Grants	89	•••••
Total	\$10,148,700	•••••
Youth Troopers for Global Awareness	\$185,800	3 years
Yee Hong Centre for Geriatric Care as lead organization on this collaborative	\$109,400	2 years
Wellspring Cancer Support Foundation	\$13,000	1 year
Wai Nui Outrigger Canoe Club	\$82,000	2 years
Vita Centre	\$15,000	1 year
Vietnamese Community Centre of Mississauga	\$80,400	2 years
UNITY Charity as lead organization on this collaborative	\$173,300	3 years
Tri-FUN Kids' Triathlons	\$23,000	1 year
The Rose Orchestra	\$82,700	1 year
The Oakville Players as lead organization on this collaborative	\$98,500	2 years
The 676 Lorne Scots Royal Canadian Army Cadets	\$31,300	1 year
Tempus Choral Society	\$104,400	3 years
Streetwise Actors Inc.	\$95,000	3 years
Streetsville Meadowvale Skating Club	\$55,400	2 years
St. Paul's United Church - Milton	\$113,200	1 year
Sikhs Serving Canada Association	\$199,400	2 years
Sexual Assault & Violence Intervention Services of Halton as lead organization on this collaborative	\$155,800	3 years
Royal Botanical Gardens as lead organization on this collaborative	\$187,000	5 years
Rotary Mississauga West	\$145,100	3 years
ROCK as lead organization on this collaborative	\$217,500	3 years
Réseau de développement économique et d'employabilité de l'Ontario (RDÉE Ontario)	\$222,800	3 years
Ontario Aviation Historical Society	\$74,900	1 year
Oakvillegreen Conservation Association	\$134,200	2 years
Oakville Historical Society	\$14,500	1 year
Oakville Festivals of Film and Art	\$10,000	1 year
Oak Park Neighbourhood Centre as lead organization on this collaborative	\$87,000	1 year
Organization Name	Amount	Term

HAMILTON

Organization Name	Amount	Term
Ancaster Society for the Performing Arts as lead organization on this collaborative	\$78,000	2 years
Association Canadienne-Française de l'Ontario - Conseil Régional Hamilton	\$82,400	2 years
Bay Area Restoration Council	\$120,000	2 years
Boys and Girls Clubs of Hamilton as lead organization on this collaborative	\$150,000	2 years
Centre français Hamilton inc. as lead organization on this collaborative	\$69,800	5 months
Conserver Society of Hamilton and District, Inc. as lead organization on this collaborative	\$14,900	1 year
Culture for Kids in the Arts as lead organization on this collaborative	\$141,000	3 years
Dundas Community Services as lead organization on this collaborative	\$9,000	1 year
Dundas Granite Curling Club Ltd.	\$52,600	1 year
Dundas Museum and Archives	\$39,700	18 months
Dundas Valley School of Art	\$104,100	2 years
Environment Hamilton Incorporated as lead organization on this collaborative	\$101,300	2 years
Fit Active Beautiful Foundation	\$22,500	1 year
Good Shepherd Centre (Hamilton)	\$90,000	1 year
Habitat for Humanity Hamilton	\$7,000	1 year
Hamilton & District Council of Co-operative Preschools Corp	\$9,100	1 year
Hamilton Air Force Association	\$57,000	6 months
Hamilton Arts Council	\$11,100	1 year
Hamilton Children's Choir	\$51,300	1 year
Hamilton Council on Aging as lead organization on this collaborative	\$96,900	2 years
Hamilton Philharmonic Youth Orchestra	\$33,000	1 year
Hamilton Speed Skating Club	\$55,700	2 years
Hamilton Victory Gardens	\$187,600	3 years
Hamilton-Wentworth Green Venture	\$61,400	1 year
Indwell	\$77,500	1 year
John Howard Society of Hamilton, Burlington & Area	\$15,000	1 year
John Howard Society of Hamilton, Burlington & Area as lead organization on this collaborative	\$209,900	3 years
Liberty for Youth	\$128,600	1 year
Matapa Music & Arts Organization	\$135,000	3 years
	-	

HAMILTON

Total Grants	40	
Total	\$2,964,700	••••
The Kitchen Collective	\$3,800	1 year
The Hamilton Victoria Club	\$14,200	1 year
The Giant's Rib Discovery Centre	\$25,000	1 year
St. Matthew's House	\$142,900	1 year
Social Planning and Research Council of Hamilton as lead organization on this collaborative	\$75,900	1 year
Royal Botanical Gardens as lead organization on this collaborative	\$187,000	5 years
Rockton Agricultural Society	\$43,000	1 year
RHLI Veterans Association	\$17,600	6 months
New Hope Community Bikes	\$41,400	1 year
Neighbour to Neighbour Centre (Hamilton)	\$74,000	1 year
Mission Services Hamilton Inc.	\$128,500	3 years
Organization Name	Amount	Term

MUSKOKA, NIPISSING, PARRY SOUND, TIMISKAMING

Total Grants	22	
Total	\$2,066,000	
YWCA Muskoka as lead organization on this collaborative	\$369,900	5 years
Wahta Mohawks First Nation	\$150,000	1 year
Township of Seguin	\$51,400	1 year
Township of Nipissing	\$15,000	1 year
Township of Bonfield	\$43,700	1 year
Town of Parry Sound	\$150,000	1 year
Town of Kearney	\$10,300	1 year
Town of Huntsville as lead organization on this collaborative	\$169,000	3 years
Town of Englehart	\$11,900	1 year
The Village of Burk's Falls	\$39,900	1 year
The Town of Cobalt	\$15,500	1 year
Temiskaming Art Gallery	\$71,000	2 years
Royal Canadian Legion Branch 386 Matachewan	\$14,600	1 year
Parry Sound Saltos Gymnastics Club Inc.	\$67,100	1 year
North Bay Ski Racing Club	\$63,400	1 year
North Bay Indian Friendship Centre	\$360,000	5 years
North Bay & District Multicultural Centre as lead organization on this collaborative	\$116,500	2 years
Muskoka Lakes Museum Port Carling	\$13,700	1 year
Municipality of Callander as lead organization on this collaborative	\$159,300	2 years
Henvey Inlet First Nation	\$62,000	1 year
Georgian Bay Biosphere Reserve as lead organization on this collaborative	\$57,500	2 years
Corbeil Four Seasons Club Inc.	\$54,300	1 year
Organization Name	Amount	Term

Ontario Trillium Foundation 40 Annual Report 2014-2015



Grimsby Phantom Squadron, Royal Canadian Air Cadets Sponsoring Committee 79 Lynton Davies Air Cadets 19 lig Brothers Big Sisters of Niagara Falls 19 light Association of Niagara 19 Lyears 19 Lyear 19 Lyear	Organization Name	Amount	Term
79 Lynton Davies Air Cadets \$14,900 1 year Big Brothers Big Sisters of Niagara Falls \$5,800 1 year Brain Injury Association of Niagara \$166,900 3 years Canadian Mental Health Association, Niagara Branch as lead organization on this collaborative \$150,000 2 years Canadian Mental Health Association, Niagara Branch as lead organization on this collaborative \$85,500 1 year Chippawa Public Docks Committee \$35,000 1 year Community Living Fort Erie \$22,000 1 year Congregation B'Nai Israel \$48,300 1 year Friends of Roselawn Centre as lead organization on this collaborative \$7,000 2 years Goodwill Niagara \$315,000 3 years Greening Niagara \$28,000 1 year Grimsby Affordable Housing Partnership as lead organization on this collaborative \$20,000 1 year Grimsby Historical Society/Grimsby Archives \$12,100 9 months Habitat for Humanity Niagara \$18,600 2 years Learning Disabilities Association of Fort Erie \$150,000 2 years Learning Disabilities Association of Niagara Region \$124,000 3 years Niagara Historical Society \$17,400 1 year Niagara Integrated Film Festival \$75,000 1 year	62 Grimsby Phantom Squadron, Royal Canadian		
Big Brothers Big Sisters of Niagara Falls \$5,800 1 year Brain Injury Association of Niagara \$166,900 3 years Canadian Mental Health Association, Niagara Branch as lead organization on this collaborative \$150,000 2 years Canadian Mental Health Association, Niagara Branch as lead organization on this collaborative \$85,500 1 year Chippawa Public Docks Committee \$35,000 1 year Community Living Fort Erie \$22,000 1 year Congregation B'Nail Israel \$48,300 1 year Congregation B'Nail Israel \$48,300 1 year Congregation B'Nail Israel \$48,300 1 year Friends of Roselawn Centre as lead organization on this collaborative \$57,00 2 years Goodwill Niagara \$315,000 3 years Greening Niagara \$20,000 1 year Grimsby Affordable Housing Partnership as lead organization on this collaborative \$20,000 1 year Grimsby Historical Society/Grimsby Archives \$12,100 9 months Habitat for Humanity Niagara \$181,600 2 years Head Injury Association of Fort Erie \$15,000 2 years Learning Disabilities Association Of Niagara Region \$124,000 3 years Niagara Bistorical Society Niagara Integrated Film Festival \$75,000 1 year Niagara Integrated Film Festival \$75,000 1 year Niagara Sustainability Initiative \$119,900 2 years Niagara Sustainability Initiative \$119,900 2 years Niagara Sustainability Initiative \$119,900 2 years Niagara Workforce Planning Board \$98,000 2 years Ontario Power Generation Winter Festival of Lights \$70,000 1 year Pelham Cares Inc. \$15,000 1 year Royal Canadian Legion Branch 124 - General Nelles, Niagara-on-the-Lake		\$14,900	1 year
Brain Injury Association of Niagara Canadian Mental Health Association, Niagara Branch as lead organization on this collaborative Canadian Mental Health Association, Niagara Branch as lead organization on this collaborative Canadian Mental Health Association, Niagara Branch as lead organization on this collaborative Chippawa Public Docks Committee \$35,000 1 year Chippawa Public Docks Committee \$35,000 1 year Community Living Fort Erie \$22,000 1 year Comgregation B'Nai Israel Friends of Roselawn Centre as lead organization on this collaborative \$57,200 2 years Goodwill Niagara \$15,000 3 years Greening Niagara \$28,000 1 year Grimsby Affordable Housing Partnership as lead organization on this collaborative \$20,000 1 year Grimsby Historical Society/Grimsby Archives \$12,100 9 months Habitat for Humanity Niagara \$181,600 2 years Head Injury Association of Fort Erie \$150,000 2 years Head Injury Association of Fort Erie \$150,000 2 years Learning Disabilities Association Of Niagara Region \$124,000 3 year Niagara Falls Rowing Club \$40,300 1 year Niagara Historical Society \$17,400 1 year Niagara Military Museum \$6,000 1 year Niagara Sustainability Initiative \$119,900 2 years Niagara Sustainability Initiative \$119,900 2 years Niagara Sustainability Initiative \$119,900 2 years Niagara Workforce Planning Board Ontario Power Generation Winter Festival of Lights \$70,000 1 year Royal Canadian Legion Branch 124 - General Nelles, Niagara-on-the-Lake Royal Canadian Legion Branch 479 - A C McCallum, Niagara Falls \$155,100 2 years			-
as lead organization on this collaborative Canadian Mental Health Association, Niagara Branch as lead organization on this collaborative Chippawa Public Docks Committee \$35,000 1 year Community Living Fort Erie \$22,000 1 year Comgregation B'Nai Israel 448,300 1 year Friends of Roselawn Centre as lead organization on this collaborative \$57,200 2 years Goodwill Niagara \$315,000 3 years Greening Niagara \$28,000 1 year Grimsby Affordable Housing Partnership as lead organization on this collaborative \$20,000 1 year Grimsby Historical Society/Grimsby Archives \$12,100 9 months Habitat for Humanity Niagara \$181,600 2 years Head Injury Association of Fort Erie \$150,000 2 years Learning Disabilities Association Of Niagara Region \$124,000 3 years Niagara Falls Rowing Club \$40,300 1 year Niagara Historical Society \$17,400 1 year Niagara Historical Society \$17,500 1 year Niagara Military Museum \$6,000 1 year Niagara Soccer Association \$143,500 3 years Niagara Sustainability Initiative \$119,900 2 years Niagara Sustainability Initiative \$119,900 2 years Niagara Sustainability Initiative \$119,900 2 years Pelham Cares Inc. \$16,900 1 year Royal Canadian Legion Branch 124 - General Nelles, Niagara-on-the-Lake Royal Canadian Legion Branch 479 - A C McCallum, Niagara Falls Southridge Shelter \$155,00 2 years		\$166,900	-
as lead organization on this collaborative Chippawa Public Docks Committee \$35,000 1 year Community Living Fort Erie \$22,000 1 year Congregation B'Nai Israel Friends of Roselawn Centre as lead organization on this collaborative \$57,200 2 years Goodwill Niagara \$315,000 3 years Greening Niagara \$28,000 1 year Grimsby Affordable Housing Partnership as lead organization on this collaborative \$20,000 1 year Grimsby Historical Society/Grimsby Archives \$12,100 9 months Habitat for Humanity Niagara \$181,600 2 years Head Injury Association of Fort Erie \$150,000 3 years Niagara Falls Rowing Club \$40,300 1 year Niagara Historical Society Niagara Integrated Film Festival Niagara Integrated Film Festival Niagara Military Museum \$6,000 1 year Niagara Soccer Association \$143,500 3 years Niagara Sustainability Initiative \$119,000 2 years Niagara Workforce Planning Board \$80,000 2 years Ontario Power Generation Winter Festival of Lights Following Clanadian Legion Branch 124 - General Nelles, Niagara-on-the-Lake Royal Canadian Legion Branch 124 - General Nelles, Niagara-on-the-Lake Royal Canadian Legion Branch 124 - General Nelles, Niagara-on-the-Lake Royal Canadian Legion Branch 479 - A C McCallum, Niagara Falls \$5155,100 2 years		\$150,000	2 years
Community Living Fort Erie \$22,000 1 year Congregation B'Nai Israel \$48,300 1 year Friends of Roselawn Centre as lead organization on this collaborative \$57,200 2 years Goodwill Niagara \$315,000 3 years Greening Niagara \$28,000 1 year Grimsby Affordable Housing Partnership as lead organization on this collaborative \$20,000 1 year Grimsby Historical Society/Grimsby Archives \$12,100 9 months Habitat for Humanity Niagara \$181,600 2 years Head Injury Association of Fort Erie \$150,000 2 years Learning Disabilities Association Of Niagara Region \$124,000 3 years Niagara Falls Rowing Club \$40,300 1 year Niagara Historical Society \$17,400 1 year Niagara Integrated Film Festival \$75,000 1 year Niagara Soccer Association \$143,500 3 years Niagara Soccer Association \$119,900 2 years Niagara Sustainability Initiative \$119,900 2 years Niagara Workforce Planning Board \$98,000 2 years Ontario Power Generation Winter Festival of Lights \$70,000 1 year Royal Canadian Legion Branch 124 - General Nelles, Niagara-on-the-Lake Royal Canadian Legion Branch 479 - A C McCallum, Niagara Falls \$63,500 9 months Southridge Shelter		\$85,500	1 year
Congregation B'Nai Israel \$48,300 1 year Friends of Roselawn Centre as lead organization on this collaborative \$57,200 2 years Goodwill Niagara \$315,000 3 years Greening Niagara \$28,000 1 year Grimsby Affordable Housing Partnership as lead organization on this collaborative \$20,000 1 year Grimsby Historical Society/Grimsby Archives \$112,100 9 months Habitat for Humanity Niagara \$181,600 2 years Head Injury Association of Fort Erie \$150,000 2 years Learning Disabilities Association Of Niagara Region \$124,000 3 years Niagara Falls Rowing Club \$40,300 1 year Niagara Historical Society \$17,400 1 year Niagara Integrated Film Festival \$75,000 1 year Niagara Military Museum \$6,000 1 year Niagara Soccer Association \$143,500 3 years Niagara Soccer Association \$143,500 3 years Niagara Sustainability Initiative \$119,900 2 years Niagara Workforce Planning Board \$98,000 2 years Ontario Power Generation Winter Festival of Lights \$70,000 1 year Royal Canadian Legion Branch 124 - General Nelles, Niagara-on-the-Lake Royal Canadian Legion Branch 479 - A C McCallum, Niagara Falls \$63,500 9 months Southridge Shelter \$155,100 2 years	Chippawa Public Docks Committee	\$35,000	1 year
Friends of Roselawn Centre as lead organization on this collaborative \$57,200 2 years Goodwill Niagara \$315,000 3 years Greening Niagara \$28,000 1 year Grimsby Affordable Housing Partnership as lead organization on this collaborative \$20,000 1 year Grimsby Historical Society/Grimsby Archives \$12,100 9 months Habitat for Humanity Niagara \$181,600 2 years Head Injury Association of Fort Erie \$150,000 2 years Learning Disabilities Association Of Niagara Region \$124,000 3 years Niagara Falls Rowing Club \$40,300 1 year Niagara Historical Society \$17,400 1 year Niagara Integrated Film Festival \$75,000 1 year Niagara Military Museum \$6,000 1 year Niagara Soccer Association \$143,500 3 years Niagara Soccer Association \$143,500 3 years Niagara Sustainability Initiative \$119,900 2 years Niagara Workforce Planning Board \$98,000 2 years Ontario Power Generation Winter Festival of Lights \$70,000 1 year Royal Canadian Legion Branch 124 - General Nelles, Niagara-on-the-Lake Royal Canadian Legion Branch 479 - A C McCallum, Niagara Falls \$63,500 9 months Southridge Shelter \$155,100 2 years	Community Living Fort Erie	\$22,000	1 year
Goodwill Niagara \$315,000 3 years Greening Niagara \$28,000 1 year Grimsby Affordable Housing Partnership as lead organization on this collaborative \$20,000 1 year Grimsby Historical Society/Grimsby Archives \$12,100 9 months Habitat for Humanity Niagara \$181,600 2 years Head Injury Association of Fort Erie \$150,000 2 years Learning Disabilities Association Of Niagara Region \$124,000 3 years Niagara Falls Rowing Club \$40,300 1 year Niagara Historical Society \$17,400 1 year Niagara Integrated Film Festival \$75,000 1 year Niagara Military Museum \$6,000 1 year Niagara Soccer Association \$143,500 3 years Niagara Soccer Association \$119,900 2 years Niagara Workforce Planning Board \$98,000 2 years Ontario Power Generation Winter Festival of Lights \$70,000 1 year Royal Canadian Legion Branch 124 - General \$80,000 1 year Royal Canadian Legion Branch 479 - A C McCallum, Niagara Falls \$63,500 9 months Southridge Shelter \$155,100 2 years	Congregation B'Nai Israel	\$48,300	1 year
Greening Niagara \$28,000 1 year Grimsby Affordable Housing Partnership as lead organization on this collaborative \$20,000 1 year Grimsby Historical Society/Grimsby Archives \$12,100 9 months Habitat for Humanity Niagara \$181,600 2 years Head Injury Association of Fort Erie \$150,000 2 years Learning Disabilities Association Of Niagara Region \$124,000 3 years Niagara Falls Rowing Club \$40,300 1 year Niagara Historical Society \$17,400 1 year Niagara Integrated Film Festival \$75,000 1 year Niagara Military Museum \$6,000 1 year Niagara Soccer Association \$143,500 3 years Niagara Sustainability Initiative \$119,900 2 years Niagara Workforce Planning Board \$98,000 2 years Ontario Power Generation Winter Festival of Lights \$70,000 1 year Royal Canadian Legion Branch 124 - General Nelles, Niagara-on-the-Lake \$80,000 9 months Southridge Shelter \$155,100 2 years	Friends of Roselawn Centre as lead organization on this collaborative	\$57,200	2 years
Grimsby Affordable Housing Partnership as lead organization on this collaborative Grimsby Historical Society/Grimsby Archives Habitat for Humanity Niagara \$181,600 2 years Head Injury Association of Fort Erie \$150,000 2 years Learning Disabilities Association Of Niagara Region \$124,000 3 years Niagara Falls Rowing Club \$40,300 1 year Niagara Historical Society \$17,400 1 year Niagara Integrated Film Festival \$55,000 1 year Niagara Soccer Association \$143,500 3 years Niagara Soccer Association \$143,500 3 years Niagara Sustainability Initiative \$119,900 2 years Niagara Workforce Planning Board \$98,000 2 years Ontario Power Generation Winter Festival of Lights \$70,000 1 year Royal Canadian Legion Branch 124 - General Nelles, Niagara-on-the-Lake Royal Canadian Legion Branch 479 - A C McCallum, Niagara Falls \$63,500 9 months Southridge Shelter	Goodwill Niagara	\$315,000	3 years
lead organization on this collaborative shows firms and ship of the same shape of the same ship of the same	Greening Niagara	\$28,000	1 year
Habitat for Humanity Niagara \$181,600 2 years Head Injury Association of Fort Erie \$150,000 2 years Learning Disabilities Association Of Niagara Region \$124,000 3 years Niagara Falls Rowing Club \$40,300 1 year Niagara Historical Society \$17,400 1 year Niagara Integrated Film Festival \$75,000 1 year Niagara Military Museum \$6,000 1 year Niagara Soccer Association \$143,500 3 years Niagara Sustainability Initiative \$119,900 2 years Niagara Workforce Planning Board \$98,000 2 years Ontario Power Generation Winter Festival of Lights \$70,000 1 year Pelham Cares Inc. \$16,900 1 year Royal Canadian Legion Branch 124 - General Nelles, Niagara-on-the-Lake Royal Canadian Legion Branch 479 - A C McCallum, Niagara Falls \$63,500 9 months Southridge Shelter		\$20,000	1 year
Head Injury Association of Fort Erie \$150,000 2 years Learning Disabilities Association Of Niagara Region \$124,000 3 years Niagara Falls Rowing Club \$40,300 1 year Niagara Historical Society \$17,400 1 year Niagara Integrated Film Festival \$75,000 1 year Niagara Military Museum \$6,000 1 year Niagara Soccer Association \$143,500 3 years Niagara Sustainability Initiative \$119,900 2 years Niagara Workforce Planning Board \$98,000 2 years Ontario Power Generation Winter Festival of Lights \$70,000 1 year Royal Canadian Legion Branch 124 - General Nelles, Niagara-on-the-Lake Royal Canadian Legion Branch 479 - A C McCallum, Niagara Falls \$63,500 9 months Southridge Shelter \$155,100 2 years	Grimsby Historical Society/Grimsby Archives	\$12,100	9 months
Learning Disabilities Association Of Niagara Region\$124,0003 yearsNiagara Falls Rowing Club\$40,3001 yearNiagara Historical Society\$17,4001 yearNiagara Integrated Film Festival\$75,0001 yearNiagara Military Museum\$6,0001 yearNiagara Soccer Association\$143,5003 yearsNiagara Sustainability Initiative\$119,9002 yearsNiagara Workforce Planning Board\$98,0002 yearsOntario Power Generation Winter Festival of Lights\$70,0001 yearPelham Cares Inc.\$16,9001 yearRoyal Canadian Legion Branch 124 - General Nelles, Niagara-on-the-Lake\$80,0001 yearRoyal Canadian Legion Branch 479 - A C McCallum, Niagara Falls\$63,5009 monthsSouthridge Shelter\$155,1002 years	Habitat for Humanity Niagara	\$181,600	2 years
Niagara Falls Rowing Club \$40,300 1 year Niagara Historical Society \$17,400 1 year Niagara Integrated Film Festival \$75,000 1 year Niagara Military Museum \$6,000 1 year Niagara Soccer Association \$143,500 3 years Niagara Sustainability Initiative \$119,900 2 years Niagara Workforce Planning Board \$98,000 2 years Ontario Power Generation Winter Festival of Lights \$70,000 1 year Pelham Cares Inc. \$16,900 1 year Royal Canadian Legion Branch 124 - General Nelles, Niagara-on-the-Lake Royal Canadian Legion Branch 479 - A C McCallum, Niagara Falls \$63,500 9 months Southridge Shelter \$155,100 2 years	Head Injury Association of Fort Erie	\$150,000	2 years
Niagara Historical Society \$17,400 1 year Niagara Integrated Film Festival \$75,000 1 year Niagara Military Museum \$6,000 1 year Niagara Soccer Association \$143,500 3 years Niagara Sustainability Initiative \$119,900 2 years Niagara Workforce Planning Board \$98,000 2 years Ontario Power Generation Winter Festival of Lights \$70,000 1 year Pelham Cares Inc. \$16,900 1 year Royal Canadian Legion Branch 124 - General Nelles, Niagara-on-the-Lake Royal Canadian Legion Branch 479 - A C McCallum, Niagara Falls \$63,500 9 months Southridge Shelter \$155,100 2 years	Learning Disabilities Association Of Niagara Region	\$124,000	3 years
Niagara Integrated Film Festival \$75,000 1 year Niagara Military Museum \$6,000 1 year Niagara Soccer Association \$143,500 3 years Niagara Sustainability Initiative \$119,900 2 years Niagara Workforce Planning Board \$98,000 2 years Ontario Power Generation Winter Festival of Lights \$70,000 1 year Pelham Cares Inc. \$16,900 1 year Royal Canadian Legion Branch 124 - General Nelles, Niagara-on-the-Lake Royal Canadian Legion Branch 479 - A C McCallum, Niagara Falls \$63,500 9 months Southridge Shelter \$155,100 2 years	Niagara Falls Rowing Club	\$40,300	1 year
Niagara Military Museum \$6,000 1 year Niagara Soccer Association \$143,500 3 years Niagara Sustainability Initiative \$119,900 2 years Niagara Workforce Planning Board \$98,000 2 years Ontario Power Generation Winter Festival of Lights \$70,000 1 year Pelham Cares Inc. \$16,900 1 year Royal Canadian Legion Branch 124 - General Nelles, Niagara-on-the-Lake \$80,000 1 year Royal Canadian Legion Branch 479 - A C McCallum, Niagara Falls \$63,500 9 months Southridge Shelter \$155,100 2 years	Niagara Historical Society	\$17,400	1 year
Niagara Soccer Association \$143,500 3 years Niagara Sustainability Initiative \$119,900 2 years Niagara Workforce Planning Board \$98,000 2 years Ontario Power Generation Winter Festival of Lights \$70,000 1 year Pelham Cares Inc. \$16,900 1 year Royal Canadian Legion Branch 124 - General Nelles, Niagara-on-the-Lake Royal Canadian Legion Branch 479 - A C McCallum, Niagara Falls \$63,500 9 months Southridge Shelter \$155,100 2 years	Niagara Integrated Film Festival	\$75,000	1 year
Niagara Sustainability Initiative \$119,900 2 years Niagara Workforce Planning Board \$98,000 2 years Ontario Power Generation Winter Festival of Lights \$70,000 1 year Pelham Cares Inc. \$16,900 1 year Royal Canadian Legion Branch 124 - General Nelles, Niagara-on-the-Lake \$80,000 1 year Royal Canadian Legion Branch 479 - A C McCallum, Niagara Falls \$63,500 9 months Southridge Shelter \$155,100 2 years	Niagara Military Museum	\$6,000	1 year
Niagara Workforce Planning Board \$98,000 2 years Ontario Power Generation Winter Festival of Lights \$70,000 1 year Pelham Cares Inc. \$16,900 1 year Royal Canadian Legion Branch 124 - General Nelles, Niagara-on-the-Lake \$80,000 1 year Royal Canadian Legion Branch 479 - A C McCallum, Niagara Falls \$63,500 9 months Southridge Shelter \$155,100 2 years	Niagara Soccer Association	\$143,500	3 years
Ontario Power Generation Winter Festival of Lights \$70,000 1 year Pelham Cares Inc. \$16,900 1 year Royal Canadian Legion Branch 124 - General Nelles, Niagara-on-the-Lake \$80,000 1 year Royal Canadian Legion Branch 479 - A C McCallum, Niagara Falls \$63,500 9 months Southridge Shelter \$155,100 2 years	Niagara Sustainability Initiative	\$119,900	2 years
Pelham Cares Inc. \$16,900 1 year Royal Canadian Legion Branch 124 - General Nelles, Niagara-on-the-Lake \$80,000 1 year Royal Canadian Legion Branch 479 - A C McCallum, Niagara Falls \$63,500 9 months Southridge Shelter \$155,100 2 years	Niagara Workforce Planning Board	\$98,000	2 years
Royal Canadian Legion Branch 124 - General Nelles, Niagara-on-the-Lake \$80,000 1 year Royal Canadian Legion Branch 479 - A C McCallum, Niagara Falls \$63,500 9 months Southridge Shelter \$155,100 2 years	Ontario Power Generation Winter Festival of Lights	\$70,000	1 year
Nelles, Niagara-on-the-Lake Royal Canadian Legion Branch 479 - A C McCallum, Niagara Falls \$63,500 9 months Southridge Shelter \$155,100 2 years	Pelham Cares Inc.	\$16,900	1 year
Southridge Shelter \$155,100 2 years		\$80,000	1 year
	Royal Canadian Legion Branch 479 - A C McCallum, Niagara Falls	\$63,500	9 months
St. Catharines Disc Golf Club \$15,000 9 months	Southridge Shelter	\$155,100	2 years
	St. Catharines Disc Golf Club	\$15,000	9 months

NIAGARA

Total Grants	38	
Total	\$3,094,300	••••
Youth Resources Niagara Inc as lead organization on this collaborative	\$227,300	3 years
West Niagara Second Stage Housing & Counselling	\$52,800	1 year
Welland Tennis Club	\$92,500	1 year
Welland Recreational Canal Corporation as lead organization on this collaborative	\$123,800	1 year
The Niagara Symphony Orchestra	\$75,000	2 years
The Grimsby Gentlemen Rugby Football Club	\$66,000	1 year
The Gallery Players of Niagara	\$22,000	2 years
The Church of St. Columba	\$86,100	1 year
Organization Name	Amount	Term

NORTHWESTERN

Total Grants	22	••••••••••••
Total	\$1,899,500	•••••••••••••••••••••••••••••••••••••••
Township of Nipigon as lead organization on this collaborative	\$43,900	1 year
Thunder Bay Emergency Shelter Inc.	\$150,000	2 years
Thunder Bay Art Gallery	\$225,000	3 years
The John Howard Society of Thunder Bay and District	\$130,100	1 year
Sioux Lookout Out of the Cold	\$30,000	1 year
Red Rock Golden Club	\$38,100	1 year
Nordic Nomads Cross Country Ski club	\$18,200	1 year
Nishnawbe Aski Development Fund	\$150,000	2 years
Municipality of Red Lake as lead organization on this collaborative	\$45,000	1 year
Mishko Bimaadziwin Family Support Services	\$149,900	2 years
Metis Nation of Ontario Secretariat	\$132,700	1 year
Marathon Cross Country Ski and Snowshoe Club	\$50,000	1 year
Leadership Thunder Bay as lead organization on this collaborative	\$98,000	3 years
Le Centre culturel francophone de Geraldton	\$31,000	1 year
Lake Superior Watershed Conservancy as lead organization on this collaborative	\$44,900	2 years
Hospice Northwest	\$42,000	1 year
Halkirk Twp. Fire Protection Team as lead organization on this collaborative	\$56,000	1 year
Dryden Youth Soccer	\$90,300	1 year
Dryden Native Friendship Centre	\$91,000	1 year
Canadian Red Cross Society, Dryden and District Branch as lead organization on this collaborative	\$75,000	1 year
Canadian Red Cross Society, Dryden and District Branch	\$68,400	1 year
Bay Street Film Festival	\$140,000	3 years
Organization Name	Amount	Term

QUINTE, KINGSTON, RIDEAU

Addiction & Mental Health Services - KFLA All-Together Affordable Housing Corporation S33,500 1 year Bancroft Community Transit Bancroft Community Transit as lead organization on this collaborative Bancroft District Fish & Game Protective Association Inc. Belleville Lions Club S31,300 1 year Belleville Lions Club of Kingston & Area \$100,700 1 year Boys and Girls Club of Kingston & Area \$100,700 1 year Committee for Innovative Thinking for Youth Inc. \$150,000 3 years Cumann Na Gaeltachta \$13,900 1 year Edith Rankin Memorial United Church \$114,800 3 years Elizabeth Fry Kingston Elizabeth Fry Kingston S114,800 3 years Greater Napanee Shuffleboard Club \$12,800 1 year H'art School of Smiles Inc S36,300 1 year Kingston Aeros Trampoline Club Kingston Aeros Trampoline Club Kingston Aeros Trampoline Club Kingston Home Base Non-profit Housing Inc. Kingston Home Base Non-profit Housing Inc. Kingston Home Base Non-profit Housing Inc. Kingston Striders Speed Skating Club Inc. S37,700 1 year Kingston Striders Speed Skating Club Inc. S37,700 Alyears Kingston Striders Speed Skating Club Inc. S37,700 Alyears Kingston Striders Speed Skating Club Inc. S37,700 Alyear Mohawks of the Bay of Quinte Monicipality of Hastings Highlands S15,000 1 year Monicipality of Tweed Month Croby Tennis Club Prince Edward County Radio Corporation Prince Edward County Radio Corporation Prince Edward County Radio Corporation	Organization Name	Amount	Term
Almonte Curling Club \$33,500 1 year Bancroft Community Transit \$49,000 1 year Bancroft Community Transit \$49,000 1 year Bancroft Community Transit as lead organization on this collaborative \$61,700 1 year Bancroft District Fish & Game Protective Association Inc. \$22,900 1 year Belleville Lions Club \$31,300 1 year Boys and Girls Club of Kingston & Area \$100,700 1 year Committee for Innovative Thinking for Youth Inc. \$150,000 3 years Curnann Na Gaeltachta \$13,900 1 year Edith Rankin Memorial United Church \$141,200 1 year Elizabeth Fry Kingston \$114,800 3 years Epilepsy & Seizure Disorder Resource Centre of South Eastern Ontario \$101,500 3 years Epilepsy & Seizure Disorder Resource Centre of South Eastern Ontario \$101,500 3 years Fraction of Smiles Inc \$36,300 1 year H'art School of Smiles Inc \$36,300 1 year Kingston Aeros Trampoline Club \$12,800 1 year Kingston Canadian Film Festival \$36,600 2 years Kingston Home Base Non-profit Housing Inc. \$150,000 3 years Kingston Interval House \$100,000 2 years Kingston Striders Speed Skating Club Inc. \$37,700 1 year Kingston Striders Speed Skating Club Inc. \$37,700 1 year Maynooth & Hastings Highlands Business Association as lead organization on this collaborative \$150,000 1 year Mohawks of the Bay of Quinte \$150,000 1 year Mohawks of the Bay of Quinte \$17,500 1 year Municipality of Hastings Highlands Mingston Yasting Club \$5,400 1 year Municipality of Hastings Highlands \$15,000 1 year North Crosby Tennis Club \$2,040 1 year Prescott Curling Club \$5,400 1 year	Addiction & Mental Health Services - KFLA	\$76,400	2 years
Bancroft Community Transit \$49,000 1 year Bancroft Community Transit as lead organization on this collaborative \$61,700 1 year Bancroft District Fish & Game Protective Association Inc. \$22,900 1 year Bellewille Lions Club \$31,300 1 year Boys and Girls Club of Kingston & Area \$100,700 1 year Committee for Innovative Thinking for Youth Inc. \$150,000 3 years Cumann Na Gaeltachta \$13,900 1 year Edith Rankin Memorial United Church \$114,200 1 year Elizabeth Fry Kingston \$114,800 3 years Epilepsy & Seizure Disorder Resource Centre of South Eastern Ontario \$101,500 3 years Greater Napanee Shuffleboard Club \$11,800 1 year H'art School of Smiles Inc \$36,300 1 year H'art School of Smiles Inc \$36,300 1 year Kingston Aeros Trampoline Club \$54,500 1 year Kingston Home Base Non-profit Housing Inc. \$150,000 3 years Kingston Home Base Non-profit Housing Inc. \$150,000 3 years Kingston Interval House \$10,300 2 years Kingston Interval House \$10,300 2 years Kingston Striders Speed Skating Club Inc. \$37,700 1 year Maynooth & Hastings Highlands Business Association as lead organization on this collaborative \$150,000 1 year Mohawks of the Bay of Quinte \$150,000 1 year Mohawks of the Bay of Quinte \$150,000 1 year Municipality of Hastings Highlands Municipality of Hastings Highlands S15,000 1 year North Crosby Tennis Club \$5,400 1 year Prescott Curling Club \$5,400 1 year Prescott Curling Centre Inc. \$75,000 1 year	All-Together Affordable Housing Corporation	\$51,100	1 year
Bancroft Community Transit as lead organization on this collaborative Bancroft District Fish & Game Protective Association Inc. \$22,900 1 year Belleville Lions Club \$31,300 1 year Boys and Girls Club of Kingston & Area \$100,700 1 year Committee for Innovative Thinking for Youth Inc. \$150,000 3 years Cumann Na Gaeltachta \$13,900 1 year Edith Rankin Memorial United Church \$114,200 1 year Elizabeth Fry Kingston \$114,800 3 years Epilepsy & Seizure Disorder Resource Centre of South Eastern Ontario \$101,500 3 years Greater Napanee Shuffleboard Club \$12,800 1 year H'art School of Smilles Inc \$36,300 1 year Sisters Technology Mentoring Inc. \$43,500 1 year Kingston Aeros Trampoline Club \$54,500 1 year Kingston Aeros Trampoline Club \$54,500 1 year Kingston Home Base Non-profit Housing Inc. \$150,000 3 years Kingston Interval House \$100,300 2 years Kingston Striders Speed Skating Club Inc. \$37,700 1 year Kingston Yacht Club \$154,200 2 years Kingston Yacht Club \$154,200 2 years Maynooth & Hastings Highlands Business Association as lead organization on this collaborative \$150,000 1 year Mohawks of the Bay of Quinte \$150,000 1 year Mohawks of the Bay of Quinte \$150,000 1 year Municipality of Hastings Highlands Municipality of Hastings Highlands Municipality of Tweed \$100,000 1 year North Crosby Tennis Club \$2,000 1 year Prescott Curling Centre Inc. \$75,000 1 year	Almonte Curling Club	\$33,500	1 year
Bancroft District Fish & Game Protective Association Inc. \$22,900 1 year Belleville Lions Club \$31,300 1 year Boys and Girls Club of Kingston & Area \$100,700 1 year Committee for Innovative Thinking for Youth Inc. \$150,000 3 years Cumann Na Gaeltachta \$13,900 1 year Edith Rankin Memorial United Church \$141,200 1 year Elizabeth Fry Kingston \$114,800 3 years Epilepsy & Seizure Disorder Resource Centre of South Eastern Ontario \$101,500 3 years Greater Napanee Shuffleboard Club \$12,800 1 year H'art School of Smilles Inc \$36,300 1 year Sisters Technology Mentoring Inc. \$43,500 1 year Kingston Aeros Trampoline Club \$54,500 1 year Kingston Canadian Film Festival \$36,600 2 years Kingston Interval House \$1100,000 3 years Kingston Striders Speed Skating Club Inc. \$37,700 1 year Kingston Yacht Club \$154,200 2 years Maynooth & Hastings Highlands Business Association as lead organization on this collaborative \$150,000 1 year M	Bancroft Community Transit	\$49,000	1 year
Belleville Lions Club \$31,300 1 year Boys and Girls Club of Kingston & Area \$100,700 1 year Committee for Innovative Thinking for Youth Inc. \$150,000 3 years Cumann Na Gaeltachta \$13,900 1 year Edith Rankin Memorial United Church \$141,200 1 year Edith Rankin Memorial United Church \$114,800 3 years Elizabeth Fry Kingston \$114,800 3 years Epilepsy & Seizure Disorder Resource Centre of South Eastern Ontario \$101,500 3 years Epilepsy & Seizure Disorder Resource Centre of South Eastern Ontario \$101,500 3 years Freater Napanee Shuffleboard Club \$12,800 1 year H'art School of Smiles Inc \$36,300 1 year H'art School of Smiles Inc \$36,300 1 year Kingston Aeros Trampoline Club \$54,500 1 year Kingston Canadian Film Festival \$36,600 2 years Kingston Home Base Non-profit Housing Inc. \$150,000 3 years Kingston Interval House \$100,300 2 years Kingston Striders Speed Skating Club Inc. \$37,700 1 year Kingston Yacht Club \$154,200 2 years Maynooth & Hastings Highlands Business Association as lead organization on this collaborative \$2,600 1 year Mohawks of the Bay of Quinte \$150,000 1 year Mohawks of the Bay of Quinte \$150,000 1 year Mohawks of the Bay of Quinte \$17,500 1 year Municipality of Hastings Highlands \$15,000 1 year Municipality of Hastings Highlands \$15,000 1 year Municipality of Tweed \$100,000 1 year Morth Crosby Tennis Club \$5,400 1 year Prescott Curling Centre Inc. \$75,000 1 year	Bancroft Community Transit as lead organization on this collaborative	\$61,700	1 year
Boys and Girls Club of Kingston & Area Committee for Innovative Thinking for Youth Inc. S150,000 3 years Cumann Na Gaeltachta Edith Rankin Memorial United Church Elizabeth Fry Kingston S114,200 1 year Elizabeth Fry Kingston S114,800 3 years Epilepsy & Seizure Disorder Resource Centre of South Eastern Ontario S101,500 3 years Epilepsy & Seizure Disorder Resource Centre of South Eastern Ontario S101,500 3 years Greater Napanee Shuffleboard Club S12,800 1 year H'art School of Smiles Inc S36,300 1 year Kingston Aeros Trampoline Club S54,500 1 year Kingston Canadian Film Festival Kingston House Kingston Interval House Kingston Striders Speed Skating Club Inc. Kingston Yacht Club Maynooth & Hastings Highlands Business Association as lead organization on this collaborative Mohawks of the Bay of Quinte S17,500 1 year Municipality of Tweed North Crosby Tennis Club Prescott Curling Club Rapanee and District Curling Club Rapanee And District Curling Club Rapanee And County Radio Corporation S20,000 1 year	Bancroft District Fish & Game Protective Association Inc.	\$22,900	1 year
Committee for Innovative Thinking for Youth Inc.\$150,0003 yearsCumann Na Gaeltachta\$13,9001 yearEdith Rankin Memorial United Church\$141,2001 yearElizabeth Fry Kingston\$114,8003 yearsEpilepsy & Seizure Disorder Resource Centre of South Eastern Ontario\$101,5003 yearsGreater Napanee Shuffleboard Club\$12,8001 yearH'art School of Smiles Inc\$36,3001 yeariSisters Technology Mentoring Inc.\$43,5001 yearKingston Aeros Trampoline Club\$54,5001 yearKingston Home Base Non-profit Housing Inc.\$150,0003 yearsKingston Interval House\$100,3002 yearsKingston Striders Speed Skating Club Inc.\$37,7001 yearKingston Yacht Club\$154,2002 yearsMaynooth & Hastings Highlands Business Association as lead organization on this collaborative\$2,6001 yearMohawks of the Bay of Quinte\$103,8003 yearsMohawks of the Bay of Quinte\$103,8003 yearsMunicipality of Hastings Highlands\$15,0001 yearMunicipality of Tweed\$100,0001 yearNunicipality of Tweed\$100,0001 yearNorth Crosby Tennis Club\$20,0001 yearPrescott Curling Centre Inc.\$75,0001 yearPrince Edward County Radio Corporation\$20,0001 year	Belleville Lions Club	\$31,300	1 year
Cumann Na Gaeltachta\$13,9001 yearEdith Rankin Memorial United Church\$141,2001 yearElizabeth Fry Kingston\$114,8003 yearsEpilepsy & Seizure Disorder Resource Centre of South Eastern Ontario\$101,5003 yearsGreater Napanee Shuffleboard Club\$12,8001 yearH'art School of Smiles Inc\$36,3001 yeariSisters Technology Mentoring Inc.\$43,5001 yearKingston Aeros Trampoline Club\$54,5001 yearKingston Home Base Non-profit Housing Inc.\$150,0003 yearsKingston Interval House\$100,3002 yearsKingston Striders Speed Skating Club Inc.\$37,7001 yearKingston Yacht Club\$154,2002 yearsMaynooth & Hastings Highlands Business Association as lead organization on this collaborative\$2,6001 yearMohawks of the Bay of Quinte\$103,8003 yearsMohawks of the Bay of Quinte\$103,8003 yearsMunicipality of Hastings Highlands\$15,0001 yearMunicipality of Tweed\$100,0001 yearNapanee and District Curling Club\$5,4001 yearNorth Crosby Tennis Club\$20,4001 yearPrescott Curling Centre Inc.\$75,0001 yearPrince Edward County Radio Corporation\$20,0001 year	Boys and Girls Club of Kingston & Area	\$100,700	1 year
Edith Rankin Memorial United Church\$141,2001 yearElizabeth Fry Kingston\$114,8003 yearsEpilepsy & Seizure Disorder Resource Centre of South Eastern Ontario\$101,5003 yearsGreater Napanee Shuffleboard Club\$12,8001 yearH'art School of Smiles Inc\$36,3001 yearI Sisters Technology Mentoring Inc.\$43,5001 yearKingston Aeros Trampoline Club\$54,5001 yearKingston Canadian Film Festival\$36,6002 yearsKingston Home Base Non-profit Housing Inc.\$150,0003 yearsKingston Interval House\$100,3002 yearsKingston Striders Speed Skating Club Inc.\$37,7001 yearKingston Yacht Club\$154,2002 yearsMaynooth & Hastings Highlands Business Association as lead organization on this collaborative\$150,0001 yearMohawks of the Bay of Quinte\$103,8003 yearsMohawks of the Bay of Quinte\$17,5001 yearMunicipality of Hastings Highlands\$15,0001 yearMunicipality of Tweed\$100,0001 yearNapanee and District Curling Club\$5,4001 yearNorth Crosby Tennis Club\$20,4001 yearPrescott Curling Centre Inc.\$75,0001 yearPrince Edward County Radio Corporation\$20,0001 year	Committee for Innovative Thinking for Youth Inc.	\$150,000	3 years
Elizabeth Fry Kingston \$114,800 3 years Epilepsy & Seizure Disorder Resource Centre of South Eastern Ontario \$101,500 3 years Greater Napanee Shuffleboard Club \$12,800 1 year H'art School of Smiles Inc \$36,300 1 year ISisters Technology Mentoring Inc. \$43,500 1 year Kingston Aeros Trampoline Club \$54,500 1 year Kingston Canadian Film Festival \$36,600 2 years Kingston Home Base Non-profit Housing Inc. \$150,000 3 years Kingston Interval House \$100,300 2 years Kingston Striders Speed Skating Club Inc. \$37,700 1 year Kingston Yacht Club \$154,200 2 years Maynooth & Hastings Highlands Business Association as lead organization on this collaborative \$150,000 1 year Mohawks of the Bay of Quinte \$150,000 1 year Mohawks of the Bay of Quinte \$103,800 3 years Municipality of Hastings Highlands \$15,000 1 year Municipality of Hastings Highlands \$15,000 1 year Municipality of Tweed \$100,000 1 year Napanee and District Curling Club \$5,400 1 year Prescott Curling Centre Inc. \$75,000 1 year Prince Edward County Radio Corporation \$20,000 1 year	Cumann Na Gaeltachta	\$13,900	1 year
Epilepsy & Seizure Disorder Resource Centre of South Eastern Ontario \$101,500 3 years Greater Napanee Shuffleboard Club \$12,800 1 year H'art School of Smiles Inc \$36,300 1 year iSisters Technology Mentoring Inc. \$43,500 1 year Kingston Aeros Trampoline Club \$54,500 1 year Kingston Canadian Film Festival \$36,600 2 years Kingston Home Base Non-profit Housing Inc. \$150,000 3 years Kingston Interval House \$100,300 2 years Kingston Striders Speed Skating Club Inc. \$37,700 1 year Kingston Yacht Club \$154,200 2 years Maynooth & Hastings Highlands Business Association as lead organization on this collaborative \$150,000 1 year Mohawks of the Bay of Quinte \$150,000 1 year Mohawks of the Bay of Quinte \$103,800 3 years Mohawks of the Bay of Quinte \$17,500 1 year Municipality of Hastings Highlands \$15,000 1 year Municipality of Tweed \$100,000 1 year Napanee and District Curling Club \$5,400 1 year Prescott Curling Centre Inc. \$75,000 1 year	Edith Rankin Memorial United Church	\$141,200	1 year
Greater Napanee Shuffleboard Club\$12,8001 yearH'art School of Smiles Inc\$36,3001 yearISisters Technology Mentoring Inc.\$43,5001 yearKingston Aeros Trampoline Club\$54,5001 yearKingston Canadian Film Festival\$36,6002 yearsKingston Home Base Non-profit Housing Inc.\$150,0003 yearsKingston Interval House\$100,3002 yearsKingston Striders Speed Skating Club Inc.\$37,7001 yearKingston Yacht Club\$154,2002 yearsMaynooth & Hastings Highlands Business Association as lead organization on this collaborative\$2,6001 yearMohawks of the Bay of Quinte\$150,0001 yearMohawks of the Bay of Quinte\$17,5001 yearMunicipality of Hastings Highlands\$15,0001 yearMunicipality of Tweed\$100,0001 yearNapanee and District Curling Club\$5,4001 yearNorth Crosby Tennis Club\$20,4001 yearPrescott Curling Centre Inc.\$75,0001 yearPrince Edward County Radio Corporation\$20,0001 year	Elizabeth Fry Kingston	\$114,800	3 years
H'art School of Smiles Inc ISisters Technology Mentoring Inc. Kingston Aeros Trampoline Club Kingston Canadian Film Festival Kingston Home Base Non-profit Housing Inc. Kingston Interval House Kingston Striders Speed Skating Club Inc. Kingston Yacht Club Maynooth & Hastings Highlands Business Association as lead organization on this collaborative Mohawks of the Bay of Quinte Mohawks of the Bay of Quinte Municipality of Hastings Highlands Municipality of Tweed North Crosby Tennis Club Prescott Curling Centre Inc. Prince Edward County Radio Corporation \$20,000 1 year \$43,500 1 year \$43,500 1 year \$436,600 2 years \$150,000 3 years \$4100,300 2 years \$4100,000 1 year \$4150,000 1 year \$4100,000 1 year North Crosby Tennis Club \$54,000 1 year Prescott Curling Centre Inc. \$75,000 1 year	Epilepsy & Seizure Disorder Resource Centre of South Eastern Ontario	\$101,500	3 years
ISisters Technology Mentoring Inc.\$43,5001 yearKingston Aeros Trampoline Club\$54,5001 yearKingston Canadian Film Festival\$36,6002 yearsKingston Home Base Non-profit Housing Inc.\$150,0003 yearsKingston Interval House\$100,3002 yearsKingston Striders Speed Skating Club Inc.\$37,7001 yearKingston Yacht Club\$154,2002 yearsMaynooth & Hastings Highlands Business Association as lead organization on this collaborative\$2,6001 yearMohawks of the Bay of Quinte\$103,8003 yearsMohawks of the Bay of Quinte\$103,8003 yearsMunicipality of Hastings Highlands\$15,0001 yearMunicipality of Tweed\$100,0001 yearNapanee and District Curling Club\$5,4001 yearNorth Crosby Tennis Club\$20,4001 yearPrescott Curling Centre Inc.\$75,0001 yearPrince Edward County Radio Corporation\$20,0001 year	Greater Napanee Shuffleboard Club	\$12,800	1 year
Kingston Aeros Trampoline Club\$54,5001 yearKingston Canadian Film Festival\$36,6002 yearsKingston Home Base Non-profit Housing Inc.\$150,0003 yearsKingston Interval House\$100,3002 yearsKingston Striders Speed Skating Club Inc.\$37,7001 yearKingston Yacht Club\$154,2002 yearsMaynooth & Hastings Highlands Business Association as lead organization on this collaborative\$2,6001 yearMohawks of the Bay of Quinte\$150,0001 yearMohawks of the Bay of Quinte\$103,8003 yearsMohawks of the Bay of Quinte\$17,5001 yearMunicipality of Hastings Highlands\$15,0001 yearMunicipality of Tweed\$100,0001 yearNapanee and District Curling Club\$5,4001 yearNorth Crosby Tennis Club\$20,4001 yearPrescott Curling Centre Inc.\$75,0001 yearPrince Edward County Radio Corporation\$20,0001 year	H'art School of Smiles Inc	\$36,300	1 year
Kingston Canadian Film Festival\$36,6002 yearsKingston Home Base Non-profit Housing Inc.\$150,0003 yearsKingston Interval House\$100,3002 yearsKingston Striders Speed Skating Club Inc.\$37,7001 yearKingston Yacht Club\$154,2002 yearsMaynooth & Hastings Highlands Business Association as lead organization on this collaborative\$2,6001 yearMohawks of the Bay of Quinte\$150,0001 yearMohawks of the Bay of Quinte\$103,8003 yearsMohawks of the Bay of Quinte\$17,5001 yearMunicipality of Hastings Highlands\$15,0001 yearMunicipality of Tweed\$100,0001 yearNapanee and District Curling Club\$5,4001 yearNorth Crosby Tennis Club\$20,4001 yearPrescott Curling Centre Inc.\$75,0001 yearPrince Edward County Radio Corporation\$20,0001 year	iSisters Technology Mentoring Inc.	\$43,500	1 year
Kingston Home Base Non-profit Housing Inc.\$150,0003 yearsKingston Interval House\$100,3002 yearsKingston Striders Speed Skating Club Inc.\$37,7001 yearKingston Yacht Club\$154,2002 yearsMaynooth & Hastings Highlands Business Association as lead organization on this collaborative\$2,6001 yearMohawks of the Bay of Quinte\$150,0001 yearMohawks of the Bay of Quinte\$103,8003 yearsMohawks of the Bay of Quinte\$17,5001 yearMunicipality of Hastings Highlands\$15,0001 yearMunicipality of Tweed\$100,0001 yearNapanee and District Curling Club\$5,4001 yearNorth Crosby Tennis Club\$20,4001 yearPrescott Curling Centre Inc.\$75,0001 yearPrince Edward County Radio Corporation\$20,0001 year	Kingston Aeros Trampoline Club	\$54,500	1 year
Kingston Interval House\$100,3002 yearsKingston Striders Speed Skating Club Inc.\$37,7001 yearKingston Yacht Club\$154,2002 yearsMaynooth & Hastings Highlands Business Association as lead organization on this collaborative\$2,6001 yearMohawks of the Bay of Quinte\$150,0001 yearMohawks of the Bay of Quinte\$103,8003 yearsMohawks of the Bay of Quinte\$17,5001 yearMunicipality of Hastings Highlands\$15,0001 yearMunicipality of Tweed\$100,0001 yearNapanee and District Curling Club\$5,4001 yearNorth Crosby Tennis Club\$20,4001 yearPrescott Curling Centre Inc.\$75,0001 yearPrince Edward County Radio Corporation\$20,0001 year	Kingston Canadian Film Festival	\$36,600	2 years
Kingston Striders Speed Skating Club Inc.\$37,7001 yearKingston Yacht Club\$154,2002 yearsMaynooth & Hastings Highlands Business Association as lead organization on this collaborative\$2,6001 yearMohawks of the Bay of Quinte\$150,0001 yearMohawks of the Bay of Quinte\$103,8003 yearsMohawks of the Bay of Quinte\$17,5001 yearMunicipality of Hastings Highlands\$15,0001 yearMunicipality of Tweed\$100,0001 yearNapanee and District Curling Club\$5,4001 yearNorth Crosby Tennis Club\$20,4001 yearPrescott Curling Centre Inc.\$75,0001 yearPrince Edward County Radio Corporation\$20,0001 year	Kingston Home Base Non-profit Housing Inc.	\$150,000	3 years
Kingston Yacht Club\$154,2002 yearsMaynooth & Hastings Highlands Business Association as lead organization on this collaborative\$2,6001 yearMohawks of the Bay of Quinte\$150,0001 yearMohawks of the Bay of Quinte\$103,8003 yearsMohawks of the Bay of Quinte\$17,5001 yearMunicipality of Hastings Highlands\$15,0001 yearMunicipality of Tweed\$100,0001 yearNapanee and District Curling Club\$5,4001 yearNorth Crosby Tennis Club\$20,4001 yearPrescott Curling Centre Inc.\$75,0001 yearPrince Edward County Radio Corporation\$20,0001 year	Kingston Interval House	\$100,300	2 years
Maynooth & Hastings Highlands Business Association as lead organization on this collaborative\$2,6001 yearMohawks of the Bay of Quinte\$150,0001 yearMohawks of the Bay of Quinte\$103,8003 yearsMohawks of the Bay of Quinte\$17,5001 yearMunicipality of Hastings Highlands\$15,0001 yearMunicipality of Tweed\$100,0001 yearNapanee and District Curling Club\$5,4001 yearNorth Crosby Tennis Club\$20,4001 yearPrescott Curling Centre Inc.\$75,0001 yearPrince Edward County Radio Corporation\$20,0001 year	Kingston Striders Speed Skating Club Inc.	\$37,700	1 year
As lead organization on this collaborative Mohawks of the Bay of Quinte \$103,800 3 years Mohawks of the Bay of Quinte \$17,500 1 year Municipality of Hastings Highlands \$15,000 1 year Municipality of Tweed \$100,000 1 year Napanee and District Curling Club \$5,400 1 year North Crosby Tennis Club \$20,400 1 year Prescott Curling Centre Inc. \$75,000 1 year Prince Edward County Radio Corporation \$20,000 1 year	Kingston Yacht Club	\$154,200	2 years
Mohawks of the Bay of Quinte\$103,8003 yearsMohawks of the Bay of Quinte\$17,5001 yearMunicipality of Hastings Highlands\$15,0001 yearMunicipality of Tweed\$100,0001 yearNapanee and District Curling Club\$5,4001 yearNorth Crosby Tennis Club\$20,4001 yearPrescott Curling Centre Inc.\$75,0001 yearPrince Edward County Radio Corporation\$20,0001 year		\$2,600	1 year
Mohawks of the Bay of Quinte\$17,5001 yearMunicipality of Hastings Highlands\$15,0001 yearMunicipality of Tweed\$100,0001 yearNapanee and District Curling Club\$5,4001 yearNorth Crosby Tennis Club\$20,4001 yearPrescott Curling Centre Inc.\$75,0001 yearPrince Edward County Radio Corporation\$20,0001 year	Mohawks of the Bay of Quinte	\$150,000	1 year
Municipality of Hastings Highlands\$15,0001 yearMunicipality of Tweed\$100,0001 yearNapanee and District Curling Club\$5,4001 yearNorth Crosby Tennis Club\$20,4001 yearPrescott Curling Centre Inc.\$75,0001 yearPrince Edward County Radio Corporation\$20,0001 year	Mohawks of the Bay of Quinte	\$103,800	3 years
Municipality of Tweed\$100,0001 yearNapanee and District Curling Club\$5,4001 yearNorth Crosby Tennis Club\$20,4001 yearPrescott Curling Centre Inc.\$75,0001 yearPrince Edward County Radio Corporation\$20,0001 year	Mohawks of the Bay of Quinte	\$17,500	1 year
Napanee and District Curling Club \$5,400 1 year North Crosby Tennis Club \$20,400 1 year Prescott Curling Centre Inc. \$75,000 1 year Prince Edward County Radio Corporation \$20,000 1 year	Municipality of Hastings Highlands	\$15,000	1 year
North Crosby Tennis Club \$20,400 1 year Prescott Curling Centre Inc. \$75,000 1 year Prince Edward County Radio Corporation \$20,000 1 year	Municipality of Tweed	\$100,000	1 year
Prescott Curling Centre Inc. \$75,000 1 year Prince Edward County Radio Corporation \$20,000 1 year	Napanee and District Curling Club	\$5,400	1 year
Prince Edward County Radio Corporation \$20,000 1 year	North Crosby Tennis Club	\$20,400	1 year
	Prescott Curling Centre Inc.	\$75,000	1 year
Prince Edward Curling Club \$15,000 1 year	Prince Edward County Radio Corporation	\$20,000	1 year
	Prince Edward Curling Club	\$15,000	1 year

QUINTE, KINGSTON, RIDEAU

Total Grants	59	
Total	\$3,846,622	
Fownship of Tyendinaga	\$80,000	1 year
Township of Rideau Lakes as lead organization on this collaborative	\$77,000	1 year
Fownship of Athens & Rear of Yonge & Escott	\$85,800	1 year
Fown of Perth as lead organization on this collaborative	\$75,000	2 years
Town of Carleton Place	\$8,000	1 year
Thousand Islands Playhouse	\$129,300	1 year
The Regent Theatre Foundation	\$15,000	1 year
The John Howard Society of Belleville & District	\$45,300	1 year
The Greater Napanee Gymnastics Club	\$31,800	1 year
The Glenwood Cemetery Company as lead organization on this collaborative	\$25,700	1 year
Fay Valley Township	\$58,200	2 years
Sustainable Kingston as lead organization on this collaborative	\$149,800	2 years
Sustainable Eastern Ontario as lead organization on this collaborative	\$30,300	1 year
St. Paul's United Church - Bancroft	\$31,200	1 year
Sexual Assault Centre for Quinte & District	\$169,100	3 years
Ryandale Shelter for the Homeless	\$14,522	1 year
Royal Canadian Legion Branch 97 - Fort Wellington, Prescott	\$54,800	1 year
Royal Canadian Legion Branch 92 - Colonel R H Britton, Gananoque	\$67,200	1 year
Rideau Community Health Services as lead organization on this collaborative	\$196,200	3 years
Recreation Outreach Centre, ROC	\$134,000	2 years
Radio Queen's University	\$34,500	1 year
Quinte Immigration Services	\$36,800	1 year
Quinte Curling Club	\$17,400	1 year
Quinte Children's Foundation	\$75,000	2 years
Puppets Up! International Puppet Festival	\$15,000	1 year
Prince Edward Hastings Habitat for Humanity	\$91,100	2 years

SIMCOE-YORK

Organization Name	Amount	Term
883 Air Commodore Leonard Birchall Squadron Air Cadets Sponsoring Committee	\$104,700	1 year
AIDS Committee of Simcoe County	\$113,900	2 years
Alzheimer Society of York	\$225,000	3 years
Association des francophones de la région de York Inc.	\$155,000	2 years
Big Brothers Big Sisters of North Simcoe	\$99,100	3 years
Big Brothers Big Sisters of The Georgian Triangle	\$129,700	3 years
Canadian Association for Community Living	\$59,000	1 year
Canadian Mental Health Association, York Region Branch	\$212,300	1 year
Caritas Project – Community Against Drugs	\$65,900	1 year
Chabad Lubavitch of Laureleaf	\$115,000	3 years
Chabad of Maple Inc	\$113,500	3 years
CHATS Community and Home Assistance to Seniors as lead organization on this collaborative	\$147,600	2 years
Child Advocacy Centre Simcoe/Muskoka	\$190,800	3 years
Community Reach North Simcoe	\$130,100	3 years
Couchiching Jubilee House	\$176,000	5 years
Craighurst Women's Institute as lead organization on this collaborative	\$35,100	1 year
Dress for Success Orillia and Barrie	\$25,000	1 year
Elmvale Bears Sledge Hockey	\$327,900	4 years
Elspeth Heyworth Centre for Women	\$157,600	3 years
Farlain Lake Community Association	\$6,500	1 year
Filipino-Canadian Association of Vaughan (FCAV)	\$90,000	1 year
Freestyle Skiing Ontario Inc. as lead organization on this collaborative	\$224,300	3 years
Georgian Bay Cancer Support Centre	\$100,000	3 years
Georgina Trades Training Inc.	\$150,000	1 year
German Mills Tennis Club	\$11,200	1 year
Girls Incorporated of York Region	\$116,400	2 years
Grace United Church - Barrie as lead organization on this collaborative	\$38,000	2 years
Herbert H. Carnegie Future Aces Foundation	\$196,200	3 years
High Notes Avante	\$25,600	1 year
Home Horizon Georgian Triangle Residential Services	\$217,000	3 years
Horseplay Sanctuary	\$50,000	2 years
Humanity First	\$180,000	3 years
Jewish Family & Child or JF&CS	\$116,600	1 year
	·····	

Organization Name	Amount	Term
Jewish Russian Speaking Community of Toronto as lead organization on this collaborative	\$253,700	3 years
Ladies of the Lake Conservation Association as lead organization on this collaborative	\$49,000	1 year
Learning Disabilities Association of York Region	\$169,500	3 years
Markham Group of Artists Corporation	\$8,500	2 years
Midland Curling Club Incorporated	\$96,700	1 year
MOTUS O dance theatre as lead organization on this collaborative	\$189,400	3 years
Moving Forward 2015 Foundation	\$50,000	1 year
Newmarket Community Tennis Club	\$33,900	15 months
Newmarket Jets Speed Skating Club	\$48,300	2 years
Oak Ridges Moraine Land Trust	\$24,700	2 years
Ontario Cycling Association as lead organization on this collaborative	\$166,500	3 years
Orillia Sports Council as lead organization on this collaborative	\$183,000	3 years
Orillia Vocal Ensemble	\$14,000	35 months
Orillia Youth Symphony Orchestra	\$71,600	3 years
Oro Agricultural society	\$22,000	1 year
OSGA 55+ - District 28	\$14,700	1 year
Planet in Focus	\$23,000	1 year
Sanatan Mandir Cultural Centre	\$243,400	3 years
Scarborough Housing Help Centre	\$74,500	1 year
Sharon Burying Ground Association	\$13,000	1 year
Sharon-Hope United Church	\$120,000	1 year
Simcoe Community Services	\$243,600	4 years
Spectrum North Baton Club	\$13,800	1 year
St. John Ambulance - York Region Branch	\$130,200	4 years
Stouffville BMX @ Bruce's Mill	\$150,000	3 years
Stouffville Pentecostal Church as lead organization on this collaborative	\$225,000	3 years
The Collingwood Public Library	\$10,400	1 year
The Couchiching Conservancy	\$125,000	1 year
The David Busby Street Centre as lead organization on this collaborative	\$49,000	1 year
The Huronia Symphony	\$144,500	3 years
The Sharon Temple Museum Society	\$140,700	3 years
The Soccer Hall of Fame and Museum	\$58,500	1 year
Third Age Learning York Region TAL YR	\$5,500	1 year
	•••••••••••••••••••••••••••••••••••••••	

SIMCOE-YORK

Total Grants	79	
Total	\$9,304,600	
Youth Haven	\$51,400	3 years
Youth Assisting Youth as lead organization on this collaborative	\$114,400	2 years
York Region Arts Council as lead organization on this collaborative	\$322,000	4 years
York Durham Heritage Railway	\$49,800	3 years
York Curling Club	\$150,000	1 year
YMCA of Simcoe/Muskoka as lead organization on this collaborative	\$312,000	5 years
YMCA of Simcoe/Muskoka as lead organization on this collaborative	\$199,900	3 years
Victoria Ballet Company as lead organization on this collaborative	\$271,200	3 years
Vaughan African Canadian Association as lead organization on this collaborative	\$121,200	1 year
Vaughan African Canadian Association	\$43,300	1 year
Township of Tay as lead organization on this collaborative	\$234,600	3 years
Town of Penetanguishene	\$149,200	1 year
Town of Midland	\$15,000	1 year
Organization Name	Amount	Term

THAMES VALLEY

Organization Name	Amount	Term
Aeolian Hall	\$55,000	1 year
Athletics Ontario as lead organization on this collaborative	\$23,000	1 year
Beth Emanuel BME Church	\$9,000	1 year
Canadian Red Cross London and Middlesex	\$20,100	1 year
Chippewas of the Thames First Nation	\$109,400	2 years
Church of the Epiphany (London)	\$111,400	1 year
Community Living Elgin as lead organization on this collaborative	\$290,800	3 years
Delaware Lions Club Charitable Foundation	\$60,000	1 year
Eating Disorders Association of London	\$195,000	3 years
Elgin County Library Board as lead organization on this collaborative	\$14,000	1 year
Elgin Middlesex Oxford Workforce Planning and Development Board	\$96,100	2 years
Epilepsy Support Centre	\$147,300	3 years
Family Service Thames Valley	\$107,600	2 years
Family Service Thames Valley as lead organization on this collaborative	\$127,800	2 years
Growing Chefs Ontario	\$149,000	2 years
Habitat for Humanity Heartland Ontario	\$87,400	1 year
Ilderton Agricultural Society	\$8,000	1 year
Kids Kicking Cancer Canada Corp.	\$81,000	2 years
London & Middlesex Heritage Museum	\$48,000	2 years
London Committee For Cross Cultural Arts Inc.	\$195,000	3 years
London Community Resource Centre	\$29,400	2 years
London Speed Skating Club	\$79,700	1 year
London Youth for Christ	\$55,100	1 year
Municipality of Middlesex Centre	\$50,000	2 years
On Track St. Thomas	\$42,500	1 year
Optimist Club of West Lorne	\$50,300	1 year
Oxford County Trails Council	\$75,300	1 year
Pearce Williams Christian Centre	\$74,000	1 year
PlayRight Playgrounds Ingersoll	\$135,000	1 year
RCL Branch 153 - Varnavair, Tillsonburg	\$24,800	1 year
Royal Canadian Legion Memorial Branch 518	\$9,800	1 year
Salthaven Wildlife Rehabilitation and Education Centre Inc.	\$175,900	1 year
Sparta Community Society	\$10,000	1 year
	· · · · · · · · · · · · · · · · · · ·	

THAMES VALLEY

Total Grants	47	
Total	\$4,060,000	• • • • • • • • • • • • • • • • • • • •
YWCA St. Thomas-Elgin as lead organization on this collaborative	\$206,700	3 years
Youth Opportunities Unlimited	\$185,500	2 years
Woodstock and District Developmental Services	\$150,000	1 year
Western Fair Association	\$100,000	1 year
Village of Newbury	\$4,500	1 year
UnLondon Digital Media Association	\$124,200	2 years
Unity Project for Relief of Homelessness in London, Inc.	\$90,000	2 years
Township of Southwold	\$10,000	1 year
Township of East Zorra - Tavistock	\$26,500	1 year
Town of Tillsonburg	\$15,000	1 year
The Township of South-West Oxford	\$33,000	1 year
The Optimist Club of North Dorchester	\$48,300	1 year
Thames Talbot Land Trust as lead organization on this collaborative	\$219,600	3 years
St. Paul's Cathedral	\$100,000	1 year
Organization Name	Amount	Term

Organization Name	Amount	Term
Access Alliance Multicultural Health and Community Services	\$225,000	3 years
Active Living Coalition for Older Adults Inc	\$173,700	3 years
Afghan Women's Organization	\$221,200	3 years
African Canadian Legal Clinic	\$225,000	3 years
Art City in St. James Town	\$11,400	1 year
Art Starts Neighbourhood Cultural Centre as lead organization on this collaborative	\$63,500	6 months
Arts for Children and Youth as lead organization on this collaborative	\$225,000	3 years
Arts4All Creative Society	\$121,000	3 years
Beaches Jazz Festival Society	\$96,400	2 years
Black Business and Professional Association	\$150,000	1 year
Blind Sailing Association of Canada	\$23,500	1 year
Bowery Project	\$21,000	1 year
Business In The Streets	\$104,300	3 years
Canadian Lesbian and Gay Archives	\$150,000	3 years
Cardiac Health Foundation of Canada as lead organization on this collaborative	\$70,200	1 year
Catholic Crosscultural Services	\$375,000	3 years
Centre for Aboriginal Media	\$15,000	1 year
Centre for Mindfulness Studies	\$75,000	1 year
Centre for Social Innovation as lead organization on this collaborative	\$225,000	1 year
Community Builders	\$149,800	2 years
CONTACT Photography Festival	\$147,500	1 year
Diasporic Genius	\$247,700	3 years
EcoSpark Environmental Organization	\$150,000	2 years
Elizabeth Fry Toronto	\$88,100	2 years
Epilepsy Toronto as lead organization on this collaborative	\$75,200	3 years
Etobicoke Services for Seniors	\$105,000	1 year
Faith & The Common Good/La foi et le bien commun as lead organization on this collaborative	\$78,800	2 years
FarmStart/Ferme en Marche as lead organization on this collaborative	\$33,600	2 years
Flying Angels Youth Organization of Ontario	\$11,300	6 months
FoodShare as lead organization on this collaborative	\$75,000	1 year
FoodShare as lead organization on this collaborative	\$127,600	3 years
For Youth Initiative in Toronto	\$223,600	3 years
	• • • • • • • • • • • • • • • • • • • •	••••••

Organization Name Amount Term Friendship in Action: A Canadian Children's Charity \$96,100 3 years Furniture Bank \$169,500 2 years Good Foot Support Services \$45,000 1 year Greenest City Environmental Organization as lead organization on this collaborative \$190,100 3 years GreenHere \$223,300 3 years Groupe Artisanal Féminin Francophone de l'Ontario \$148,400 2 years Heritage York \$13,700 1 year High Park Initiatives \$350,500 3 years Indspire \$150,000 1 year Inside Out LGBT Film Festival \$167,300 3 years Institute for a Resource-Based Economy \$77,600 2 years Iranian Fire Festival Celebration Committee-Ontario \$5,900 1 year Iranian Fire Festival Celebration Committee-Ontario \$150,000 3 years Iranian Fire Festival Celebration Committee-Ontario \$150,000 3 years Iranian-Canadian Centre for Art and Culture \$105,000 3 years Iranian Fire Sestival Celebration Committee-Ontario \$150,00			
Furniture Bank \$169,500 2 years \$45,000 1 year \$100 foot Support Services \$45,000 1 year \$100 foot Support Services \$45,000 1 year \$100 foot Support Services \$190,100 3 years \$190,100 3 years \$190,100 3 years \$190,100 3 years \$190,100 2 years \$100,000 1 year \$100,000 1	Organization Name	Amount	Term
Good Foot Support Services \$45,000 1 year Greenest City Environmental Organization as lead organization on this collaborative GreenHere \$223,300 3 years Groupe Artisanal Féminin Francophone de l'Ontario \$148,400 2 years Heritage York \$13,700 1 year High Park Initiatives \$350,500 3 years Indspire \$150,000 1 year Inside Out LIGBT Film Festival \$167,300 3 years Institute for a Resource-Based Economy \$77,600 2 years Iranian Fire Festival Celebration Committee-Ontario as lead organization on this collaborative \$150,000 1 year Iranian Women's Organization of Ontario (IWOO) \$218,400 3 years Iranian-Canadian Centre for Art and Culture \$105,000 3 years Italian Contemporary Film Festival phoward Society of Ontario (IWOO) \$218,400 1 year Italian Contemporary Film Festival phoward Society of Ontario \$150,000 6 months Ijumblies Theatre as lead organization on this collaborative \$36,100 1 year Kennedy House Youth Services Inc. \$30,000 3 years La Maison \$97,000 2 years LA Maison \$97,000 2 years LA CAP-Latin American Canadian Art Projects as lead organization on this collaborative \$59,200 3 years Lea Regroupement des Femmes Immigrantes Francophones seled organization on this collaborative \$223,400 3 years Leave Out Violence (LOVE) Ontario \$223,400 3 years Leave Out Violence (LOVE) Ontario \$223,400 3 years Malvern Family Resource Centre as lead organization on this collaborative \$223,000 3 years Malvern Family Resource Centre as lead organization on this collaborative \$223,000 3 years Malvern Family Resource Centre as lead organization on this collaborative \$223,000 3 years Malvern Family Resource Centre as lead organization on this Collaborative \$223,000 3 years Mentoring Juniors Kids Organization (MjKO) \$50,200 1 year Miles Nadal Jewish Community Centre \$197,000 3 years	Friendship in Action: A Canadian Children's Charity	\$96,100	3 years
Greenest City Environmental Organization as lead organization on this collaborative GreenHere \$223,300 3 years Groupe Artisanal Féminin Francophone de l'Ontario \$148,400 2 years Heritage York \$137,000 1 year High Park Initiatives \$330,500 3 years Indspire \$150,000 1 year Inside Out LGBT Film Festival \$167,300 3 years Institute for a Resource-Based Economy \$77,600 2 years Iranian Fire Festival Celebration Committee-Ontario as lead organization on this collaborative \$5,900 1 year Iranian Centre for Art and Culture \$105,000 3 years Iranian-Canadian Centre for Art and Culture \$105,000 3 years Ipanian-Canadian Centre for Art and Culture \$105,000 1 year Ipanibles Theatre as lead organization on this collaborative \$36,100 1 year Kennedy House Youth Services Inc. \$30,000 1 year Kids Up Front Foundation (Toronto) \$80,300 3 years LACAP-Latin American Canadian Art Projects as lead organization on this collaborative \$160,000 3 years LACAP-Latin American Canadian Art Projects as lead organization on this collaborative \$59,200 3 years La Regroupement des Femmes Immigrantes Francophones as lead organization on this collaborative \$223,400 3 years Leave Out Violence (LOVE) Ontario \$223,400 3 years Lace Regroupement des Femmes Immigrantes Francophones as lead organization on this collaborative \$223,400 3 years Macaulay Child Development Centre \$223,000 3 years Makeuri Family Resource Centre as lead organization on this collaborative \$223,000 3 years Malvern Family Resource Centre as lead organization on this collaborative \$223,000 3 years Malvern Family Resource Centre as lead organization on this collaborative \$223,000 3 years Malvern Family Resource Centre as lead organization on this collaborative \$223,000 3 years Malvern Family Resource Centre as lead organization on this collaborative \$223,000 3 years	Furniture Bank	\$169,500	2 years
lead organization on this collaborative GreenHere \$223,300 3 years Groupe Artisanal Féminin Francophone de l'Ontario \$148,400 2 years Heritage York \$13,700 1 year High Park Initiatives \$350,500 3 years Indspire \$150,000 1 year Inside Out LGBT Film Festival Inside Cout LGBT Film Festival Inside Out LGBT Film Festival Celebration Committee-Ontario Sead organization on this collaborative Inside Out LGBT Film Festival Celebration Committee-Ontario Sead organization on this collaborative Inside Out LGBT Film Festival Celebration Committee-Ontario Sead organization on this collaborative Inside Out LGBT Film Festival Celebration Committee-Ontario Sead organization on this collaborative Sead organization on this collaborative Inside Out Insi	Good Foot Support Services	\$45,000	1 year
Groupe Artisanal Féminin Francophone de l'Ontario \$148,400 2 years Heritage York \$13,700 1 year High Park Initiatives \$350,500 3 years Indspire \$150,000 1 year Inside Out LGBT Film Festival \$167,300 3 years Institute for a Resource-Based Economy \$77,600 2 years Iranian Fire Festival Celebration Committee-Ontario as lead organization on this collaborative \$5,900 1 year Iranian Women's Organization of Ontario (IWOO) \$218,400 3 years Iranian-Canadian Centre for Art and Culture \$105,000 3 years Italian Contemporary Film Festival \$14,500 1 year John Howard Society of Ontario \$150,000 6 months Jumblies Theatre as lead organization on this collaborative \$36,100 1 year Kennedy House Youth Services Inc. \$30,000 1 year Kids Up Front Foundation (Toronto) \$80,300 3 years La Maison \$97,000 2 years LACAP-Latin American Canadian Art Projects as lead organization on this collaborative \$160,000 3 years Lee Regroupement des Femmes Immigrantes Francophones as lead organization on this collaborative \$59,200 3 years Leeve Out Violence (LOVE) Ontario \$223,000 3 years		\$190,100	3 years
Heritage York \$13,700 1 year High Park Initiatives \$350,500 3 years Indspire \$150,000 1 year Inside Out LGBT Film Festival \$167,300 3 years Institute for a Resource-Based Economy \$77,600 2 years Iranian Fire Festival Celebration Committee-Ontario as lead organization on this collaborative \$5,900 1 year Iranian Women's Organization of Ontario (IWOO) \$218,400 3 years Iranian-Canadian Centre for Art and Culture \$105,000 3 years Italian Contemporary Film Festival 1 \$14,500 1 year John Howard Society of Ontario \$150,000 6 months Jumblies Theatre as lead organization on this collaborative \$36,100 1 year Kennedy House Youth Services Inc. \$30,000 1 year Kids Up Front Foundation (Toronto) \$80,300 3 years La Maison \$97,000 2 years LACAP-Latin American Canadian Art Projects as lead organization on this collaborative \$160,000 3 years Leeve Out Violence (LOVE) Ontario \$50,000 3 years Maleurn Family Resource Centre as lead organization on this collaborative \$223,000 3 years Maleurn Family Resource Centre as lead organization on this collaborative \$223,000 3 years Maleurn Family Resource Centre as lead organization on this collaborative \$223,000 3 years Maleurn Family Resource Centre as lead organization on this collaborative \$223,000 3 years Maleurn Family Resource Centre as lead organization on this collaborative \$223,000 3 years Maleurn Family Resource Centre as lead organization on this collaborative \$223,000 3 years Maleurn Family Resource Centre as lead organization on this collaborative \$223,000 3 years Maleurn Family Resource Centre as lead organization on this collaborative \$223,000 3 years Maleurn Family Resource Centre as lead organization on this collaborative \$223,000 3 years Mentoring Juniors Kids Organization (MJKO) \$50,200 1 year	GreenHere	\$223,300	3 years
High Park Initiatives \$350,500 3 years Indspire \$150,000 1 year Inside Out LGBT Film Festival \$167,300 3 years Institute for a Resource-Based Economy \$77,600 2 years Institute for a Resource-Based Economy \$77,600 2 years Iranian Fire Festival Celebration Committee-Ontario as lead organization on this collaborative \$5,900 1 year Iranian Women's Organization of Ontario (IWOO) \$218,400 3 years Iranian-Canadian Centre for Art and Culture \$105,000 3 years Italian Contemporary Film Festival \$14,500 1 year Intalian Contemporary Film Festival \$14,500 1 year Intelligence Intellig	Groupe Artisanal Féminin Francophone de l'Ontario	\$148,400	2 years
Indispire \$150,000 1 year Inside Out LGBT Film Festival \$167,300 3 years Institute for a Resource-Based Economy \$77,600 2 years Iranian Fire Festival Celebration Committee-Ontario as lead organization on this collaborative \$5,900 1 year Iranian Women's Organization of Ontario (IWOO) \$218,400 3 years Iranian-Canadian Centre for Art and Culture \$105,000 3 years Italian Contemporary Film Festival \$14,500 1 year John Howard Society of Ontario \$150,000 6 months Jumblies Theatre as lead organization on this collaborative \$36,100 1 year Kennedy House Youth Services Inc. \$30,000 1 year Kids Up Front Foundation (Toronto) \$80,300 3 years La Maison \$97,000 2 years La Maison \$97,000 2 years La Regroupement des Femmes Immigrantes Francophones alead organization on this collaborative \$59,200 3 years Le Regroupement des Femmes Immigrantes Francophones alead organization on this collaborative \$223,400 3 years Licensed to Learn (L2L) Inc. \$51,600 2 years Macaulay Child Development Centre as lead organization on this collaborative \$223,000 3 years Malvern Family Resource Centre as lead organization on this collaborative \$193,000 3 years Malvern Family Resource Centre as lead organization on this collaborative \$193,000 3 years Malvern Family Resource Centre as lead organization on this collaborative \$193,000 3 years Maple Leaf Theatre for Social Responsibility \$193,000 3 years Mentoring Juniors Kids Organization (MJKO) \$50,000 1 year Miles Nadal Jewish Community Centre \$197,000 3 years	Heritage York	\$13,700	1 year
Inside Out LGBT Film Festival Institute for a Resource-Based Economy \$77,600 2 years Iranian Fire Festival Celebration Committee-Ontario as lead organization on this collaborative Iranian Women's Organization of Ontario (IWOO) \$218,400 3 years Iranian-Canadian Centre for Art and Culture \$105,000 3 years Italian Contemporary Film Festival John Howard Society of Ontario Jumblies Theatre as lead organization on this collaborative \$36,100 1 year Kennedy House Youth Services Inc. \$30,000 1 year Kids Up Front Foundation (Toronto) \$80,300 3 years LACAP-Latin American Canadian Art Projects as lead organization on this collaborative \$59,200 2 years Le Regroupement des Femmes Immigrantes Francophones as lead organization on this collaborative Lee Not Violence (LOVE) Ontario \$223,400 3 years Licensed to Learn (L2L) Inc. \$51,600 2 years Malvern Family Resource Centre as lead organization on this collaborative Malvern Family Resource Centre as lead organization on this collaborative Maple Leaf Theatre for Social Responsibility Mentoring Juniors Kids Organization (MJKO) \$50,000 1 year Miles Nadal Jewish Community Centre \$197,000 3 years Nagata Shachu Japanese Taiko and Music Group	High Park Initiatives	\$350,500	3 years
Institute for a Resource-Based Economy \$77,600 2 years Iranian Fire Festival Celebration Committee-Ontario as lead organization on this collaborative \$5,900 1 year Iranian Women's Organization of Ontario (IWOO) \$218,400 3 years Iranian-Canadian Centre for Art and Culture \$105,000 3 years Italian Contemporary Film Festival \$14,500 1 year John Howard Society of Ontario \$150,000 6 months Jumblies Theatre as lead organization on this collaborative \$36,100 1 year Kennedy House Youth Services Inc. \$30,000 1 year Kids Up Front Foundation (Toronto) \$80,300 3 years La Maison \$97,000 2 years La CACAP-Latin American Canadian Art Projects as lead organization on this collaborative \$160,000 3 years Lead organization on this collaborative \$59,200 3 years Leave Out Violence (LOVE) Ontario \$223,400 3 years Licensed to Learn (L2L) Inc. \$51,600 2 years Malavern Family Resource Centre as lead organization on this collaborative \$225,000 3 years Malavern Family Resource Centre as lead organization on this collaborative \$193,000 3 years Maple Leaf Theatre for Social Responsibility \$193,000 3 years Mentoring Juniors Kids Organization (MJKO) \$50,200 1 year Miles Nadal Jewish Community Centre \$197,000 3 years	Indspire	\$150,000	1 year
Iranian Fire Festival Celebration Committee-Ontario as lead organization on this collaborative Iranian Women's Organization of Ontario (IWOO) \$218,400 \$218,400 \$3 years Iranian-Canadian Centre for Art and Culture \$105,000 \$150,000 \$1 year Italian Contemporary Film Festival \$14,500 \$1 year John Howard Society of Ontario \$150,000 \$6 months Jumblies Theatre as lead organization on this collaborative \$36,100 \$1 year Kennedy House Youth Services Inc. \$30,000 \$1 year Kids Up Front Foundation (Toronto) \$80,300 \$3 years LACAP-Latin American Canadian Art Projects as lead organization on this collaborative \$160,000 \$3 years LACAP-Latin American Canadian Art Projects as lead organization on this collaborative Le Regroupement des Femmes Immigrantes Francophones as lead organization on this collaborative Le Regroupement (Lov E) Ontario \$223,400 \$3 years Licensed to Learn (L2L) Inc. \$51,600 \$2 years Macaulay Child Development Centre \$225,000 \$3 years Malvern Family Resource Centre as lead organization on this collaborative Maple Leaf Theatre for Social Responsibility \$193,000 \$3 years Mentoring Juniors Kids Organization (MJKO) \$50,200 1 year Miles Nadal Jewish Community Centre \$197,000 \$3 years	Inside Out LGBT Film Festival	\$167,300	3 years
as lead organization on this collaborative \$5,900 1 year Iranian Women's Organization of Ontario (IWOO) \$218,400 3 years Iranian-Canadian Centre for Art and Culture \$105,000 3 years Italian Contemporary Film Festival \$14,500 1 year John Howard Society of Ontario \$150,000 6 months Jumblies Theatre as lead organization on this collaborative \$36,100 1 year Kennedy House Youth Services Inc. \$30,000 1 year Kids Up Front Foundation (Toronto) \$80,300 3 years La Maison \$97,000 2 years LACAP-Latin American Canadian Art Projects as lead organization on this collaborative \$160,000 3 years Le Regroupement des Femmes Immigrantes Francophones as lead organization on this collaborative \$59,200 3 years Licensed to Learn (L2L) Inc. \$51,600 2 years Macaulay Child Development Centre \$225,000 3 years Malvern Family Resource Centre as lead organization on this collaborative \$223,000 3 years Malvern Family Resource Centre as lead organization on this collaborative \$223,000 3 years Malvern Family Resource Centre as lead organization on this collaborative \$223,000 3 years Malvern Family Resource Centre as lead organization on this collaborative \$193,000 3 years Mentoring Juniors Kids Organization (MJKO) \$50,200 1 year Miles Nadal Jewish Community Centre \$197,000 3 years	Institute for a Resource-Based Economy	\$77,600	2 years
Iranian-Canadian Centre for Art and Culture\$105,0003 yearsItalian Contemporary Film Festival\$14,5001 yearJohn Howard Society of Ontario\$150,0006 monthsJumblies Theatre as lead organization on this collaborative\$36,1001 yearKennedy House Youth Services Inc.\$30,0001 yearKids Up Front Foundation (Toronto)\$80,3003 yearsLa Maison\$97,0002 yearsLACAP-Latin American Canadian Art Projects as lead organization on this collaborative\$160,0003 yearsLe Regroupement des Femmes Immigrantes Francophones as lead organization on this collaborative\$59,2003 yearsLeave Out Violence (LOVE) Ontario\$223,4003 yearsLicensed to Learn (L2L) Inc.\$51,6002 yearsMacaulay Child Development Centre\$225,0003 yearsMalvern Family Resource Centre as lead organization on this collaborative\$223,0003 yearsMaple Leaf Theatre for Social Responsibility\$193,0003 yearsMentoring Juniors Kids Organization (MJKO)\$50,2001 yearMiles Nadal Jewish Community Centre\$197,0003 yearsNagata Shachu Japanese Taiko and Music Group\$59,8003 years		\$5,900	1 year
Italian Contemporary Film Festival \$14,500 1 year John Howard Society of Ontario \$150,000 6 months Jumblies Theatre as lead organization on this collaborative \$36,100 1 year Kennedy House Youth Services Inc. \$30,000 1 year Kids Up Front Foundation (Toronto) \$80,300 3 years La Maison \$97,000 2 years LACAP-Latin American Canadian Art Projects as lead organization on this collaborative \$160,000 3 years Le Regroupement des Femmes Immigrantes Francophones as lead organization on this collaborative \$59,200 3 years Leave Out Violence (LOVE) Ontario \$223,400 3 years Licensed to Learn (L2L) Inc. \$51,600 2 years Macaulay Child Development Centre \$225,000 3 years Malvern Family Resource Centre as lead organization on this collaborative \$193,000 3 years Malle Leaf Theatre for Social Responsibility \$193,000 3 years Mentoring Juniors Kids Organization (MJKO) \$50,200 1 year Miles Nadal Jewish Community Centre \$197,000 3 years Nagata Shachu Japanese Taiko and Music Group \$59,800 3 years	Iranian Women's Organization of Ontario (IWOO)	\$218,400	3 years
John Howard Society of Ontario \$150,000 6 months Jumblies Theatre as lead organization on this collaborative \$36,100 1 year Kennedy House Youth Services Inc. \$30,000 1 year Kids Up Front Foundation (Toronto) \$80,300 3 years La Maison \$97,000 2 years LACAP-Latin American Canadian Art Projects as lead organization on this collaborative \$160,000 3 years Le Regroupement des Femmes Immigrantes Francophones as lead organization on this collaborative \$59,200 3 years Leave Out Violence (LOVE) Ontario \$223,400 3 years Licensed to Learn (L2L) Inc. \$51,600 2 years Macaulay Child Development Centre \$225,000 3 years Malvern Family Resource Centre as lead organization on this collaborative \$223,000 3 years Malvern Family Resource Centre as lead organization on this collaborative \$193,000 3 years Maple Leaf Theatre for Social Responsibility \$193,000 3 years Mentoring Juniors Kids Organization (MJKO) \$50,200 1 year Miles Nadal Jewish Community Centre \$197,000 3 years Nagata Shachu Japanese Taiko and Music Group \$59,800 3 years	Iranian-Canadian Centre for Art and Culture	\$105,000	3 years
Jumblies Theatre as lead organization on this collaborative \$36,100 1 year Kennedy House Youth Services Inc. \$30,000 1 year Kids Up Front Foundation (Toronto) \$80,300 3 years La Maison \$97,000 2 years LACAP-Latin American Canadian Art Projects as lead organization on this collaborative \$160,000 3 years Le Regroupement des Femmes Immigrantes Francophones as lead organization on this collaborative \$59,200 3 years Leave Out Violence (LOVE) Ontario \$223,400 3 years Licensed to Learn (L2L) Inc. \$51,600 2 years Macaulay Child Development Centre \$225,000 3 years Malvern Family Resource Centre as lead organization on this collaborative \$193,000 3 years Maple Leaf Theatre for Social Responsibility \$193,000 3 years Mentoring Juniors Kids Organization (MJKO) \$50,200 1 year Miles Nadal Jewish Community Centre \$197,000 3 years Nagata Shachu Japanese Taiko and Music Group \$59,800 3 years	Italian Contemporary Film Festival	\$14,500	1 year
Kennedy House Youth Services Inc.\$30,0001 yearKids Up Front Foundation (Toronto)\$80,3003 yearsLa Maison\$97,0002 yearsLACAP-Latin American Canadian Art Projects as lead organization on this collaborative\$160,0003 yearsLe Regroupement des Femmes Immigrantes Francophones as lead organization on this collaborative\$59,2003 yearsLeave Out Violence (LOVE) Ontario\$223,4003 yearsLicensed to Learn (L2L) Inc.\$51,6002 yearsMacaulay Child Development Centre\$225,0003 yearsMalvern Family Resource Centre as lead organization on this collaborative\$223,0003 yearsMaple Leaf Theatre for Social Responsibility\$193,0003 yearsMentoring Juniors Kids Organization (MJKO)\$50,2001 yearMiles Nadal Jewish Community Centre\$197,0003 yearsNagata Shachu Japanese Taiko and Music Group\$59,8003 years	John Howard Society of Ontario	\$150,000	6 months
Kids Up Front Foundation (Toronto)\$80,3003 yearsLa Maison\$97,0002 yearsLACAP-Latin American Canadian Art Projects as lead organization on this collaborative\$160,0003 yearsLe Regroupement des Femmes Immigrantes Francophones as lead organization on this collaborative\$59,2003 yearsLeave Out Violence (LOVE) Ontario\$223,4003 yearsLicensed to Learn (L2L) Inc.\$51,6002 yearsMacaulay Child Development Centre\$225,0003 yearsMalvern Family Resource Centre as lead organization on this collaborative\$223,0003 yearsMaple Leaf Theatre for Social Responsibility\$193,0003 yearsMentoring Juniors Kids Organization (MJKO)\$50,2001 yearMiles Nadal Jewish Community Centre\$197,0003 yearsNagata Shachu Japanese Taiko and Music Group\$59,8003 years	Jumblies Theatre as lead organization on this collaborative	\$36,100	1 year
La Maison \$97,000 2 years LACAP-Latin American Canadian Art Projects as lead organization on this collaborative \$160,000 3 years Le Regroupement des Femmes Immigrantes Francophones as lead organization on this collaborative \$59,200 3 years Leave Out Violence (LOVE) Ontario \$223,400 3 years Licensed to Learn (L2L) Inc. \$51,600 2 years Macaulay Child Development Centre \$225,000 3 years Malvern Family Resource Centre as lead organization on this collaborative \$223,000 3 years Maple Leaf Theatre for Social Responsibility \$193,000 3 years Mentoring Juniors Kids Organization (MJKO) \$50,200 1 year Miles Nadal Jewish Community Centre \$197,000 3 years Nagata Shachu Japanese Taiko and Music Group \$59,800 3 years	Kennedy House Youth Services Inc.	\$30,000	1 year
LACAP-Latin American Canadian Art Projects as lead organization on this collaborative \$160,000 3 years Le Regroupement des Femmes Immigrantes Francophones as lead organization on this collaborative \$59,200 3 years Leave Out Violence (LOVE) Ontario \$223,400 3 years Licensed to Learn (L2L) Inc. \$51,600 2 years Macaulay Child Development Centre \$225,000 3 years Malvern Family Resource Centre as lead organization on this collaborative \$223,000 3 years Maple Leaf Theatre for Social Responsibility \$193,000 3 years Mentoring Juniors Kids Organization (MJKO) \$50,200 1 year Miles Nadal Jewish Community Centre \$197,000 3 years Nagata Shachu Japanese Taiko and Music Group \$59,800 3 years	Kids Up Front Foundation (Toronto)	\$80,300	3 years
Lead organization on this collaborative\$160,0003 yearsLe Regroupement des Femmes Immigrantes Francophones as lead organization on this collaborative\$59,2003 yearsLeave Out Violence (LOVE) Ontario\$223,4003 yearsLicensed to Learn (L2L) Inc.\$51,6002 yearsMacaulay Child Development Centre\$225,0003 yearsMalvern Family Resource Centre as lead organization on this collaborative\$223,0003 yearsMaple Leaf Theatre for Social Responsibility\$193,0003 yearsMentoring Juniors Kids Organization (MJKO)\$50,2001 yearMiles Nadal Jewish Community Centre\$197,0003 yearsNagata Shachu Japanese Taiko and Music Group\$59,8003 years	La Maison	\$97,000	2 years
as lead organization on this collaborative Leave Out Violence (LOVE) Ontario \$223,400 3 years Licensed to Learn (L2L) Inc. \$51,600 2 years Macaulay Child Development Centre \$225,000 3 years Malvern Family Resource Centre as lead organization on this collaborative \$223,000 3 years Maple Leaf Theatre for Social Responsibility \$193,000 3 years Mentoring Juniors Kids Organization (MJKO) \$50,200 1 year Miles Nadal Jewish Community Centre \$197,000 3 years Nagata Shachu Japanese Taiko and Music Group \$59,800 3 years		\$160,000	3 years
Licensed to Learn (L2L) Inc. \$51,600 2 years Macaulay Child Development Centre \$225,000 3 years Malvern Family Resource Centre as lead organization on this collaborative \$223,000 3 years Maple Leaf Theatre for Social Responsibility \$193,000 3 years Mentoring Juniors Kids Organization (MJKO) \$50,200 1 year Miles Nadal Jewish Community Centre \$197,000 3 years Nagata Shachu Japanese Taiko and Music Group \$59,800 3 years		\$59,200	3 years
Macaulay Child Development Centre\$225,0003 yearsMalvern Family Resource Centre as lead organization on this collaborative\$223,0003 yearsMaple Leaf Theatre for Social Responsibility\$193,0003 yearsMentoring Juniors Kids Organization (MJKO)\$50,2001 yearMiles Nadal Jewish Community Centre\$197,0003 yearsNagata Shachu Japanese Taiko and Music Group\$59,8003 years	Leave Out Violence (LOVE) Ontario	\$223,400	3 years
Malvern Family Resource Centre as lead organization on this collaborative \$223,000 3 years Maple Leaf Theatre for Social Responsibility \$193,000 3 years Mentoring Juniors Kids Organization (MJKO) \$50,200 1 year Miles Nadal Jewish Community Centre \$197,000 3 years Nagata Shachu Japanese Taiko and Music Group \$59,800 3 years	Licensed to Learn (L2L) Inc.	\$51,600	2 years
organization on this collaborative Maple Leaf Theatre for Social Responsibility \$193,000 3 years Mentoring Juniors Kids Organization (MJKO) \$50,200 1 year Miles Nadal Jewish Community Centre \$197,000 3 years Nagata Shachu Japanese Taiko and Music Group \$59,800 3 years	Macaulay Child Development Centre	\$225,000	3 years
Mentoring Juniors Kids Organization (MJKO)\$50,2001 yearMiles Nadal Jewish Community Centre\$197,0003 yearsNagata Shachu Japanese Taiko and Music Group\$59,8003 years		\$223,000	3 years
Miles Nadal Jewish Community Centre \$197,000 3 years Nagata Shachu Japanese Taiko and Music Group \$59,800 3 years	Maple Leaf Theatre for Social Responsibility	\$193,000	3 years
Nagata Shachu Japanese Taiko and Music Group \$59,800 3 years	Mentoring Juniors Kids Organization (MJKO)	\$50,200	1 year
	Miles Nadal Jewish Community Centre	\$197,000	3 years
Na-Me-Res.(Native Men's Residence) \$150,000 1 year	Nagata Shachu Japanese Taiko and Music Group	\$59,800	3 years
	Na-Me-Res.(Native Men's Residence)	\$150,000	1 year

Nazareth House Inc. North York Harvest Food Bank as lead organization on this collaborative Northern Visions Independent Video and Film Association Northwood Neighbourhood Services as lead organization on this collaborative Northwood Neighbourhood Services as lead organization on this collaborative Parkdale Activity - Recreation Centre (Toronto) as lead organization on this collaborative Peggy Baker Dance Projects Parkdale Activity - Recreation Centre (Toronto) as lead organization on this collaborative Peggy Baker Dance Projects Planet in Focus Promoting Education and Community Health as lead organization on this collaborative Planet in Focus Promoting Education and Community Health as lead organization on this collaborative Regent Park Focus Youth Media Arts Centre Regent Park Focus Youth Media Arts Centre Regent Park Focus Youth Media Arts Centre Search Forough Rangers Societ Club Sanara as lead organization on this collaborative Second Harvest Seco	Organization Name	Amount	Term
Northern Visions Independent Video and Film Association Northwood Neighbourhood Services as lead organization on this collaborative Parkdale Activity - Recreation Centre (Toronto) as lead organization on this collaborative Parkdale Activity - Recreation Centre (Toronto) as lead organization on this collaborative Parkdale Activity - Recreation Centre (Toronto) as lead organization on this collaborative Paggy Baker Dance Projects \$15,000 \$225,000 \$3 years Pomotting Education and Community Health as lead organization on this collaborative Promoting Education and Community Health as lead organization on this collaborative Raging Asian Women Talko Drummers \$61,500 \$2 years Red Sky Performance Regent Park Focus Youth Media Arts Centre \$101,200 \$3 years Revue Film Society \$1125,300 \$1 year Samara as lead organization on this collaborative \$15,800 \$2 years Scarborough Rangers Soccer Club \$51,800 \$3 years Second Harvest \$147,500 \$1 year Senior Tamils' Centre of Ontario \$204,500 \$3 years SKETCH as lead organization on this collaborative \$66,700 \$1 year SKETCH as lead organization on this collaborative \$213,000 \$3 years Sciety of Sharing: Inner-City Volunteers \$34,700 \$2 years Society of Sharing: Inner-City Volunteers \$20,900 \$1 year St. Clare's \$20,900 \$3 years Street Health \$97,300 \$1 year Street Health \$14,200 \$2 years Street Health \$20,900 \$3 years Team Impact Wrestling Club \$286,200 \$3 years Team Impact Wrestling Club \$286,200 \$3 years	Nazareth House Inc.	\$26,000	6 months
Northwood Neighbourhood Services as lead organization on this collaborative Parkdale Activity - Recreation Centre (Toronto) as lead organization on this collaborative Parkdale Activity - Recreation Centre (Toronto) as lead organization on this collaborative Parkdale Activity - Recreation Centre (Toronto) as lead organization on this collaborative Peggy Baker Dance Projects Planet in Focus \$115,000 1 year Planet in Focus \$225,000 3 years Promoting Education and Community Health as lead organization on this collaborative Promoting Education and Community Health as lead organization on this collaborative Raging Asian Women Talko Drummers \$61,500 2 years Red Sky Performance \$110,000 3 years Red Sky Performance \$110,000 3 years Regent Park Focus Youth Media Arts Centre \$110,000 3 years Servue Film Society \$1125,300 1 year Samara as lead organization on this collaborative \$118,000 2 years Scarborough Rangers Soccer Club \$11,800 3 years Second Harvest \$147,500 1 year Senior Tamils' Centre of Ontario \$204,500 3 years SISTETICH as lead organization on this collaborative \$66,700 1 year SKETCH as lead organization on this collaborative \$213,000 3 years SKETCH as lead organization on this collaborative \$213,000 3 years SKETCH as lead organization on this collaborative \$213,000 3 years Society of Sharing: Inner-City Volunteers \$34,700 2 years Society of Sharing: Inner-City Volunteers \$22,900 1 year St. Clare's \$20,000 1 year St. Clare's \$20,000 1 year St. Clare's \$20,000 1 year St. Stephen's Community House \$148,200 2 years Street Health \$97,300 1 year Sunshine Centres for Seniors \$128,400 3 years Team Impact Wrestling Club The Anne Johnston Health Station 1174,200 3 years	North York Harvest Food Bank as lead organization on this collaborative	\$175,400	1 year
organization on this collaborative Parkdale Activity - Recreation Centre (Toronto) as lead organization on this collaborative Parkdale Activity - Recreation Centre (Toronto) as lead organization on this collaborative Parkdale Activity - Recreation Centre (Toronto) as lead organization on this collaborative Peggy Baker Dance Projects \$15,000 1 year Planet in Focus \$53,800 1 year Promoting Education and Community Health as lead organization on this collaborative Raging Asian Women Talko Drummers \$61,500 2 years Red Sky Performance \$15,000 6 months Regent Park Focus Youth Media Arts Centre \$101,200 3 years Revue Film Society \$125,300 1 year Seamar as lead organization on this collaborative \$155,000 2 years Scarborough Rangers Soccer Club \$51,800 3 years Second Harvest \$147,500 1 year Senior Tamils' Centre of Ontario \$204,500 3 years SKETCH as lead organization on this collaborative \$213,000 3 years SKETCH as lead organization on this collaborative \$213,000 3 years Society of Sharing: Inner-City Volunteers \$34,700 2 years Society of Sharing: Inner-City Volunteers \$20,900 1 year Sci Clare's \$20,900 1 year St. Clare's \$20,900 1 year St. Clare's \$20,900 1 year St. Stephen's Community House \$148,200 2 years Street Health \$97,300 1 year Sunshine Centres for Seniors \$128,400 3 years Team Impact Wrestling Club \$286,200 3 years	Northern Visions Independent Video and Film Association	\$15,000	1 year
lead organization on this collaborative \$225,000 3 years Parkdale Activity - Recreation Cernot (Toronto) as lead organization on this collaborative \$210,600 3 years Peggy Baker Dance Projects \$15,000 1 year Planet in Focus \$53,800 1 year Promoting Education and Community Health as lead organization on this collaborative \$225,000 3 years Raging Asian Women Taiko Drummers \$61,500 2 years Red Sky Performance \$15,000 6 months Regent Park Focus Youth Media Arts Centre \$101,200 3 years Revue Film Society \$125,300 1 year Samara as lead organization on this collaborative \$155,000 2 years Scarborough Rangers Soccer Club \$51,800 3 years Second Harvest \$147,500 1 year Senior Tamils' Centre of Ontario \$204,500 3 years Sistering - A Woman's Place \$75,000 3 years SKETCH as lead organization on this collaborative \$66,700 1 year Scoiety of Sharing: Inner-City Volunteers \$34,700 2 years Soljourn House		\$224,800	3 years
lead organization on this collaborative \$ 210,000 3 years Pegay Baker Dance Projects \$15,000 1 year Planet in Focus \$53,800 1 year Promoting Education and Community Health as lead organization on this collaborative \$225,000 3 years Raging Asian Women Talko Drummers \$61,500 2 years Red Sky Performance \$150,000 6 months Regent Park Focus Youth Media Arts Centre \$101,200 3 years Revue Film Society \$125,300 1 year Samara as lead organization on this collaborative \$155,000 2 years Scarborough Rangers Soccer Club \$51,800 3 years Second Harvest \$147,500 1 year Senior Tamils' Centre of Ontario \$204,500 3 years Sketzer A Woman's Place \$75,000 3 years SKETCH as lead organization on this collaborative \$66,700 1 year Sketzer A slead organization on this collaborative \$213,000 3 years Society of Sharing: Inner-City Volunteers \$34,700 2 years Solipupper Theatre Company \$75,000		\$225,000	3 years
Planet in Focus \$53,800 1 year Promoting Education and Community Health as lead organization on this collaborative Raging Asian Women Taiko Drummers \$61,500 2 years Red Sky Performance \$15,000 6 months Regent Park Focus Youth Media Arts Centre \$101,200 3 years Revue Film Society \$125,300 1 year Samara as lead organization on this collaborative \$155,000 2 years Scarborough Rangers Soccer Club \$51,800 3 years Second Harvest \$147,500 1 year Senior Tamils' Centre of Ontario \$204,500 3 years Sistering - A Woman's Place \$75,000 3 years SKETCH as lead organization on this collaborative \$66,700 1 year SKETCH as lead organization on this collaborative \$66,700 1 year SKETCH as lead organization on this collaborative \$213,000 3 years Society of Sharing: Inner-City Volunteers \$34,700 2 years Solupepper Theatre Company \$75,000 1 year St. Clare's \$20,900 1 year St. Clare's \$20,900 1 year St. Stephen's Community House \$148,200 2 years Street Health \$97,300 1 year Sunshine Centres for Seniors \$128,400 3 years Team Impact Wrestling Club \$286,200 3 years The Anne Johnston Health Station \$174,200 3 years		\$210,600	3 years
Promoting Education and Community Health as lead organization on this collaborative Raging Asian Women Taiko Drummers Red Sky Performance \$15,000 \$15,000 \$10,00	Peggy Baker Dance Projects	\$15,000	1 year
lead organization on this collaborative\$225,0003 yearsRaging Asian Women Taiko Drummers\$61,5002 yearsRed Sky Performance\$15,0006 monthsRegent Park Focus Youth Media Arts Centre\$101,2003 yearsRevue Film Society\$125,3001 yearSamara as lead organization on this collaborative\$155,0002 yearsScarborough Rangers Soccer Club\$51,8003 yearsSecond Harvest\$147,5001 yearSenior Tamils' Centre of Ontario\$204,5003 yearsSistering - A Woman's Place\$75,0003 yearsSKETCH as lead organization on this collaborative\$66,7001 yearSKETCH as lead organization on this collaborative\$213,0003 yearsSociety of Sharing: Inner-City Volunteers\$34,7002 yearsSojourn House\$27,9001 yearSt. Clare's\$20,9001 yearSt. Clare's\$20,9001 yearSt. Stephen's Community House\$148,2002 yearsStreet Health\$97,3001 yearSunshine Centres for Seniors\$128,4003 yearsTeam Impact Wrestling Club\$286,2003 yearsThe Anne Johnston Health Station\$174,2003 yearsThe Base\$71,4001 year	Planet in Focus	\$53,800	1 year
Red Sky Performance \$15,000 6 months Regent Park Focus Youth Media Arts Centre \$101,200 3 years Revue Film Society \$125,300 1 year Samara as lead organization on this collaborative \$155,000 2 years Scarborough Rangers Soccer Club \$51,800 3 years Second Harvest \$147,500 1 year Senior Tamils' Centre of Ontario \$204,500 3 years Sistering - A Woman's Place \$75,000 3 years SKETCH as lead organization on this collaborative \$66,700 1 year SKETCH as lead organization on this collaborative \$34,700 2 years Society of Sharing: Inner-City Volunteers \$34,700 2 years Sojourn House \$27,900 1 year St. Clare's \$20,900 1 year St. Stephen's Community House \$148,200 2 years Street Health \$97,300 1 year Sunshine Centres for Seniors \$128,400 3 years Team Impact Wrestling Club \$286,200 3 years The Anne Johnston Health Station \$		\$225,000	3 years
Regent Park Focus Youth Media Arts Centre\$101,2003 yearsRevue Film Society\$125,3001 yearSamara as lead organization on this collaborative\$155,0002 yearsScarborough Rangers Soccer Club\$51,8003 yearsSecond Harvest\$147,5001 yearSenior Tamils' Centre of Ontario\$204,5003 yearsSistering - A Woman's Place\$75,0003 yearsSKETCH as lead organization on this collaborative\$66,7001 yearSKETCH as lead organization on this collaborative\$213,0003 yearsSociety of Sharing: Inner-City Volunteers\$34,7002 yearsSojourn House\$27,9001 yearSt. Clare's\$20,9901 yearSt. Clare's\$20,9901 yearSt. Stephen's Community House\$148,2002 yearsStreet Health\$97,3001 yearSunshine Centres for Seniors\$128,4003 yearsTeam Impact Wrestling Club\$286,2003 yearsThe Anne Johnston Health Station\$174,2003 yearsThe Base\$71,4001 year	Raging Asian Women Taiko Drummers	\$61,500	2 years
Revue Film Society \$125,300 1 year Samara as lead organization on this collaborative \$155,000 2 years Scarborough Rangers Soccer Club \$51,800 3 years Second Harvest \$147,500 1 year Senior Tamils' Centre of Ontario \$204,500 3 years Sistering - A Woman's Place \$75,000 3 years SKETCH as lead organization on this collaborative \$66,700 1 year SKETCH as lead organization on this collaborative \$213,000 3 years Society of Sharing: Inner-City Volunteers \$34,700 2 years Sojourn House \$27,900 1 year Soulpepper Theatre Company \$75,000 1 year St. Clare's \$20,900 1 year St. Stephen's Community House \$148,200 2 years Street Health \$97,300 1 year Sunshine Centres for Seniors \$128,400 3 years Team Impact Wrestling Club \$286,200 3 years The Anne Johnston Health Station \$174,200 3 years The Base \$71,400 1 year	Red Sky Performance	\$15,000	6 months
Samara as lead organization on this collaborative \$155,000 2 years Scarborough Rangers Soccer Club \$51,800 3 years Second Harvest \$147,500 1 year Senior Tamils' Centre of Ontario \$204,500 3 years Sistering - A Woman's Place \$75,000 3 years SKETCH as lead organization on this collaborative \$66,700 1 year SKETCH as lead organization on this collaborative \$213,000 3 years Society of Sharing: Inner-City Volunteers \$34,700 2 years Sojourn House \$27,900 1 year Soulpepper Theatre Company \$75,000 1 year St. Clare's \$20,900 1 year St. Stephen's Community House \$148,200 2 years Street Health \$97,300 1 year Sunshine Centres for Seniors \$128,400 3 years Team Impact Wrestling Club \$286,200 3 years The Anne Johnston Health Station \$174,200 3 years The Base \$71,400 1 year	Regent Park Focus Youth Media Arts Centre	\$101,200	3 years
Scarborough Rangers Soccer Club\$51,8003 yearsSecond Harvest\$147,5001 yearSenior Tamils' Centre of Ontario\$204,5003 yearsSistering - A Woman's Place\$75,0003 yearsSKETCH as lead organization on this collaborative\$66,7001 yearSKETCH as lead organization on this collaborative\$213,0003 yearsSociety of Sharing: Inner-City Volunteers\$34,7002 yearsSojourn House\$27,9001 yearSt. Clare's\$20,9001 yearSt. Stephen's Community House\$148,2002 yearsStreet Health\$97,3001 yearSunshine Centres for Seniors\$128,4003 yearsTeam Impact Wrestling Club\$286,2003 yearsThe Anne Johnston Health Station\$174,2003 yearsThe Base\$71,4001 year	Revue Film Society	\$125,300	1 year
Second Harvest\$147,5001 yearSenior Tamils' Centre of Ontario\$204,5003 yearsSistering - A Woman's Place\$75,0003 yearsSKETCH as lead organization on this collaborative\$66,7001 yearSKETCH as lead organization on this collaborative\$213,0003 yearsSociety of Sharing: Inner-City Volunteers\$34,7002 yearsSojourn House\$27,9001 yearSoulpepper Theatre Company\$75,0001 yearSt. Clare's\$20,9001 yearSt. Stephen's Community House\$148,2002 yearsStreet Health\$97,3001 yearSunshine Centres for Seniors\$128,4003 yearsTeam Impact Wrestling Club\$286,2003 yearsThe Anne Johnston Health Station\$174,2003 yearsThe Base\$71,4001 year	Samara as lead organization on this collaborative	\$155,000	2 years
Senior Tamils' Centre of Ontario \$204,500 3 years Sistering - A Woman's Place \$75,000 3 years SKETCH as lead organization on this collaborative \$66,700 1 year SKETCH as lead organization on this collaborative \$213,000 3 years Society of Sharing: Inner-City Volunteers \$34,700 2 years Sojourn House \$27,900 1 year Soulpepper Theatre Company \$75,000 1 year St. Clare's \$20,900 1 year St. Stephen's Community House \$148,200 2 years Street Health \$97,300 1 year Sunshine Centres for Seniors \$128,400 3 years Team Impact Wrestling Club \$286,200 3 years The Anne Johnston Health Station \$174,200 3 years The Base \$71,400 1 year	Scarborough Rangers Soccer Club	\$51,800	3 years
Sistering - A Woman's Place \$75,000 3 years SKETCH as lead organization on this collaborative \$66,700 1 year SKETCH as lead organization on this collaborative \$213,000 3 years Society of Sharing: Inner-City Volunteers \$34,700 2 years Sojourn House \$27,900 1 year Soulpepper Theatre Company \$75,000 1 year St. Clare's \$20,900 1 year St. Stephen's Community House \$148,200 2 years Street Health \$97,300 1 year Sunshine Centres for Seniors \$128,400 3 years Team Impact Wrestling Club \$286,200 3 years The Anne Johnston Health Station \$174,200 3 years The Base \$71,400 1 year	Second Harvest	\$147,500	1 year
SKETCH as lead organization on this collaborative \$66,700 1 year SKETCH as lead organization on this collaborative \$213,000 3 years Society of Sharing: Inner-City Volunteers \$34,700 2 years Sojourn House \$27,900 1 year Soulpepper Theatre Company \$75,000 1 year St. Clare's \$20,900 1 year St. Stephen's Community House \$148,200 2 years Street Health \$97,300 1 year Sunshine Centres for Seniors \$128,400 3 years Team Impact Wrestling Club \$286,200 3 years The Anne Johnston Health Station \$174,200 3 years The Base \$71,400 1 year	Senior Tamils' Centre of Ontario	\$204,500	3 years
SKETCH as lead organization on this collaborative \$213,000 3 years Society of Sharing: Inner-City Volunteers \$34,700 2 years Sojourn House \$27,900 1 year Soulpepper Theatre Company \$75,000 1 year St. Clare's \$20,900 1 year St. Stephen's Community House \$148,200 2 years Street Health \$97,300 1 year Sunshine Centres for Seniors \$128,400 3 years Team Impact Wrestling Club \$286,200 3 years The Anne Johnston Health Station \$174,200 3 years The Base \$71,400 1 year	Sistering - A Woman's Place	\$75,000	3 years
Society of Sharing: Inner-City Volunteers \$34,700 2 years Sojourn House \$27,900 1 year Soulpepper Theatre Company \$75,000 1 year St. Clare's \$20,900 1 year St. Stephen's Community House \$148,200 2 years Street Health \$97,300 1 year Sunshine Centres for Seniors \$128,400 3 years Team Impact Wrestling Club \$286,200 3 years The Anne Johnston Health Station \$174,200 3 years The Base \$71,400 1 year	SKETCH as lead organization on this collaborative	\$66,700	1 year
Sojourn House \$27,900 1 year Soulpepper Theatre Company \$75,000 1 year St. Clare's \$20,900 1 year St. Stephen's Community House \$148,200 2 years Street Health \$97,300 1 year Sunshine Centres for Seniors \$128,400 3 years Team Impact Wrestling Club \$286,200 3 years The Anne Johnston Health Station \$174,200 3 years The Base \$71,400 1 year	SKETCH as lead organization on this collaborative	\$213,000	3 years
Soulpepper Theatre Company \$75,000 1 year St. Clare's \$20,900 1 year St. Stephen's Community House \$148,200 2 years Street Health \$97,300 1 year Sunshine Centres for Seniors \$128,400 3 years Team Impact Wrestling Club \$286,200 3 years The Anne Johnston Health Station \$174,200 3 years The Base \$71,400 1 year	Society of Sharing: Inner-City Volunteers	\$34,700	2 years
St. Clare's\$20,9001 yearSt. Stephen's Community House\$148,2002 yearsStreet Health\$97,3001 yearSunshine Centres for Seniors\$128,4003 yearsTeam Impact Wrestling Club\$286,2003 yearsThe Anne Johnston Health Station\$174,2003 yearsThe Base\$71,4001 year	Sojourn House	\$27,900	1 year
St. Stephen's Community House \$148,200 2 years Street Health \$97,300 1 year Sunshine Centres for Seniors \$128,400 3 years Team Impact Wrestling Club \$286,200 3 years The Anne Johnston Health Station \$174,200 3 years The Base \$71,400 1 year	Soulpepper Theatre Company	\$75,000	1 year
Street Health\$97,3001 yearSunshine Centres for Seniors\$128,4003 yearsTeam Impact Wrestling Club\$286,2003 yearsThe Anne Johnston Health Station\$174,2003 yearsThe Base\$71,4001 year	St. Clare's	\$20,900	1 year
Sunshine Centres for Seniors \$128,400 3 years Team Impact Wrestling Club \$286,200 3 years The Anne Johnston Health Station \$174,200 3 years The Base \$71,400 1 year	St. Stephen's Community House	\$148,200	2 years
Team Impact Wrestling Club \$286,200 3 years The Anne Johnston Health Station \$174,200 3 years The Base \$71,400 1 year	Street Health	\$97,300	1 year
The Anne Johnston Health Station \$174,200 3 years The Base \$71,400 1 year	Sunshine Centres for Seniors	\$128,400	3 years
The Base \$71,400 1 year	Team Impact Wrestling Club	\$286,200	3 years
	The Anne Johnston Health Station	\$174,200	3 years
The Concerned Kids Charity of Toronto \$167,900 3 years	The Base	\$71,400	1 year
	The Concerned Kids Charity of Toronto	\$167,900	3 years

Organization Name	Amount	Term
The George Hull Centre for Children and Families	\$70,300	6 months
The George S. Syme Seniors' Centre of York	\$15,000	6 months
The Laneway Project	\$26,700	1 year
The Royal Agricultural Winter Fair Association	\$175,000	3 years
The Scarborough Access Centre - A Violence Against Women Project	\$13,700	6 months
Toronto Animated Image Society	\$98,500	3 years
Toronto Book and Magazine Fair o/a The Word On The Street	\$62,800	1 year
Toronto Community & Culture Centre	\$73,000	1 year
Toronto Council Fire Native Cultural Centre	\$36,400	6 months
Toronto Green Community as lead organization on this collaborative	\$209,200	3 years
Toronto Inner-City Rugby Football Association Inc. as lead organization on this collaborative	\$246,600	3 years
Toronto International Film Festival Inc.	\$134,000	2 years
Toronto Photographers Workshop	\$147,000	1 year
Toronto Reel Asian International Film Festival	\$132,900	3 years
Toronto Sailing & Canoe Club (TSCC)	\$122,400	1 year
Trinity-St Paul's Centre for Faith, Justice and the Arts	\$39,400	1 year
Tropicana Community Services	\$149,900	9 months
Tropicana Community Services as lead organization on this collaborative	\$173,400	3 years
Up With Women	\$25,000	1 year
Upfront Theatre Foundation	\$49,200	1 year
UrbanArts	\$216,000	3 years
Variety Village	\$137,700	1 year
Vision Africana 2000	\$75,000	2 years
Wellspring Cancer Support Foundation	\$52,000	1 year
Weston King Neighbourhood Centre (WKNC) as lead organization on this collaborative	\$200,200	1 year
Whippersnapper Gallery	\$152,000	3 years
Working Skills Centre	\$149,600	1 year
York Jets Soccer Club Inc.	\$59,600	3 years
Youth Assisting Youth	\$148,400	2 years
Total	\$14,855,400	
Total Grants	123	•••••

WATERLOO, WELLINGTON, DUFFERIN

Organization Name	Amount	Term
10 Carden Shared Space Inc.	\$47,500	1 year
Bereaved Families Of Ontario - Midwestern Region	\$51,800	2 years
Big Brothers Big Sisters of Guelph	\$64,900	2 years
Brain Injury Association Waterloo-Wellington	\$69,600	1 year
Cambridge Roadrunners	\$59,400	3 years
Capacity Canada	\$187,500	30 months
Community CarShare	\$146,200	2 years
Community of Hearts	\$152,900	3 years
Community Support Connections - Meals on Wheels and More	\$150,000	1 year
Credit Valley Conservation Foundation as lead organization on this collaborative	\$136,500	1 year
Diyode Makers Club	\$15,000	1 year
East Wellington Community Services	\$129,900	2 years
Ed Video Inc	\$42,200	1 year
Grand River Conservation Foundation as lead organization on this collaborative	\$205,400	4 years
Guelph Community Health Centre as lead organization on this collaborative	\$267,300	3 years
Guelph Community Health Centre as lead organization on this collaborative	\$219,000	3 years
Habitat for Humanity Wellington Dufferin Guelph	\$211,400	3 years
Harriston Minto Agricultural Society	\$5,100	1 year
Hungarian Canadian Club of Waterloo-Wellington	\$46,200	1 year
Innovation Guelph	\$225,000	3 years
Kitchener Downtown Community Health Centre as lead organization on this collaborative	\$225,000	3 years
Kitchener-Waterloo Counselling Services Incorporated	\$149,800	2 years
Kitchener-Waterloo Extend-A-Family Association	\$199,700	3 years
K-W Badminton Club Inc.	\$26,700	1 year
Langs Farm Village Association as lead organization on this collaborative	\$100,400	1 year
Macdonald Stewart Art Centre	\$150,000	1 year
Mennonite Coalition for Refugee Support	\$30,000	1 year
Open Ears Festival of Music & Sound as lead organization on this collaborative	\$65,000	1 year

WATERLOO, WELLINGTON, DUFFERIN

Total Grants	41	
Total	\$4,755,000	
Woolwich Recreational Facilities Foundation	\$150,000	1 year
Woolwich Community Services	\$150,000	6 months
Wellesley and District Lions Club	\$150,000	1 year
Waterloo Tennis Club	\$64,600	1 year
Volunteer Action Centre of Kitchener-Waterloo and Area Inc.	\$54,500	1 year
Township of Wellington North as lead organization on this collaborative	\$66,300	2 years
The Synod of the Diocese of Niagara as lead organization on this collaborative	\$88,200	1 year
The Orangeville Curling Club	\$115,600	1 year
Social Planning Council of Cambridge & North Dumfries as lead organization on this collaborative	\$195,100	3 years
Social Planning Council of Cambridge & North Dumfries	\$112,000	2 years
Saugeen Community Radio Inc.	\$23,200	2 years
Rare Charitable Research Reserve	\$83,300	1 year
Orangeville Blues and Jazz Festival	\$122,800	3 years
Organization Name	Amount	Term

PROVINCE-WIDE GRANTS

Organization Name	Amount	Term
ArtBridges/ToileDesArt - Tides Canada Initiatives Society	\$279,400	3 years
Arts Inter-Media Canada/Dance Collection Danse	\$381,000	3 years
Assaulted Women's Helpline	\$65,000	1 year
Association of Ontario Health Centres	\$749,100	3 years
Autism Society Ontario as lead organization on this collaborative	\$390,000	2 years
CanadaHelps / CanaDon	\$413,300	3 years
Canadian Centre for Ethics in Sport	\$478,700	2 years
Canadian Sport Film Festival	\$129,600	2 years
CARFAC Ontario as lead organization on this collaborative	\$57,300	1 year
Carousel Players as lead organization on this collaborative	\$85,600	2 years
CCI-Ontario Presenting Network	\$200,200	2 years
Centre for Equality Rights in Accommodation in Ontario	\$172,600	2 years
CIVIX	\$200,000	4 years
Community Forward Fund Assistance Corp. / La Société de gestion du Fonds de progrès communautaire	\$356,600	2 years
Community Living Ontario	\$372,400	3 years
Community Sport Councils Ontario	\$321,100	3 years
Cornerstone Standards Council	\$118,900	2 years
Dancer Transition Resource Centre as lead organization on this collaborative	\$250,300	3 years
Dreamwalker Dance Company	\$205,900	2 years
Environmental Health Institute of Canada as lead organization on this collaborative	\$326,700	3 years
Evergreen as lead organization on this collaborative	\$150,000	2 years
Federation of Ontario Naturalists	\$199,100	2 years
FIXT POINT Arts and Media	\$300,500	3 years
Forests Ontario as lead organization on this collaborative	\$238,300	2 years
Frontenac Arch Biosphere Network as lead organization on this collaborative	\$260,200	2 years
Heart and Stroke Foundation of Canada	\$206,400	2 years
Invasive Species Centre as lead organization on this collaborative	\$339,200	2 years
Journalists for Human Rights as lead organization on this collaborative	\$750,000	3 years
Kaeja d'Dance	\$282,100	3 years
Le Centre ontarien de prévention des agressions	\$77,600	1 year
Liaison of Independent Filmmakers of Toronto	\$100,000	3 years
Luke's Place Support & Resource Centre for Women & Children as lead organization on this collaborative	\$395,500	2 years

PROVINCE-WIDE GRANTS

Organization Name	Amount	Term
Moose Cree First Nation	\$202,200	2 years
National Arts Centre as lead organization on this collaborative	\$60,700	1 year
Ontario Crafts Council	\$151,100	2 years
Ontario Network of Employment Skills Training Projects as lead organization on this collaborative	\$300,800	18 months
Ontario Table Tennis Association	\$255,100	3 years
Ontario Women's Health Network	\$211,100	2 years
OSGA 55+ Games	\$130,000	2 years
ParticipACTION as lead organization on this collaborative	\$715,000	3 years
Pat The Dog Playwright Centre	\$235,400	3 years
Pathways to Education Canada	\$510,600	5 years
Physical & Health Education Canada	\$228,600	1 year
Pillar Nonprofit Network as lead organization on this collaborative	\$750,000	3 years
Project Neutral - Tides Canada Initiatives Society	\$222,800	3 years
Prosper Canada as lead organization on this collaborative	\$747,000	3 years
Raising the Roof/Chez Toit as lead organization on this collaborative	\$256,200	3 years
Regroupement des parents et amis des enfants sourds et malentendants franco-ontariens	\$45,000	1 year
Regroupement étudiant franco-ontarien (RÉFO)	\$30,500	1 year
Réseau de développement économique et d'employabilité de l'Ontario (RDÉE Ontario) as lead organization on this collaborative	\$217,500	2 years
Royal Botanical Gardens as lead organization on this collaborative	\$395,500	3 years
Royal Life Saving Society Canada, Ontario Branch	\$560,000	3 years
Skate Ontario	\$318,600	2 years
Sport for Life Society	\$414,900	2 years
Stratford Shakespearean Festival of Canada as lead organization on this collaborative	\$134,100	2 years
Sustain Ontario - The Alliance for Healthy Food and Farming	\$371,800	2 years
Tangled Art + Disability (formerly Abilities Arts Festival)	\$340,000	3 years
The National Youth Orchestra of Canada	\$75,000	3 years
The Natural Step (Canada) Inc. as lead organization on this collaborative	\$361,000	2 years
The Ontario Historical Society	\$175,800	1 year
The Ottawa Inuit Children's Centre	\$24,000	2 years
Théâtre Action as lead organization on this collaborative	\$61,000	1 year
Toronto Environmental Alliance as lead organization on this collaborative	\$118,500	1 year
Toronto Organizing Committee for the 2015 Pan American and Parapan American Games	\$1,250,000	2 years
<u>`</u>		

PROVINCE-WIDE GRANTS

Total Grants	71	
Total	\$21,071,900	
Workman Arts Project of Ontario	\$258,400	2 years
WoodGreen Community Services as lead organization on this collaborative	\$386,300	2 years
Wildlands League	\$214,100	2 years
White Water Gallery as lead organization on this collaborative	\$120,000	2 years
Voilà Community Help	\$121,600	2 years
Fransportation Options Association of Ontario as lead organization on this collaborative	\$249,100	2 years
Frans Canada Trail Foundation as lead organization on this collaborative	\$1,000,000	3 years
Organization Name	Amount	Term

YOUTH OPPORTUNITIES FUND*

Organization Name	Amount	Term
Strategic Collaborations		
CEREFRAC	\$140,000	2 years
Community Living York South	\$335,100	3 years
East Scarborough Storefront-Tides Canada Initiatives Society	\$670,000	3 years
Planned Parenthood Toronto	\$849,100	4 years
Total	\$1,994,200	•
Total Grants	4	
Grassroots Innovation		
Bad Subject c/o Leave Out Violence (LOVE) Ontario	\$100,700	2 years
Driven Accelerator Group c/o Access Alliance Multicultural Health and Community Services	\$140,000	2 years
Durham Region Writing Rainbow c/o The AIDS Committee of Durham Region	\$32,000	1 year
F.E.A.T. for Children c/o Franklin Horner Community Centre	\$129,900	3 years
IMPACT n' Communities c/o Operation Springboard	\$300,000	3 years
Lifted by Purpose c/o SKETCH	\$70,800	2 years
Naadmaagit Ki Group c/o For Youth Initiative	\$263,600	4 years
North BurLINKton Community Group c/o Community Development Halton	\$181,700	3 years
Persevere Until Success Happens (P.U.S.H.) c/o Unison Health and Community Services	\$171,100	3 years
S.W.A.G. Youth Mentorship Program c/o African Community Services of Peel	\$100,300	2 years
Steeles L'Amoreaux Youth Empowerment (S.L.Y.E.) c/o Youthlink	\$300,000	3 years
Success Beyond Limits	\$210,000	3 years
The Next Edition c/o Youth Action Network	\$150,800	2 years
The Power to Be International c/o Pueblito Canada	\$71,900	2 years
Total	\$2,222,800	
Total Grants	14	•••••

Organization Name		Amount	Term
apacity Building and Evaluation	n Framework		
or Youth Initiative		\$275,000	18 months
he Students Commission of Canada	-	\$25,000	18 months
	Total	\$300,000	
	Total Grants	2	

^{*} The Foundation administers the Youth Opportunities Fund on behalf of the Government of Ontario. The YOF provides grants and capacity building supports to grassroots, youth-led initiatives and community-based organizations in the Greater Toronto Area that serve youth who are facing multiple barriers to economic and social wellbeing.

PARTNERS IN SERVING ONTARIO

Ontario Trillium Foundation Board of Directors

Board members serving in 2014-2015

	Date Appointed	Term Expires
Dev Sainani, Chair	08.06.09	AGM 2015
Janet Yale, Vice-Chair	04.05.11	AGM 2017
Frank Passaro, Treasurer	04.05.11	AGM 2017
Denise Amyot	05.12.14	AGM 2017
Nicholas Chambers	04.05.11	AGM 2017
Brian Collins	15.06.10	AGM 2015
Tim Jackson	16.12.13	AGM 2016
Amos Key Jr.	15.06.10	AGM 2017
Ruby Lam	28.07.10	AGM 2015
Reynolds Mastin	02.03.14	AGM 2016
Ernest McNee	01.02.13	AGM 2015
Earl Miller	15.06.10	AGM 2015
Barbara Murck	08.09.09	AGM 2015
Emily Ng	15.09.10	AGM 2016
Pierre Pagé	08.06.09	AGM 2015
Claudette Paquin	25.09.13	AGM 2016
Lucille Roch	15.06.10	AGM 2016
Andrea Wood	08.09.14	AGM 2017

Ontario Trillium Foundation 62 Annual Report 2014-2015

ONTARIO TRILLIUM FOUNDATION GRANT REVIEW TEAMS

Volunteers serving the Foundation in 2014-2015

NORTHWESTERN	Term began	Term expires
Keith Nymark, Chair	05.28.2008	05.27.2017
Gordon Armstrong*	08.12.2009	08.11.2015
Lesley Bell	12.05.2012	12.04.2016
Angela Bishop	02.01.2013	01.31.2016
Rita Demetzer	08.12.2008	11.19.2017
Linda Hamilton	12.10.2008	02.07.2015
Becky Holden	09.08.2014	09.07.2017
Jason Hughes	05.28.2008	06.01.2016
Betty Lee-Lawrence	05.27.2009	05.26.2015
Roopa Rakshit	01.29.2014	01.28.2017
Alice Sasines	10.03.2012	10.02.2015
Miriam Wall	05.28.2008	05.27.2017
* Resigned May 2014		

ALGOMA, COCHRANE, MANITOULIN, SUDBURY	Term began	Term expires	
Sally Hagman, Chair	07.08.2010	07.07.2015	
Angela Becks	04.11.2006	10.16.2015	
Janet Castellan	10.09.2013	10.08.2016	
Lisa Corbiere-Addison	06.11.2008	12.09.2017	
Marc Dupuis	12.03.2008	12.02.2016	
Michael Erskine	05.28.2008	05.27.2017	
Suzanne Farrell*	08.01.2012	07.31.2015	
Julie Gagnon-Lever	05.04.2011	05.03.2014	
Suzette Gauthier	05.04.2011	05.03.2017	
Bob Giroux	06.28.2006	10.16.2015	
Ron Leduc	12.08.2010	12.07.2016	
Paul Marleau	12.04.2013	12.03.2016	
Francis Mishibinijima**	05.04.2011	08.12.2017	
Tina Montgomery	08.07.2013	08.06.2016	
Niilo Saari	08.12.2008	11.19.2017	
Sergio Saccucci	07.15.2005	06.01.2016	
Romana Siegel	06.13.2012	06.12.2015	
Connie Witty	04.28.2010	04.27.2015	

^{*} Resigned February 2015 ** Resigned February 2015

MUSKOKA, NIPISSING, PARRY SOUND, TIMISKAMING	Term began	Term expires
Sue Morris, Chair	11.06.2013	11.05.2016
Lori Venasse, Past Chair	08.29.2012	08.28.2015
Elaine Beatty	05.27.2009	05.26.2014
Jean Beckett	05.28.2008	06.01.2014
CarolAnn Di Bartolomeo	12.05.2012	12.04.2016
Katharine England	05.16.2012	05.15.2015
Stacie Fiddler	06.13.2012	06.12.2015
Andrea Johnston	11.20.2013	11.19.2016
Barbara Laplante	11.29.2010	11.28.2016
Bonnie Sackrider	09.12.2012	09.11.2015
Jennifer Schnier	10.01.2008	01.18.2016

CHAMPLAIN	Term began	Term expires
Ruth MacKenzie, Chair	04.09.2014	04.08.2017
Sandra Lalonde, Past Chair	08.01.2006	10.02.2015
Pierre Caron	02.01.2013	01.31.2016
Sherrell Franklin	11.03.2010	11.02.2016
Paulette Hébert	08.12.2008	11.25.2017
Guy Jamieson	10.01.2008	09.30.2016
Seniha Khan	04.02.2014	04.01.2017
Raymond Lacroix	05.04.2011	05.03.2014
Diane McKinnon	02.01.2013	01.31.2016
BenoitParé	08.12.2008	11.19.2017
James Puddicombe	04.30.2014	04.29.2017
Colleen Sauriol	08.24.2006	10.30.2015
Denise St.Laurent	09.15.2010	09.14.2016
Stuart Sykes	09.08.2014	09.07.2017
Chikwa Zahinda	02.11.2009	01.18.2015

QUINTE, KINGSTON, RIDEAU	Term began	Term expires
Louise Heslop, Chair	05.04.2011	05.03.2017
Elizabeth Heately, Past Chair	01.27.2010	01.26.2016
Hali Adair	02.12.2014	02.11.2017
John Blake	10.23.2013	10.22.2016
Diane Burns	03.22.2012	03.21.2015
Don DeGenova	05.17.2011	05.16.2017
Deanna Dulmage	09.12.2012	09.11.2015
Jacqueline Franklin	10.08.2008	09.30.2016
Sherri Marcotte	04.02.2014	04.01.2017
Gordon Munroe	08.12.2008	08.11.2014
Colleen O'Reilly	01.29.2014	01.28.2017
Bonnie Pelletier	12.17.2013	12.16.2016
James Roulston	09.12.2012	09.11.2015
Sandra Sidsworth	09.03.2008	09.28.2014
Wanda Slawinski	12.10.2008	12.09.2016
Natalie Wood	05.04.2011	05.03.2017

Term began	Term expire
02.04.2009	03.31.2018
12.19.2008	03.31.2018
05.16.2007	05.15.2016
05.17.2011	05.16.2014
11.14.2012	11.13.2016
08.15.2012	08.14.2015
12.10.2008	12.09.2016
05.02.2012	05.01.2015
12.19.2008	02.28.2015
02.20.2013	02.19.2016
05.04.2011	05.03.2017
	02.04.2009 12.19.2008 05.16.2007 05.17.2011 11.14.2012 08.15.2012 12.10.2008 05.02.2012 12.19.2008 02.20.2013

^{*} Resigned September 2014

WATERLOO, WELLINGTON, DUFFERIN	Term began	Term expires
Crista Renner, Chair	02.04.2009	04.05.2017
Burton Aitchison Lucie Allard	06.26.2013 08.12.2008	06.25.2016 08.11.2014
Gebrehiwot Berihun	05.17.2011	05.16.2017
Mandy Dennison	05.04.2011	05.03.2017
Molly Kriksic	10.20.2010	10.19.2016
Sylvia Lauterbach	12.08.2010	12.07.2016
Susan Leuty	12.08.2010	06.25.2016
Robert Maier	04.09.2014	08.04.2017
David Murray	06.19.2013	06.18.2016
Winston Uytenbogaart	12.10.2008	12.09.2016
Logan Walsh	02.12.2014	02.11.2017
Ruby Weber	05.04.2011	05.03.2017
HAMILTON	Term began	Term expires
Patrica Wright, Chair	05.03.2006	10.16.2015
Neil Del Bel Belluz	06.26.2013	06.25.2016
Terry Frank Miosi	05.04.2011	05.03.2017
Lionel Kevin Joyner	09.25.2013	09.24.2016
Nancy McKibbin-Gray	05.17.2011	05.16.2017
Marco Oddi	04.09.2014	04.09.2017
Nadia Rizzuto	04.30.2014	04.29.2017
Arthur Samson	08.28.2013	08.27.2016
Bonnie Tolton	08.12.2009	03.31.2018
NIAGARA	Term began	Term expires
Susan Erskine, Chair	06.22.2011	09.16.2017
Anne Atkinson	11.20.2013	11.19.2016
Kenneth Burden	05.17.2011	05.16.2017
Claude Dallaire	01.27.2010	01.26.2015
Harvie Hagerty	11.15.2006	01.08.2016
Yvonne Hopkins	09.06.2006	10.30.2015
Ellis Katsof	12.19.2008	01.24.2015
Livia Martin	11.29.2010	01.08.2016
Susan Morin	04.18.2011	04.17.2017
Fred Steeve	06.12.2013	06.11.2016
John Storm	10.01.2008	09.30.2016
William Williams	12.03.2014	12.02.2017

Dwayne Kechego

Ross MacDonald

Sharon O'Leary

Robert McFarland

GREY, BRUCE, HURON, PERTH	Term began	Term expires
Rena Spevack, Chair	05.04.2011	05.03.2017
Donna Atkinson	01.29.2014	01.28.2017
Donald Butland	06.13.2012	06.12.2015
Roger Cosgrove	02.09.2011	02.08.2016
Bertha Jean Scott	06.17.2009	06.16.2014
Janice McEachnie	06.20.2012	06.19.2015
Harriet Mitchell	10.03.2012	10.02.2015
James Murray	05.16.2012	05.15.2015
Mike Myatt	03.22.2012	03.21.2015
Nancy Primak	02.20.2013	02.19.2016
Allan Simpson	06.13.2012	06.12.2015
Richard Smelski	04.11.2007	06.01.2016
Marnie Speck	02.26.2014	02.25.2017
ESSEX, KENT, LAMBTON	Term began	Term expires
Riccardo Vennettilli, Chair	10.20.2010	10.19.2016
Maurice Janisse, Past Chair	12.08.2010	01.22.2016
Daniel Allen	09.08.2014	09.07.2017
Elaine Babcock	02.01.2013	01.31.2016
Rita Chappell-Arsenault	04.02.2014	01.04.2017
Jordan Dennis*	03.07.2007	09.17.2016
Kenneth Eyre	05.24.2011	05.23.2014
Harold Gillies	09.12.2012	09.11.2015
Patricia Peters	02.20.2013	02.19.2016
James Stein	09.15.2010	09.14.2015
David Wright	05.04.2011	05.03.2014
* Resigned January 2015		
THAMES VALLEY	Term began	Term expires
Steven Trujillo, Chair	05.01.2013	04.30.2016
Ann Lapchinski, Past Chair	08.24.2006	01.08.2016
Deborah Armstrong	12.19.2008	03.05.2017
Diane Dubois	08.07.2013	08.06.2016
Brian George	06.30.2006	10.16.2015
Amy Gibbons	10.18.2012	10.17.2015
Bill Green	12.05.2012	12.04.2015

08.12.2009

12.05.2012

10.18.2012

02.04.2009

03.24.2018

12.04.2015

10.17.2015

02.03.2015

HALTON-PEEL	Term began	Term expires
Gayle Wadden, Chair	18.04.2007	01.06.2016
Atul Ahuja	09.08.2014	09.07.2017
Gladstone Allison	03.07.2007	06.01.2016
Margherita Bialy	04.09.2014	04.08.2017
Kari Cuss*	12.11.2013	12.11.2016
A.Alex Dhanjal	02.14.2014	02.14.2017
Mark Egbedeyi Emmanuel	01.29.2014	01.28.2017
Linden King	05.12.2010	08.14.2015
Judy Labelle	06.17.2009	06.16.2014
Lynn McNeil	05.27.2009	05.26.2017
Rohit Mehta	04.18.2011	04.17.2017
Janice Moro	02.12.2014	02.11.2017
Sean O'Meara**	04.16.2014	04.15.2017
Tanya Rumble	05.27.2009	05.26.2015
Jaz Singh	04.02.2014	04.01.2017

^{*} Resigned October 2014 ** Resigned July 2014

SIMCOE-YORK	Term began	Term expires
Savi Singh, Chair	05.12.2010	05.11.2015
Angela Angelique Schinas	08.12.2008	11.19.2017
Feria Bacchus	09.08.2009	12.09.2017
Wendy Dunlop	08.29.2012	08.28.2015
Kim Gavine	01.29.2014	01.28.2017
Lisa Gibbs	10.03.2012	10.02.2015
Janice Kwan	08.07.2013	08.06.2016
Lynn Nixon	04.18.2011	04.17.2017
Michael Pinnock	08.15.2012	08.14.2015
Jamiena Shah	02.09.2011	03.25.2017
Frank Steeve	10.20.2010	11.13.2016

DURHAM, HALIBURTON, KAWARTHA, PINE RIDGE	Term began	Term expires
Jack Brezina, Chair	03.10.2010	03.26.2016
Mark Darroch	02.09.2011	03.25.2017
Heather Kirby	07.17.2013	07.16.2016
Ramesh Makhija	05.27.2009	05.26.2017
Brian Markle	08.10.2006	10.16.2015
Leslie Orpana	08.29.2012	08.28.2015
Kathryn Rogers	08.01.2012	07.31.2015
James Simmons	04.07.2010	04.06.2015
Penny Smith	08.12.2009	12.09.2017
James Tompkins	06.13.2012	06.12.2015
Shirley Van Steen	04.16.2014	04.15.2017
TORONTO	Term began	Term expires
Norman King, Chair	11.29.2010	01.22.2016
		01,22,2010
Catherine Allman*	05.27.2009	05.26.2015
Brent Chamberlain	02.12.2014	02.11.2017
Helen Ching-Kircher	09.03.2008	09.28.2016
Wendy Dey**	10.23.2013	10.22.2016
Mona ElSayeh	09.08.2014	09.07.2017
Cynthia Good	10.20.2010	10.19.2016
Jeffrey Goreski	11.06.2013	11.05.2016
Sharilyn Hale	04.02.2014	04.01.2017
Jascha Jabes	08.12.2008	08.11.2016
Maureen Lynch	06.26.2013	06.25.2016
Derek Nighbor***	04.07.2010	04.06.2015
Isaac Quan	09.08.2014	09.07.2017
Ryan Rodrigues	12.05.2012	12.04.2016
Daphne Simon	01.06.2014	01.05.2017
Fattah Stanley	05.17.2011	05.16.2017
Shameem Sultana	04.02.2014	04.01.2017
Paul Yeung****	09.29.2010	09.28.2015

^{*} Resigned March 2015

^{**} Resigned November 2014

^{***} Resigned March 2015

^{****} Resigned February 2015

ONTARIO TRILLIUM FOUNDATION STAFF

Employed in 2014-2015

Name Title

Charles Achampong Executive Lead, Social Investment Partnerships

Nicole Adan Program Manager Medin Admasu Program Manager Noah Aiken-Klar Regional Director

Bernadette Ang Grants Systems Administrator

Stephanie Attwood Program Manager

Mathani Balan Accounting Coordinator
Mary Banks Program Administrator
Andrea Cohen Barrack Chief Executive Officer
Janice Baun Program Administrator
Tracey Beauregard Program Manager
Suzanne Bédard Program Manager

Anne-Marie Bénéteau Program Manager
Natalie Bortkiewicz Program Manager
Patrick Brault Program Manager
Maureen Brophy Program Manager
Carrie Butcher Program Manager
Sonja Carcasole Program Administrator
Claire Carrier Public Relations Associate

Mariana Catz Chief Information & Privacy Officer

Thomas Chanzy Vice-President, Public Affairs

Christina Charpentier Program Manager

Alvin Chau Lead Infrastructure and Helpdesk Peter Chu Director of Information Technology

Clarisse Chung-Moi Program Administrator

Kerrin Churchill Regional Director
Kathleen Cleland Moyer Program Manager
Trudi Collins Program Manager
Brian Conway Program Manager
Colleen Coyne Program Manager
Sonia Dayal Regional Director
Wendy Dempsey Program Manager

Viola Dessanti Senior Analyst, Research and Evaluation
W. Blair Dimock Vice President, Strategy and Partnerships

Hélène Duquette Program Manager

Geneviève Edmonds Communications and Translation Services Officer

Manfred Fast Program Manager
Maggie Fischbuch Program Manager
Faustina Fordjor Program Administrator

Arti Freeman Strategy Lead, Promising Young People

Jean Paul Gagnon Program Manager
Gabrielle Gallant Communications Officer
Lorraine Gandolfo Director, Human Resources

STAFF

Name Title

Xuan Gao Senior Programmer Analyst Marisa Gelfusa Volunteer Relations Officer

Samantha Gemmell Program Manager
Lina Giovenco Program Administrator
Doug Gore Strategy Lead, Active People
Elena Gouchtchina Program Administrator

Justine Greenland Duke Knowledge Management Officer

Ibrahima Gueye Program Administrator

Sarah Harrington Executive Assistant, CEO Office Ben Hendriks Quality Assurance Specialist

Kevin Humphrey Program Manager Loida Ignacio Program Administrator

Rozina Issani Receptionist

Sayyida Jaffer Program Manager
Karen Kahelin Program Manager
Kiyomi Kaiura Financial Assistant
Cheryl Kanwar Program Administrator
Lori Kay Public Relations Associate

Natasha Krneta Executive Assistant, Community Investments

Francine Legault Program Manager

Kalok Leung Payroll/Accounting Specialist

Inga Lubbock Program Manager
Donna Maitland Program Manager
Alexis Mantell Communications Lead
Angelita Marquez Program Manager
Charlotte Martin Program Administrator

Sinem Matay Manager, Information Technology Applications

Melanie Maxwell Director, Administrative Services

Valérie McMenemy Web Content & Publication Associate

Stacey McDonald Senior Analyst, Research and Evaluation

Natalie Mendes Stakeholder Relations Administrator

Gilmar Militar Program Manager Benny Min Program Manager

Manjula Mistry Human Resources Advisor

Sherry Moore-Blake HR Coordinator of Administration

Faizel Mootheril ESD Systems Administrator

Colette Naubert Regional Director
Clare Nolan Program Manager

Jasmine Noureddin Program Evaluator, Youth Opportunities Fund

Omar Y Omar Program Manager Stacey O'Neill Program Administrator

Ikem Opara Strategy Lead, Connected People

Anne Pashley Vice-President, Finance and Administration Jean-Gilles Pelletier Vice-President, Community Investments

STAFF

Name Title

Lenka Petric Program Manager

Marius Picos Senior Analyst, Data & Reporting

Jacqueline Powell Program Manager

Beth Puddicombe Executive Lead, Special Projects

John Pugsley Program Manager Joanne Richmond Program Manager

Tracey Robertson Strategy Lead, Properous People

Carmen Robillard Program Manager

Michael Russell Business Systems Analyst

Jean François Sabourin Program Manager

Adeola Saigo Director, Quality Assurance
Maja Saletto Jankovic Director, Provincial Programs

Dennis Scott Helpdesk Analyst

Sanjay Shahani Strategy Lead, Inspired People

Heather Shaw Senior Analyst, Research & Evaluation

Diane Sigouin-Daniel Program Manager

Thea Silver Strategy Lead, Green People

Sheila Simpson Program Manager

Stella Sosu Receptionist

Mary Jo Sullivan Program Manager

Tabish Surani Program Manager - Youth Opportunities Fund

Kelly Taiabjee Director of Finance

Eric Terreau Grants Systems Administrator

James Tutty Program Administrator

Orville Wallace Program Manager - Youth Opportunities Fund

John Watibini Wamalwa File/Facilities Clerk
Jacinth Whittingham Lead, Training
Colin Wilson Program Manager

Dan Wilson Director, Policy, Planning & Performance

Alexandra Wojtow Program Manager

Shewhat Zeru Program Support - Youth Opportunities Fund

Lisa Zucchiatti Program Manager

Report on Financial Performance Ontario Trillium Foundation, March 31, 2015

- In 2014-2015, the Ontario Trillium Foundation received \$115.0 million from the Ministry of Tourism, Culture and Sport and \$5.0 million from the Ministry of Children and Youth Services. (\$119.9 million is recorded in the Statement of Operations; the remaining \$100,000 is recorded in deferred contributions, for spending in the following year.) Other revenue sources include investment income (\$2.3 million) and funds made available as a result of rescinded grants (\$2.6 million).
- Of this funding, \$103.8 million was pledged for the Foundation's core grants programs (Community and Province-Wide) and \$4.5 million for Youth Opportunities Fund grants. Grant-making expenses, services to the community, support services, and amortization together amounted to \$16.4 million.
- At March 31, 2015 the Foundation held approximately \$134.3 million in investments, in fixed income securities (short-term treasury bills and government bonds). Most of these funds (\$125.3 million) are committed to multi-year grant pledges. The Foundation's investments are managed by the Ontario Financing Authority.
- □ Funds may be recovered, or future payments rescinded, in cases where circumstances (e.g. planned activities, budgets) change or where grant conditions or performance objectives are not met.
- Accumulated net assets at year-end totaled almost \$2.6 million, of which approximately \$1.5 million was invested in capital assets and \$1.0 million represented unrestricted assets.
- Use Volunteers make a significant contribution to the operations of the Foundation. Given the difficulty of estimating monetary value, these contributions are not reflected in the financial statements.



KPMG LLP Yonge Corporate Centre 4100 Yonge Street Suite 200 Toronto ON M2P 2H3 Canada Telephone (416) 228-7000 Fax (416) 228-7123 Internet www.kpmg.ca

INDEPENDENT AUDITORS' REPORT

To the Board of Directors of Ontario Trillium Foundation

We have audited the accompanying financial statements of Ontario Trillium Foundation, which comprise the statement of financial position as at March 31, 2015, the statements of operations, changes in net assets and cash flows for the year then ended, and notes, comprising a summary of significant accounting policies and other explanatory information.

Management's Responsibility for the Financial Statements

Management is responsible for the preparation and fair presentation of these financial statements in accordance with Canadian public sector accounting standards, and for such internal control as management determines is necessary to enable the preparation of financial statements that are free from material misstatement, whether due to fraud or error.

Auditors' Responsibility

Our responsibility is to express an opinion on these financial statements based on our audit. We conducted our audit in accordance with Canadian generally accepted auditing standards. Those standards require that we comply with ethical requirements and plan and perform the audit to obtain reasonable assurance about whether the financial statements are free from material misstatement.

An audit involves performing procedures to obtain audit evidence about the amounts and disclosures in the financial statements. The procedures selected depend on our judgment, including the assessment of the risks of material misstatement of the financial statements, whether due to fraud or error. In making those risk assessments, we consider internal control relevant to the entity's preparation and fair presentation of the financial statements in order to design audit procedures that are appropriate in the circumstances, but not for the purpose of expressing an opinion on the effectiveness of the entity's internal control. An audit also includes evaluating the appropriateness of accounting policies used and the reasonableness of accounting estimates made by management, as well as evaluating the overall presentation of the financial statements.

We believe that the audit evidence we have obtained is sufficient and appropriate to provide a basis for our audit opinion.

Opinion

In our opinion, the financial statements present fairly, in all material respects, the financial position of Ontario Trillium Foundation as at March 31, 2015, and its results of operations and its cash flows for the year then ended in accordance with Canadian public sector accounting standards.

Chartered Professional Accountants, Licensed Public Accountants

June 11, 2015 Toronto, Canada

KPMG LLP

Statement of Financial Position

March 31, 2015, with comparative information for 2014

	2015	2014
Assets		
Cash	\$ 1,038,447	\$ 1,487,604
Accounts receivable and other	528,888	582,955
Investments (note 2)	134,306,937	138,027,086
Capital assets (note 3)	1,537,067	1,588,123
	\$ 137,411,339	\$ 141,685,768
Liabilities and Net Assets Liabilities: Accounts payable and accrued liabilities Deferred contributions (note 4(a))	\$ 2,094,498 7,408,799	\$ 2,469,199 7,267,527
Grants payable (note 4(b))	125,336,000	129,377,000
	134,839,297	139,113,726
Net assets:		
Invested in capital assets	1,537,067	1,588,123
Unrestricted	1,034,975	983,919
	2,572,042	2,572,042
Commitments (note 8)		

See accompanying notes to financial statements.

On behalf of the Board:

Dev Sainani, Chair

Frank Passaro, Treasurer

Statement of Operations

Year ended March 31, 2015, with comparative information for 2014

	2015	2014
Revenue:		
Ontario government funding (note 4(a))	\$ 119,858,728	\$ 120,566,057
Grants rescinded or recovered (note 4(a))	2,572,084	3,739,231
Investment income (note 4(a))	2,318,955	2,346,516
Social investment partnership income (note 5)	<u> </u>	500,000
	124,749,767	127,151,804
Expenses:		
Program activities:		
Grants pledged (note 4(b))	108,317,000	110,974,300
Grantmaking expenses (note 4(a))	13,476,685	13,101,241
Services to the community (note 7)	483,684	739,240
	122,277,369	124,814,781
Support services (note 4(a))	1,965,324	1,828,480
Amortization of capital assets	507,074	508,543
·	124,749,767	127,151,804
Excess of revenue over expenses	\$ -	\$ -

See accompanying notes to financial statements.

Statement of Changes in Net Assets

Year ended March 31, 2015, with comparative information for 2014

			2015	2014
	Invested in capital assets	Unrestricted	Total	Total
Net assets, beginning of year	\$ 1,588,123	\$ 983,919	\$ 2,572,042	\$ 2,572,042
Excess (deficiency) of revenue over expenses	(507,074)	507,074	_	_
Purchase of capital assets	456,018	(456,018)	-	-
Net assets, end of year	\$ 1,537,067	\$ 1,034,975	\$ 2,572,042	\$ 2,572,042

See accompanying notes to financial statements.

Statement of Cash Flows

Year ended March 31, 2015, with comparative information for 2014

	2015	2014
Cash provided by (used in):		
Operating activities:		
Amortization of capital assets which does not		
involve cash	\$ 507,074	\$ 508,543
Change in non-cash operating items	(4,220,362)	(1,477,889)
	(3,713,288)	(969,346)
Capital activities:		
Net purchase of capital assets	(456,018)	(220,414)
Investing activities:		
Purchase of investments	(793,099,405)	(1,015,416,766)
Disposal of investments	796,819,554	1,017,039,102
	3,720,149	1,622,336
Increase (decrease) in cash	(449,157)	432,576
Cash, beginning of year	1,487,604	1,055,028
Cash, end of year	\$ 1,038,447	\$ 1,487,604

See accompanying notes to financial statements.

Notes to Financial Statements

Year ended March 31, 2015

Ontario Trillium Foundation (the "Foundation" or "OTF"), an agency of the Ministry of Tourism, Culture and Sport ("MTCS"), is financially supported by the Ontario government. OTF began operations as an arm's-length agency of the Ontario government on August 23, 1982 and was incorporated without share capital under the laws of Ontario under letters patent dated November 17, 1982. OTF's purpose is to build healthy and vibrant communities throughout Ontario, by strengthening the capacity of the voluntary sector through investments in community-based initiatives.

Government funding is subject to Memoranda of Understanding that define how the funds must be invested and distributed.

1. Significant accounting policies:

The financial statements have been prepared by management in accordance with Canadian public sector accounting standards, including the 4200 standards for government not-for-profit organizations.

(a) Revenue recognition:

OTF follows the deferral method of accounting for contributions, which include government funding. Unrestricted contributions are recognized as revenue when received or receivable if the amount to be received can be reasonably estimated and collection is reasonably assured. Externally restricted contributions are deferred and recognized as revenue in the year in which the related expenses are incurred.

Investment income is recorded on the accrual basis.

(b) Financial instruments:

Financial instruments are recorded at fair value on initial recognition. All other financial instruments are subsequently recorded at cost or amortized cost unless management has elected to carry the instruments at fair value. The Foundation has not elected to carry any such financial instruments at fair value.

Financial instruments are adjusted by transaction costs incurred on acquisition and financing costs, which are amortized using the effective interest rate method.

Notes to Financial Statements (continued)

Year ended March 31, 2015

1. Significant accounting policies (continued):

All financial assets are assessed for impairment on an annual basis. When a decline is determined to be other than temporary, the amount of the loss is reported in the statement of operations.

As financial instruments are recorded at cost or amortized costs, a statement of remeasurement gains and losses has not been included.

(c) Grants:

Grants are recorded as expenses in the year that the Foundation approves the grant.

(d) Allocation of support services expenses:

The Foundation classifies expenses on the statement of operations by function. The Foundation allocates certain costs by identifying the appropriate basis of allocating and applying that basis consistently each year. The Foundation allocates its support services expenses proportionately on a per capita basis.

(e) Capital assets:

Capital assets are recorded at cost less accumulated amortization. Amortization is provided on a straight-line basis over the following periods:

Furniture and fixtures 5 years
Computer hardware 3 years
Computer software 3 years
Leasehold improvements Term of lease

(f) Use of estimates:

The preparation of financial statements requires management to make estimates and assumptions that affect the reported amounts of assets and liabilities and disclosure of contingent assets and liabilities at the date of the financial statements and the reported amounts of revenue and expenses during the year. Actual results could differ from those estimates.

Notes to Financial Statements (continued)

Year ended March 31, 2015

2. Investments:

	2015	2014
Short-term investments Bonds Laddered bond portfolio	\$ 46,041,528 15,447,707 72,817,702	\$ 65,171,406 - 72,855,680
	\$ 134,306,937	\$ 138,027,086

All investments, excluding the laddered bond portfolio, are in fixed income securities and mature within the next fourteen months (2014 - eleven months). These investments bear interest from 0.85% to 1.08% (2014 - 0.87% to 1.12%).

In OTF's laddered bond portfolio, all bond investments are in fixed income securities and have maturity dates between six months and three years. These investments bear interest from 1.90% to 4.45% (2014 - 3.15% to 4.50%).

The Ontario Financing Authority acts as OTF's investment manager under an investment management agreement that adheres to OTF's policies and procedures governing risk and also includes additional risk concern measures.

3. Capital assets:

				2015	2014
		Ad	ccumulated	Net book	Net book
	Cost	а	mortization	value	value
Furniture and fixtures	\$ 1,044,409	\$	786,752	\$ 257,657	\$ 185,707
Computer hardware Computer software	1,125,502 1,249,445		885,684 1,090,851	239,818 158,594	236,085 143,949
Leasehold improvements	1,414,938		533,940	880,998	1,022,382
	\$ 4,834,294	\$	3,297,227	\$ 1,537,067	\$ 1,588,123

Notes to Financial Statements (continued)

Year ended March 31, 2015

4. Deferred contributions and grants payable:

(a) Deferred contributions represent funding received from Ministries that has not yet been pledged as grants or spent on operations. These funds are restricted until grants are approved by the Board of Directors and pledged to third parties or until operating expenditures made. OTF has controls in place to ensure that the restrictions on grant pledges are met prior to utilization of these funds.

							2015		2014
			Community		Youth				
		General	Capital	(Opportunities				- (i)
		operations	Fund		Fund		Total		Total ⁽ⁱ⁾
Deferred contributions,									
beginning of year	\$	5,825,148	\$ 1,410,270	\$	32,109	\$	7,267,527	\$	7,833,584
Funding received: MTCS:									
Annual core allocation Ministry of Children		115,000,000	-		_		115,000,000		115,000,000
and Youth Services		_	_		5,000,000		5,000,000		5,000,000
	•	115,000,000	-		5,000,000		120,000,000		120,000,000
Investment income									
recorded as revenue		2.263.278	_		55.677		2.318.955		2.346.516
Grants pledged	(103,800,000)	_		(4,517,000)	(108,317,000)	(1	10,524,300)
Grantmaking expenses		(12,566,978)	(413,633)		(496,074)	,	(13,476,685)		(13,051,241)
Support services and		(,,-	(-,,		(,- ,		(-, -,,		, ,,,,
amortization		(2,468,508)	_		(3,890)		(2,472,398)		(2,337,023)
Services to the community		(483,684)	_		_		(483,684)		(739,240)
Grants rescinded		(, ,					(, ,		(, -,
or recovered		1,722,958	828,126		21,000		2,572,084		3,739,231
Amounts recognized as Ontario government									
funding	('	115,332,934)	414,493		(4,940,287)	(119,858,728)	(1	20,566,057)
	,	, , ,	•				, , ,	,	
Change during the year		(332,934)	414,493		59,713		141,272		(566,057)
Deferred contributions, end of year	\$	5,492,214	\$ 1,824,763	\$	91,822	\$	7,408,799	\$	7,267,527

⁽i)In addition to the funding received from the Ministry of Children and Youth Services for Youth Opportunities Fund, OTF also recognized \$500,000 of social investment partnership income during 2014. Of this amount, \$450,000 is included in grants pledged and \$50,000 is included in grantmaking expenses as shown on the statement of operations.

Notes to Financial Statements (continued)

Year ended March 31, 2015

4. Deferred contributions and grants payable (continued):

Community Capital Fund:

On August 27, 2010, the Foundation signed an agreement with MTCS to administer the Community Capital Fund to provide grants for specific infrastructure projects that support Ontario government priorities and help to revitalize community-based infrastructure by directing funding towards capital assets.

Youth Opportunities Fund:

On November 7, 2013, the Foundation signed an agreement with the Ministry of Children and Youth Services ("MCYS") to administer the Youth Opportunities Fund ("YOF") to provide grants for community-based and positive youth development projects that improve conditions for youth who face multiple barriers to positive outcomes in the Greater Toronto Area.

The total funding to be received from the MCYS is \$5,000,000 per year. During 2015, \$4,940,287 of this funding was spent, of which \$4,517,000 is included in grants pledged.

(b) Once OTF pledges grants for distribution, the grants are recorded as grants payable. Grants pledged and not yet distributed are payable, subject to the receipt of funds by OTF and to certain performance conditions placed on the recipients. The continuity of grants payable is as follows:

	2015	2014
Grants pledged	\$ 108,317,000	\$ 110,974,300
Grants rescinded	(1,823,600)	(2,981,400)
Grants paid	(110,534,400)	(108,422,400)
	(4,041,000)	(429,500)
Grants payable, beginning of year	129,377,000	129,806,500
Granto payable, beginning or year	120,077,000	120,000,000
Grants payable, end of year	\$ 125,336,000	\$ 129,377,000

Notes to Financial Statements (continued)

Year ended March 31, 2015

4. Deferred contributions and grants payable (continued):

Grants are payable to various organizations in the fiscal years ending March 31 as follows:

2016	\$ 78,589,900
2017	33,133,200
2018	10,988,200
2019	2,147,700
2020	477,000
	\$ 125,336,000

5. Social investment partnership income:

Social investment partnership income results from the shared resourcing of a program, project or initiative by two or more funders where a co-funder provides the funds to the Foundation for distribution. During 2014, OTF recognized \$500,000 from the Gooder Foundation to support the YOF.

On December 19, 2014, the Foundation signed an agreement with Glencore Canada Corporation ("Glencore") for a co-funding partnership to develop the Kidd Operations and Ontario Trillium Foundation Legacy Fund ("Legacy Fund"), to support the capacity of the not-for-profit sector in the Timmins Region after the closure of the Kidd Operations mine. Over the period from December 2014 to no later than December 2023, Glencore will contribute a total of \$500,000, to be matched in equal amounts by the Foundation. During 2015, \$20,000 was received from Glencore for this purpose.

The Foundation will administer the Legacy Fund, and granting from the Legacy Fund will commence after the official closure of the Kidd Operations mine, and no later than August 2023.

6. Allocation of expenses:

The Foundation allocates certain of its support services expenses based on the proportion of the total staff directly involved with grantmaking and services to the community. The following percentages were used to calculate the allocation: grantmaking, 67% (2014 - 68%) and services to the community, 2% (2014 - 3%).

Notes to Financial Statements (continued)

Year ended March 31, 2015

6. Allocation of expenses (continued):

Support services reported in the statement of operations of \$1,965,324 (2014 - \$1,828,480) are reported after allocation of \$4,178,377 (2014 - \$4,320,857) to grantmaking expenses and \$137,628 (2014 - \$165,974) to services to the community.

7. Services to the community:

Services to the community are charitable activities other than grants, such as convening, knowledge sharing and technical assistance to community organizations.

8. Commitments:

Future minimum annual rental payments for premises under operating leases are as follows:

2016	\$ 1,301,700
2017	1,291,300
2018	1,322,800
2019	1,282,000
2020	1,305,800
Thereafter	2,027,100
	\$ 8,530,700

In relation to these leases, OTF has agreed to indemnify the landlord against losses occurring on the lease premises which may arise out of a breach of the lease agreement.

9. Indemnification of officers and directors:

OTF has indemnified its past, present and future directors, officers, employees and volunteers against expenses (including legal expenses), judgments, and any amount actually or reasonably incurred by them in connection with any action, suit or proceeding in which the directors are used as a result of their service, if they acted honestly and in good faith with a view to the best interests of OTF. The nature of the indemnity prevents OTF from reasonably estimating the maximum exposure. OTF has purchased directors' and officers' liability insurance with respect to this indemnification.

Notes to Financial Statements (continued)

Year ended March 31, 2015

10. Financial risks:

(a) Liquidity risk:

Liquidity risk is the risk that the Foundation will be unable to fulfill its obligations on a timely basis or at a reasonable cost. The Foundation manages its liquidity risk by monitoring its operating requirements. The Foundation prepares budget and cash forecasts to ensure it has sufficient funds to fulfill its obligations.

Accounts payable and accrued liabilities are generally due within 60 days of receipt of an invoice.

There have been no significant changes to the liquidity risk exposure from 2014.

(b) Market risk:

Market risk is the risk that changes in market prices, such as foreign exchange rates or interest rates, will affect the Foundation's income or the value of its holdings of financial instruments. The objective of market risk management is to control market risk exposures within acceptable parameters while optimizing return on investment.

(c) Interest rate risk:

Interest rate risk is the risk that the fair value of future cash flows or a financial instrument will fluctuate because of changes in the market interest rates.

Financial assets and financial liabilities with variable interest rates expose the Foundation to cash flow interest rate risk. The Foundation is exposed to this risk through its investments.

As at March 31, 2015, had prevailing interest rates increased or decreased by 1%, assuming a parallel shift in the yield curve, with all other variables held constant, the estimated impact on the market value of bonds would approximate \$1,210,000.

The Foundation's investments are disclosed in note 2.

There has been no change to the interest rate risk exposure from 2014.